

Dynasty Decoded

A Data-Driven Journey Through the Celtics' 18th Championship

The 2024 NBA playoffs were full of surprises, yet the Boston Celtics emerged as the undisputed champions. Their remarkable achievement of 64 regular-season wins wasn't just a number; it was the foundation of a historic run that culminated in the franchise's record-breaking 18th championship. Through interaction visualizations and statistical analysis, we'll explore the key factors that transformed the Celtics into an unstoppable force during their championship seasons.

The numbers tell a compelling story: a stellar 16-3 playoff record capped by a decisive 106-88 victory over the Dallas Mavericks in Game 5 of the Finals. Their .842 postseason winning percentage stands as one of the most dominant performances since the NBA adopted the best-of-seven format in 2003. But what made this Celtics team so special?

In this data-driven exploration, we'll decode the statistical patterns, strategic decisions, and performance metrics that propelled the Celtics to basketball's ultimate prize. Through interactive visualizations, we'll analyze:

- The key performance indicators behind their 64-win regular season
- The statistical evolution of their playoff dominance
- The tactical adjustments that led to their historic playoff run
- The data-backed story of how they built a championship roster

By examining these elements, we'll uncover how the Celtics combined grit, depth, and unrelenting focus to set a new standard of excellence in the NBA.

Understanding the NBA Landscape

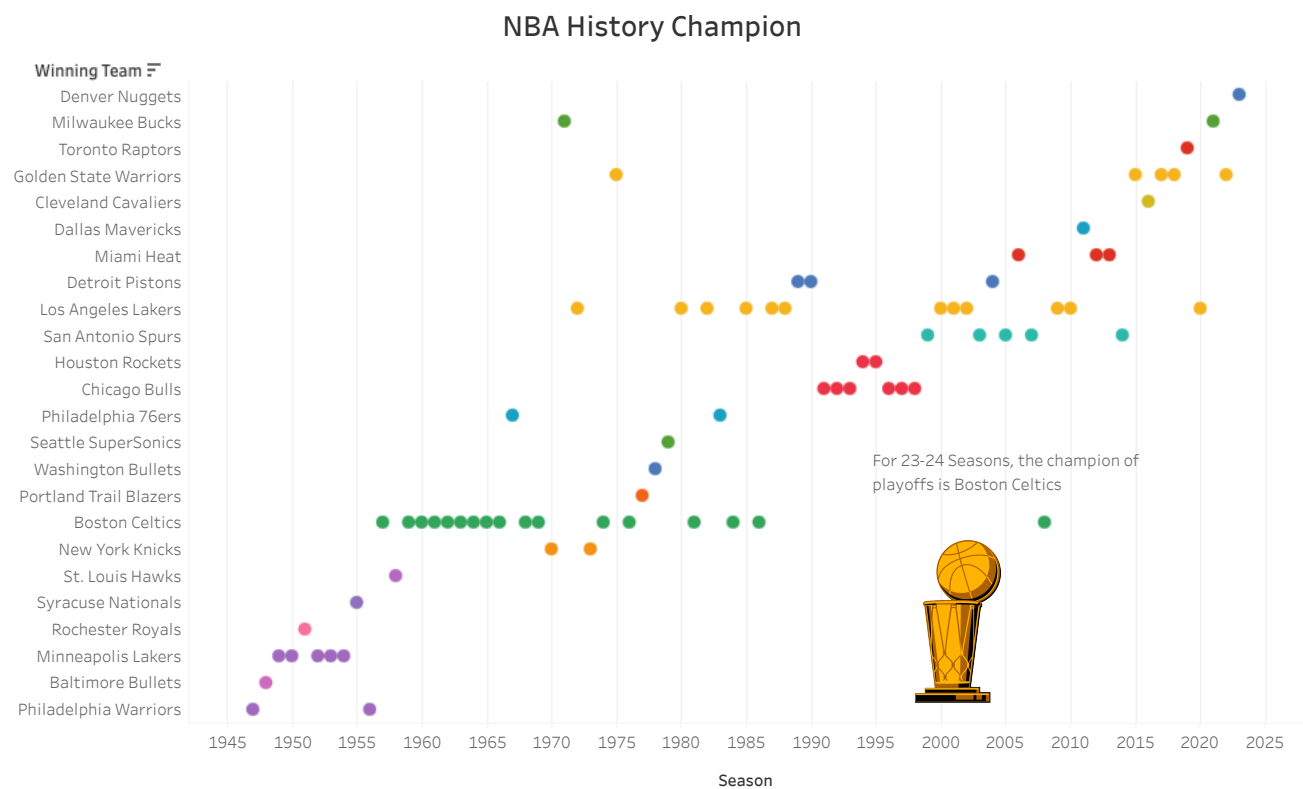
Basketball's biggest state, the National Basketball Association, more notably known by its acronym NBA, brings together the world's top basketball talent in North America's premier professional league. The NBA consists of 30 teams divided between two conferences - Eastern and Western - with each conference further split into three divisions. The Eastern Conference includes the Atlantic, Central, and Southeast Divisions, featuring teams like the Boston Celtics (BOS) and Miami Heat (MIA). The Western Conference comprises the Northwest, Pacific, and Southwest Divisions, home to legendary franchises like the Golden State Warriors (GSW) and Los Angeles Lakers (LAL). As shown in the map below, these teams span across the United States and Canada, creating a vast network of intense rivalries.



The journey through an NBA season follows a carefully crafted path that makes the Celtics' dominance even more impressive. It starts with the regular season, a grueling six-month marathon from October to April, where each team plays 82 games and the playoffs. The best teams earn their playoff berths, while others face a dramatic Play-In Tournament, a last-chance opportunity for teams on the bubble to join the postseason. Once the playoff field is set, teams must survive four rounds of best-of-seven series. Only two teams, one from each conference, ear the right to compete in the NBA Finals, where they battle for the championship trophy that the Celtics claimed so decisively in 2024.

Legacy of Champions: The Celtics' Historical Perspective

Before driving into their 2024 triumph, we must understand the rich legacy of the Boston Celtics. For over half a century, the Celtics have been synonymous with basketball excellence, amassing 17 NBA championships before the 2023-24 season and introducing the world to legendary figures like Bill Russel, Larry Bird, and John Havlicek.



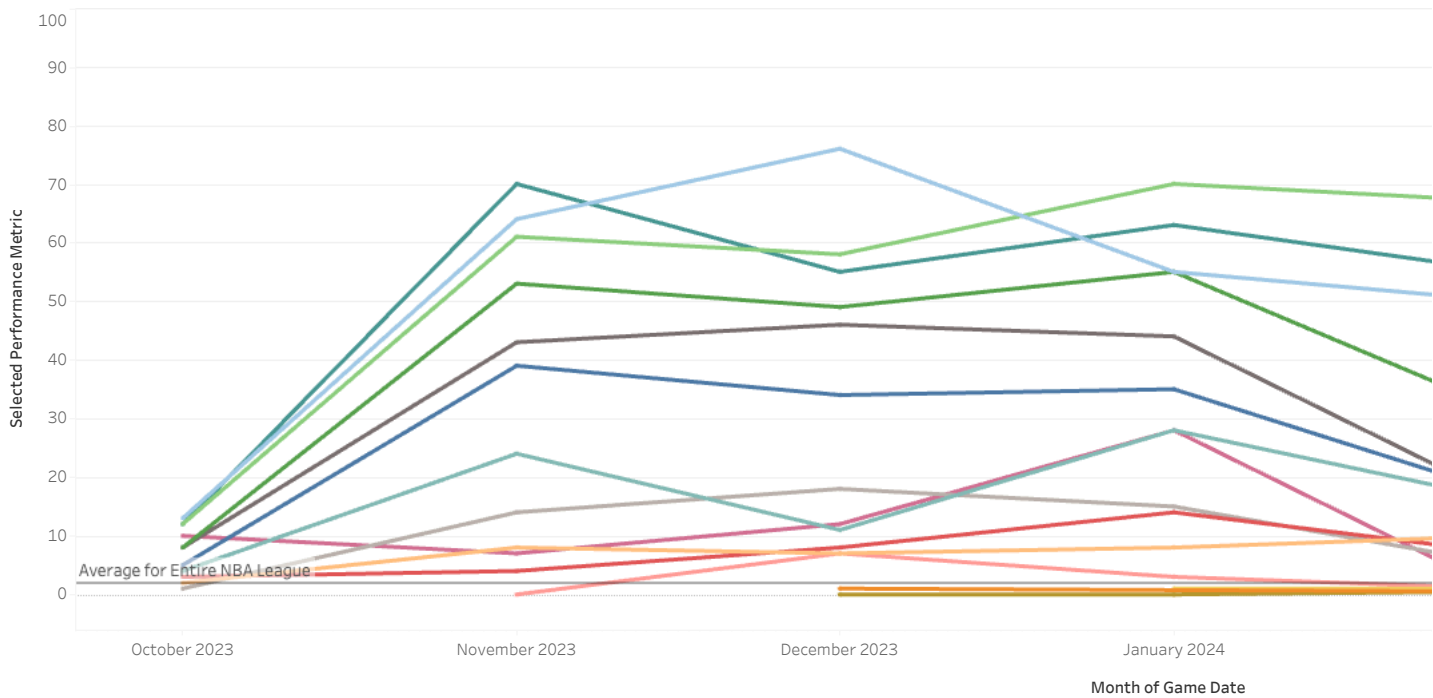
This timeline traces the history of NBA championships, where each colored dot represents a title victory by a different team. The Celtics' dominance is immediately apparent, particularly their unprecedented eight consecutive championships in the 1960s. The scattered pattern of dots tells a story of various dynasties, from Michael Jordan's two three-peats with the Chicago Bulls in the 1990s to the recent rise of the Golden State Warriors.

However, prior to their 2024 victory, the Celtics had claimed only one championship in the 21st century - their 2018 title. This 15-year drought added extra weight to their latest achievement. The Celtics' 18th championship in 2024 wasn't just another dot on this timeline - it represented both a continuation of their storied legacy and a renaissance in an era of unprecedented talent and competition. This return to glory demonstrated how the team's rich history and winning culture continued to inspire new generations of Celtics players to pursue championship ambitions.

Peak Performance: Player Health and Consistency

One of the critical factors in the Celtics championship run was their remarkable ability to maintain player health throughout the season. The interactive line graph below offers a detailed look at individual player performance metrics over the 2023-24 season, revealing a pattern of sustained excellence made possible by the team's exceptional health management.

Performance Trends by Player



By exploring different performance metrics, from points and rebounds to assists and steals, we can see the consistent output from key players across the season. Most Celtics players consistently performed above the league average, showcasing the team's exceptional depth and talent. What's particularly notable is how the Celtics avoided the injury disruptions that often plague NBA teams during their long and demanding season. The 2023-24 Celtics experienced minimal injury setbacks, with only one player missing significant time and no starters suffering serious injuries.

This exceptional health record wasn't just luck; it resulted from meticulous planning and execution. The Celtics's success in keeping their players on the court points to excellent in multiple areas:

- Scientific training methods that optimized performance while preventing injuries
- Professional medical staff providing top-tier player care
- Advanced physical fitness management systems
- Players' dedication to maintaining peak condition

The visualization allows readers to explore these performance trends, showing how consistent player availability translated into sustained excellence on the court. This remarkable durability becomes one of the cornerstones of the Celtics' championship campaign, enabling them to maintain their competitive edge throughout the grueling NBA season.

Shooting Excellence: A Court Vision Analysis

The Celtics' offensive prowess in their championship season becomes clear through our interactive shot chart visualization. This detailed map of the basketball court reveals not just where shots were taken but tells a deeper story about the team's versatile scoring approach.

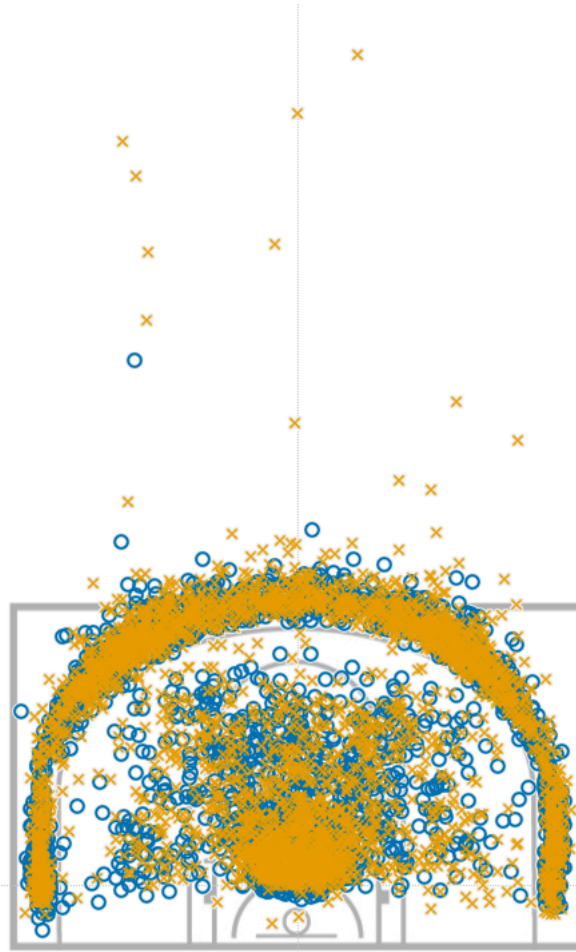
Celtics Shot Chart

Player Name

(All)

Position

(All)



By selecting different players or filtering by positions in the interactive display, a fascinating pattern of offensive diversity emerges. Viewers can explore how guards attack from the perimeter, forwards dominate the mid-range, and center control the paint, providing a comprehensive view of how different positions contribute to the team's scoring strategy. At the heart of this shooting excellence is Jayson Tatum, whose shot chart resembles a constellation spanning the entire court, a genuine scoring threat from any position. Complementing this versatility are specialists like Al Horford, who exemplifies efficient shot selection by focusing primarily on high-percentage shots at the rim and three-point attempts, where his veteran experience translates into impressive conversion rates.

This balanced shooting portfolio across the roster proved crucial in the Celtics' championship formula. The team's success wasn't just built on individual shooting talents but on how these different shooting styles complemented each other:

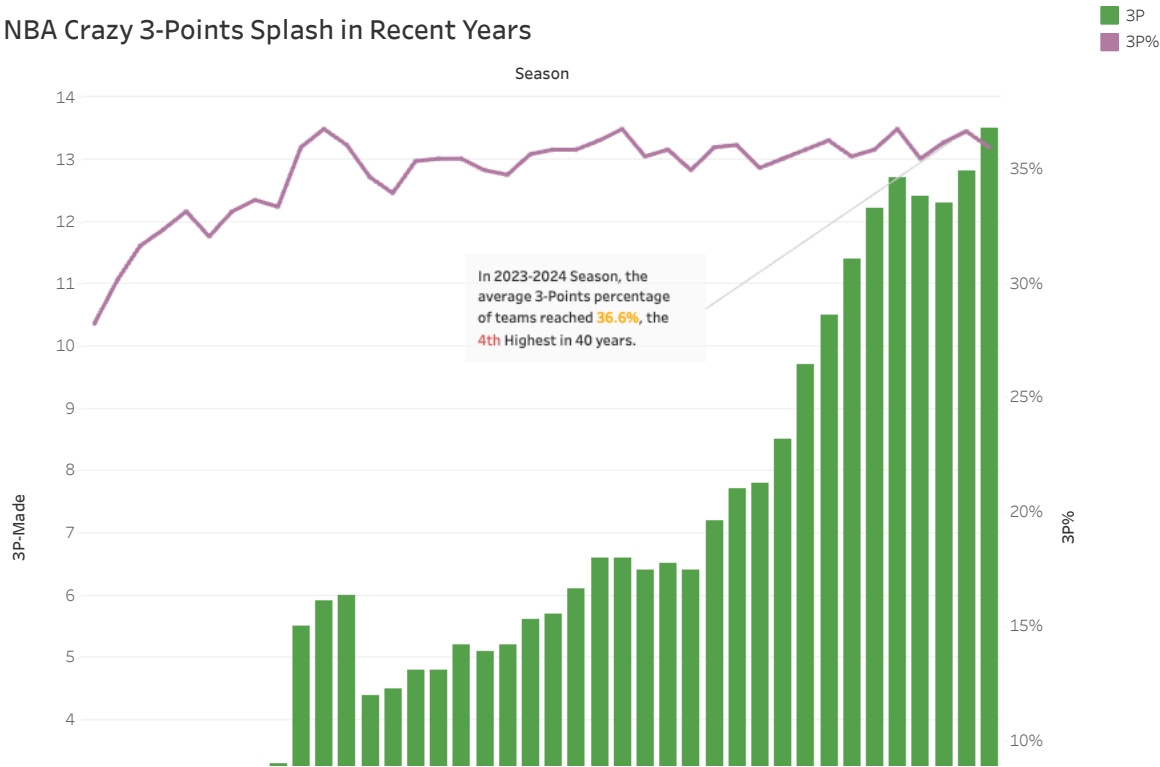
- Stars who could create shots from anywhere on the court
- Role players who maximized their scoring opportunities
- Veterans who understood their optimal shooting zones
- A roster construction that created spacing and opportunities for everyone

This visualization demonstrates how the Celtics' thoughtful roster construction created an offense that was both diverse and efficient, making them extraordinarily difficult to defend throughout their championship run.

The Three-Point Revolution: Reshaping the Game

In the modern NBA, three-point shooting has evolved from a strategic option to a game-changing necessity. Let's explore how this transformation has influenced the league and the Celtics' path to championship glory.

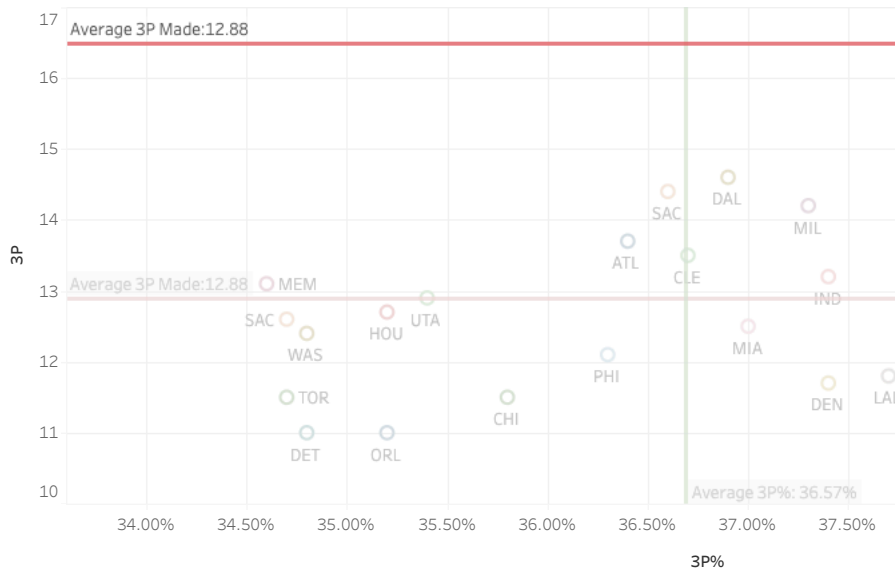
NBA Crazy 3-Points Splash in Recent Years



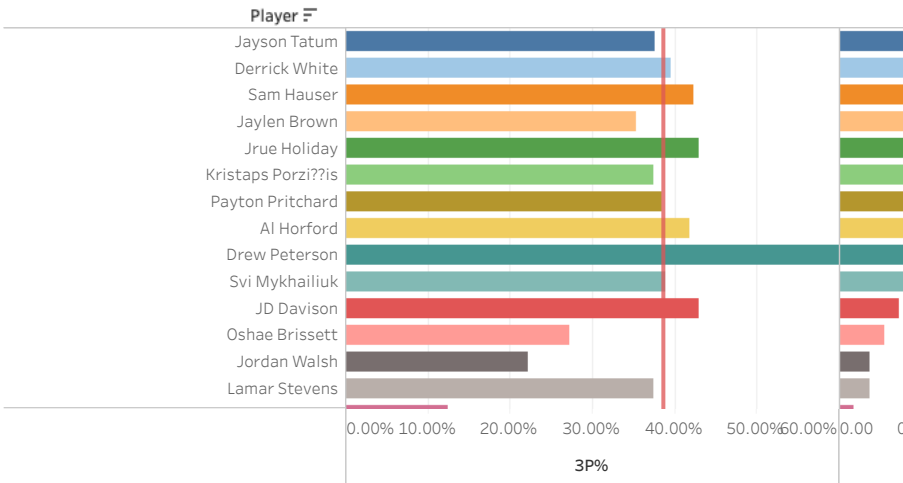
The numbers tell a remarkable story of basketball's evolution. In the 1985-86 season, NBA teams averaged just 0.9 three-pointers per game. Fast forward to the 2023-24 season, and that number has exploded to 12.8 per game—representing a staggering increase of over 1,000%. This dramatic shift reflects more than just statistical change; it represents a fundamental transformation in how basketball is played at the highest level.

The 2023-24 season marked another milestone in this evolution, with the league-wide three-point shooting percentage reaching 36.6%—the fourth-highest mark in four decades. This efficiency isn't just impressive; it's game-changing. Teams that excel from beyond the arc gain a significant competitive advantage, creating spacing that stretches defenses and opens up opportunities across the court.

2023-2024 NBA 3P% and 3P Made By Team (Per Game)



2023-2024 NBA 3P% and 3P Made By Players (Per Game)

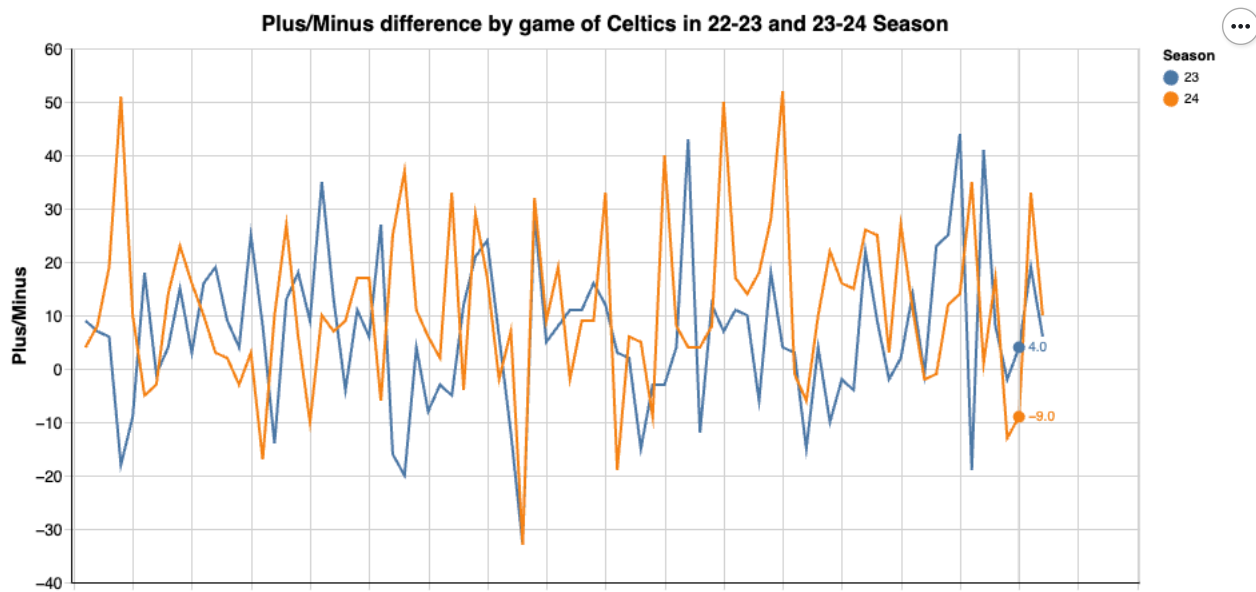


The bottom chart breaks down the individual contributions that powered this three-point dominance. The Celtics featured eight players who exceeded the league average in three-pointers made per game, many of whom matched or surpassed the league's shooting percentage. Stars like Jayson Tatum and Derrick White led this long-range assault, but the team's success stemmed from their remarkable depth—every rotation player posed a legitimate threat from beyond the arc.

This collective prowess from downtown became a cornerstone of their championship run. By stretching defenses with multiple three-point threats, the Celtics created a spacing nightmare for opponents, generating high-percentage opportunities both inside and out. Their commitment to modern basketball principles, exemplified by their elite three-point shooting, wasn't just a tactical choice—it was a championship-winning strategy.

From Good to Great: A Season of Dominance

Let's analyze how the Celtics transformed from a strong team into an extraordinary one through the lens of their game-by-game performance data.



The visualization above reveals a striking evolution in the Celtics' performance from the 2022-23 to the 2023-24 season. By examining the scoring differential—the margin between points scored and points allowed—we can see a clear pattern of increased consistency and dominance. In the 2023-24 season, the Celtics achieved three victories with margins exceeding 50 points, a significant improvement from their previous season's peak margin of 43 points.

But what truly sets this season apart isn't just the highlight-reel blowouts. The data shows remarkable consistency in close games as well, with the Celtics regularly prevailing in contests decided by fewer than 10 points. This ability to win both convincingly and in tight situations reflects a team that has mastered multiple ways of securing victory.

The numbers paint a picture of historic excellence: the Celtics joined an elite group of only four teams in the past 28 years to rank among the top three in both offensive and defensive efficiency during the regular season. By [leading the league in offensive efficiency](#), while maintaining the [second-best defensive rating](#), they achieved a statistical balance that few teams in NBA history have matched.

A Championship Blueprint: Beyond the Numbers

As we conclude our data-driven exploration of the 2023-24 Boston Celtics' championship season, we've uncovered multiple factors that contributed to their historic success. Through interactive visualizations and statistical analysis, we've seen how the Celtics excelled across various dimensions of the game:

- A storied franchise history that set the stage for their 18th championship
- Remarkable player health and consistency throughout the season
- Versatile and efficient shooting across multiple positions
- League-leading three-point proficiency backed by exceptional depth
- Unprecedented game-to-game dominance on both ends of the floor

But perhaps what makes this championship run most remarkable is how these elements came together to create something greater than the sum of their parts. The 2023-24 Celtics didn't just win games—they redefined excellence in the modern NBA. Their combination of historic offensive efficiency, stalwart defense, and consistent execution set new standards for what a championship team could achieve.

The data tells us how they won, but it also reveals something more: a blueprint for sustainable success in today's NBA. By balancing individual brilliance with team-wide consistency, embracing modern offensive strategies while maintaining defensive excellence, and building depth without sacrificing star power, these Celtics demonstrated that dominance and sustainability aren't mutually exclusive.

As they add their 18th banner to the rafters of TD Garden, the 2023-24 Celtics have written their own chapter in the NBA's history books—one that will be studied and admired for years to come.

Explore Our Project

[View Live Preview](#)



[View on GitHub](#)



Check out our live preview to explore the interactive visualizations, or visit our GitHub repository for the complete project details and source code.