



Sales Report

Selecione a data

01/09/2013

01/12/2014



118,73M

Total de Vendas

1,13M

Unidades Vendidas

9,21M

Sum of Discounts

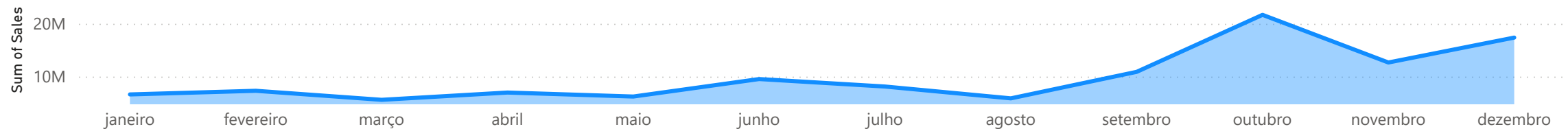
9,21M

Sum of Discounts

101,83M

Sum of COGS

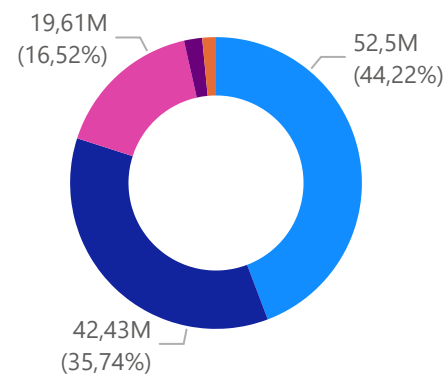
Sum of Sales by Mês



Sales x Segmento - pie

Bar Chart

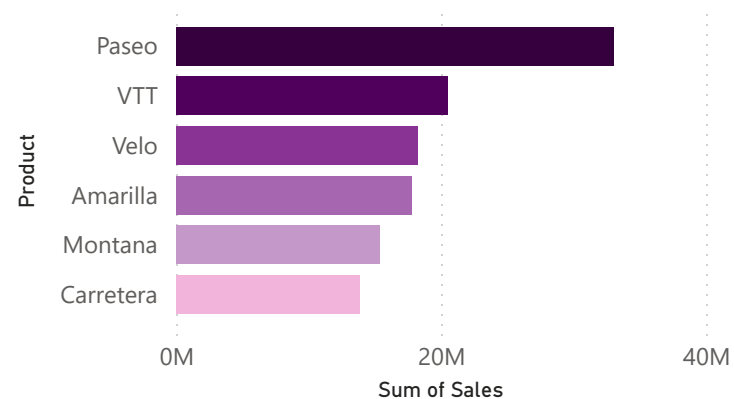
Pie Chart



Segment

- Government
- Small Business
- Enterprise
- Midmarket
- Channel Part...


Sales x Produto



Sales x Country

Tremap...

Map Chart





Lucro Detalhado

2013

2014

Ano

2013

Country

2013

Sum of Profit
16.893.702,26

2013

3.878.464,51

2014

13.015.237,75

Canada
803.671,78

France
811.332,17

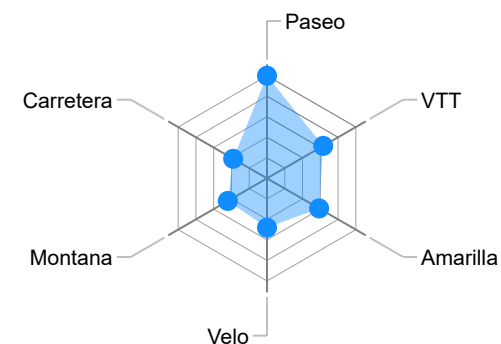
Germany
1.118.219,47

Mexico
592.670,26

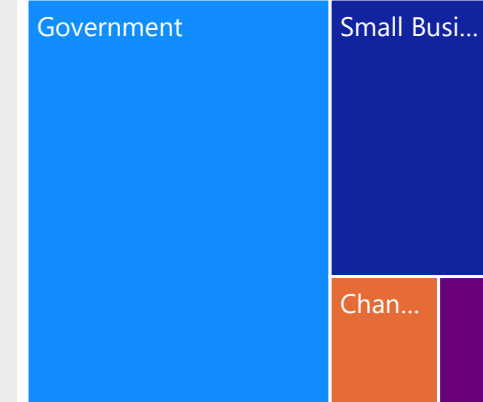
United States of Ameri...
552.570,83

Sum of Profit by Product

Axis ● Sum of Profit

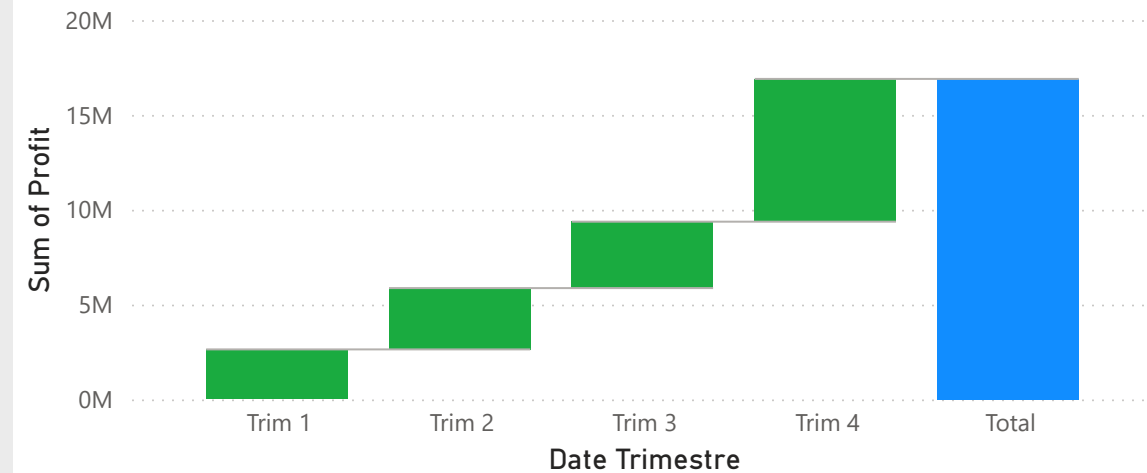


Sum of Profit by Segment



Sum of Profit by Trimestre

● Increase ● Decrease ● Total



Distribuição de Lucro por País

Canada

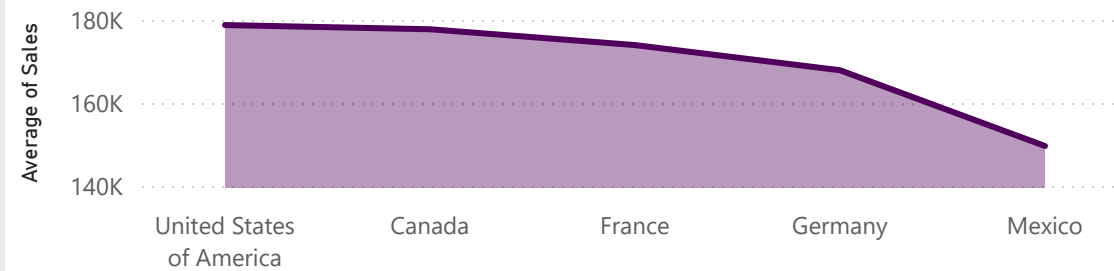
Germany

United States of America

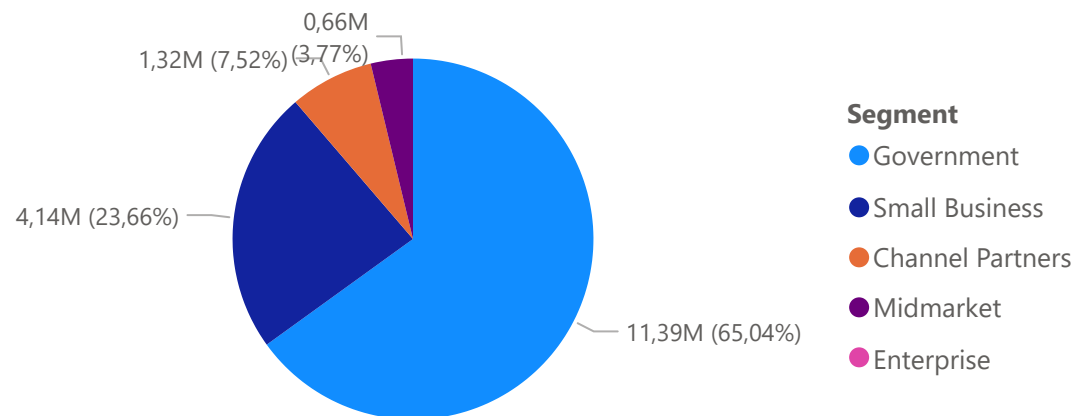
France

Mexico

Average of Sales by Country



Sum of Profit by Segment



Sum of Sales and Sum of Units Sold by Country



Sum of Profit by Country

