



## NEET - ADMIT CARD

Roll Number: **200307103**  
Application Number: 30bf3f53-ccaa-4600-994f-c5f2dc203a39  
Candidate's Name: **NAVEEN NAYAK**  
Gender: male  
Date of Birth (DD/MM/YYYY): 10/07/2003  
Category: GENERAL  
Person with Disability (PwD): No

Affix recent Passport size Photograph  
(Do not staple)



Candidate's Signature  
(To be signed in presence of invigilator)



### TEST DETAILS


Question Paper Medium: English/Hindi  
Date of Examination: **Thursday 5 June, 2025**  
Timing of Test: 09:00 AM  
Test Centre No: CN3  
Venue of Test: Canara Engineering College

Exam: **NEET**  
Reporting/Entry Time at Centre: **08:00 AM**  
Gate Closing Time of Centre: **08:30 AM**

SCAN QR CODE FOR DETAILS



Signature of Invigilator



### SELF DECLARATION (UNDERTAKING)

I, **Naveen Nayak**, resident of \_\_\_\_\_, do hereby, declare the following:

1. I have read the Instructions, Guidelines and relevant orders pertaining to this examination.
2. I have, in the last 14 days (please tick, wherever it is applicable to you, otherwise leave blank):

the following flu-like symptoms:

Fever: ☐ Sore throat/runny nose: ☐ Body ache: ☐ Cough: ☐ Breathlessness: ☐ Other (please specify): \_\_\_\_\_

been in close contact with a confirmed case of COVID-19. ('Close contact' means being at less than one meter for more

than 15 minutes.): ☐

not been in close contact with a person suffering from COVID-19 and am NOT under mandatory quarantine: ☐

travelled the following cities/country in the last 14 days prior to arriving at the Centre:

1st City: \_\_\_\_\_ 2nd City: \_\_\_\_\_ 3rd City: \_\_\_\_\_ 4th City: \_\_\_\_\_

3. The health and wellbeing of our community is our first priority; therefore, the centre reserves the right to deny entry to its premises.
4. I have read the detailed "IMPORTANT INSTRUCTIONS for CANDIDATES" as given on Page 2 and I undertake to abide by the same.

Candidate's Signature: \_\_\_\_\_

Candidate's Name: **Naveen Nayak**

---

**IMPORTANT INSTRUCTIONS FOR CANDIDATES (Page 2)**

1. Candidates must bring a printed copy of this E-Admit Card to the examination centre along with one recent passport size photograph (same as uploaded) to be pasted on the attendance sheet.
2. No candidate will be allowed entry without this E-Admit Card and a valid original Photo ID (must be original, valid, and non-expired) - e.g., School Identity Card, PAN card, Driving License, Voter ID, Passport, Aadhaar Card (With photograph), E-Aadhaar with photograph, Ration Card with photograph, Bank Passbook with Photograph.
3. Reach the examination centre by the reporting time mentioned. No candidate will be allowed entry after the gate closing time.
4. Items prohibited in the examination hall include mobile phones, smart watches, calculators, electronic gadgets, textual material (printed or written), eatables (except transparent water bottle and diabetic candidates may carry sugar tablets/fruits like banana/apple/orange), etc. Rough sheets will be provided in the examination hall.
5. Candidates are advised to visit the examination venue a day in advance to confirm its location, travel time, and mode of transport.
6. Follow all instructions given by the invigilators and examination functionaries. Maintain silence and discipline in the examination hall.
7. Any candidate found using unfair means, or impersonating, will be debarred from the examination and may be liable for legal action.
8. Do not leave the examination hall/room without the permission of the invigilator until the completion of the test and handing over the OMR/Answer sheet/Rough Sheets to the invigilator.
9. The E-Admit Card is provisional, subject to the candidate satisfying all eligibility conditions mentioned in the Information Bulletin/Prospectus.
10. Ensure that the photograph and signature on this admit card (if printed) are clearly visible. The candidate should also sign in the presence of the Invigilator on the Attendance Sheet.
11. In case of any discrepancy in the particulars of the candidate or his/her photograph and signatures shown in the E-Admit Card and Confirmation Page, the candidate should immediately approach the Helpline between 10:00 am and 5:00 pm.
12. Retain this E-Admit Card safely for future reference. It may be required during counselling/admission.
13. Biometric registration/thumb impression may be captured before/during the examination.
14. Dress Code: Candidates are advised to wear light clothes which will not be used for hiding any instruments or communication devices. Candidates wearing articles of faith (customary/religious dress) should report at the centre at least two hours prior to the last reporting time for mandatory frisking.
15. For any queries or clarifications, candidates can write to the official email address or contact the helpline numbers provided on the official website of the examination body.