



José de Jesús Miranda Espino

Id: 499534

Quinto Cuatrimestre
Ingeniería en Sistemas

Uk. Programación en low code

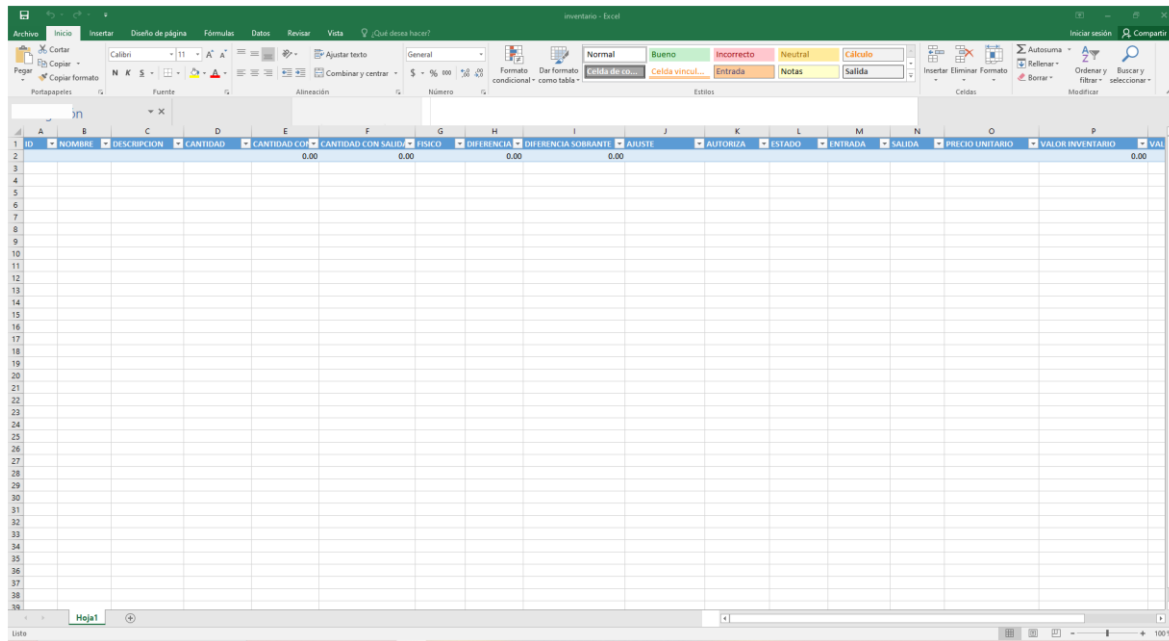
Actividad 1

Semana 2

Contenido

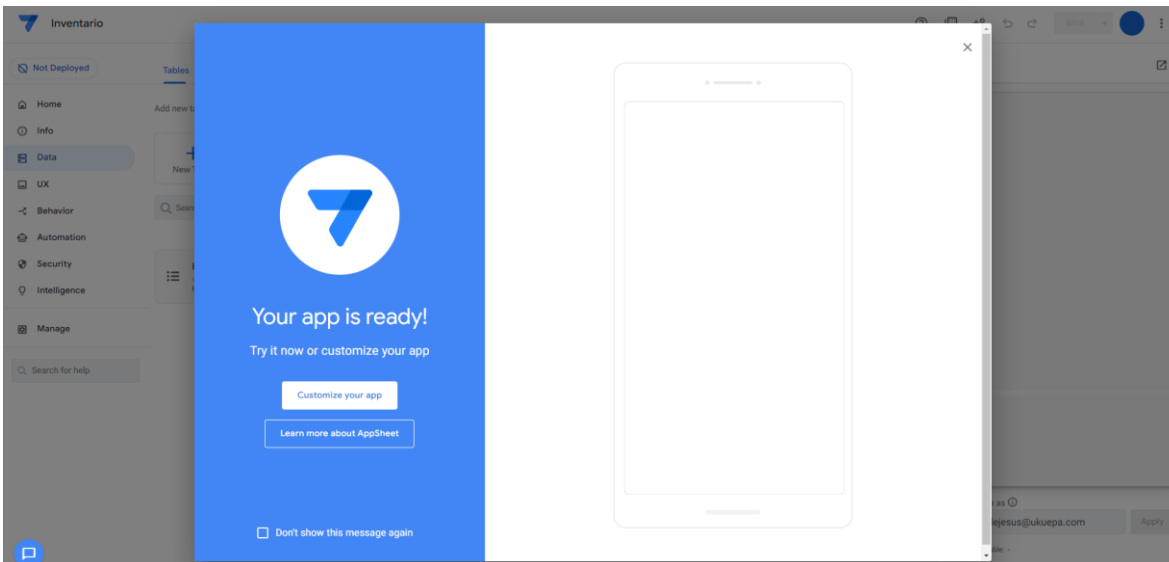
Excel	3
Inicio aplicación.....	3
Carga de archivo excel.....	4
Vista de la tabla cargada	5
Invitación.....	6

Excel



The screenshot shows the Microsoft Excel interface with a spreadsheet titled 'Inventario - Excel'. The ribbon includes tabs for Archivo, Inicio, Insertar, Diseño de página, Fórmulas, Datos, Referencias, and Vista. The 'Inicio' tab is active, showing options for Font, Paragraph, Styles, and Editing. The spreadsheet has a header row with the following columns: ID, NOMBRE, DESCRIPCIÓN, CANTIDAD, CANTIDAD CO, CANTIDAD CON SALDO, FÍSICO, DIFERENCIA, DIFERENCIA SOBRIANTE, AJUSTE, AUTORIZA, ESTADO, ENTRADA, SALIDA, PRECIO UNITARIO, VALOR INVENTARIO, and VAL. The first row of data shows values of 0.00 for CANTIDAD CO, CANTIDAD CON SALDO, FÍSICO, DIFERENCIA, DIFERENCIA SOBRIANTE, and VAL. The spreadsheet is otherwise blank.

Inicio aplicación



Carga de archivo Excel

The screenshot displays the Microsoft Power BI 'Inventario' workspace. The 'Tables' tab is active, showing a list of tables. The 'Hoja1' table is selected, and its properties are visible. The 'Table name' is 'Hoja1'. The 'Are updates allowed?' section shows 'Updates', 'Adds', and 'Deletes' are checked, and 'Read-Only' is unchecked. The 'Storage', 'Security', 'Scale', 'Localization', and 'Documentation' sections are expanded. A preview of the table is shown on the right.

Table Properties:

- Table name: Hoja1
- Are updates allowed?
 - Updates: ☒
 - Adds: ☒
 - Deletes: ☒
 - Read-Only: ☐
- Storage: ☐
- Security: ☐
- Scale: ☐
- Localization: ☐
- Documentation: ☐

Preview:

Preview app as josedejesus@ukuepa.com

View: Hoja1 | Table: Hoja1

Vista de la tabla cargada

Not Deployed

Home

Info

Data

UX

Behavior

Automation

Security

Intelligence

Manage

Search for help

7 Inventario

Tables Columns Slices User Settings Options

Hoja1

19 columns

View Table

Add Virtual Column

Regenerate Structure

	NAME	TYPE	KEY?	LABEL?	FORMULA	SHOW?	EDITABLE?	REQUIRE?	INIT?
1	RowNumber	Number			=				=
2	ID	Number	<input checked="" type="checkbox"/>	<input checked="" type="checkbox"/>	=	<input checked="" type="checkbox"/>	<input checked="" type="checkbox"/>	<input checked="" type="checkbox"/>	=
3	NOMBRE	Text			=	<input checked="" type="checkbox"/>	<input checked="" type="checkbox"/>		=
4	DESCRIPCION	Text			=	<input checked="" type="checkbox"/>	<input checked="" type="checkbox"/>		=
5	CANTIDAD	Decimal			=	<input checked="" type="checkbox"/>	<input checked="" type="checkbox"/>		=
6	CANTIDAD CON ENTRAD	Decimal			=	<input checked="" type="checkbox"/>		<input checked="" type="checkbox"/>	=
7	CANTIDAD CON SALIDA	Decimal			=	<input checked="" type="checkbox"/>		<input checked="" type="checkbox"/>	=
8	FISICO	Decimal			=	<input checked="" type="checkbox"/>	<input checked="" type="checkbox"/>		=
9	DIFERENCIA FALTANTE	Decimal			=	<input checked="" type="checkbox"/>		<input checked="" type="checkbox"/>	=
10	DIFERENCIA SOBRANTE	Decimal			=	<input checked="" type="checkbox"/>		<input checked="" type="checkbox"/>	=
11	AJUSTE	Decimal			=	<input checked="" type="checkbox"/>	<input checked="" type="checkbox"/>		=

Preview app as

josedejesus@ukuepa.com

Apply

View: Hoja1 | Table: Hoja1

7 Inventario

Tables Columns Slices User Settings Options

Hoja1

19 columns

View Table

Add Virtual Column

Regenerate Structure

	NAME	TYPE	KEY?	LABEL?	FORMULA	SHOW?	EDITABLE?	REQUIRE?	INIT?
7	DIFERENCIA FALTANTE	Decimal			=	<input checked="" type="checkbox"/>		<input checked="" type="checkbox"/>	=
10	DIFERENCIA SOBRANTE	Decimal			=	<input checked="" type="checkbox"/>		<input checked="" type="checkbox"/>	=
11	AJUSTE	Decimal			=	<input checked="" type="checkbox"/>	<input checked="" type="checkbox"/>		=
12	AUTORIZA	Text			=	<input checked="" type="checkbox"/>	<input checked="" type="checkbox"/>		=
13	ESTADO	Enum			=	<input checked="" type="checkbox"/>	<input checked="" type="checkbox"/>		=
14	ENTRADA	Decimal			=	<input checked="" type="checkbox"/>	<input checked="" type="checkbox"/>		=
15	SALIDA	Decimal			=	<input checked="" type="checkbox"/>	<input checked="" type="checkbox"/>		=
16	PRECIO UNITARIO	Decimal			=	<input checked="" type="checkbox"/>	<input checked="" type="checkbox"/>		=
17	VALOR INVENTARIO	Decimal			=	<input checked="" type="checkbox"/>		<input checked="" type="checkbox"/>	=
18	VALOR SOBRANTE	Decimal			=	<input checked="" type="checkbox"/>		<input checked="" type="checkbox"/>	=
19	VALOR FALTANTE	Decimal			=	<input checked="" type="checkbox"/>		<input checked="" type="checkbox"/>	=

Preview app as

josedejesus@ukuepa.com

Apply

View: Hoja1 | Table: Hoja1

Invitación



Share app ⓘ

1 User Invited / 0 Responded



Email address or domain...

Auth provider for app access: [Google](#)


☐ Advanced



josedejesus@ukuepa.com (you)

Owner



fatima.garcia@ukuepa.com 
Invited

Use app ▼

 [Copy sharing links](#)

 [Copy users](#)

Done