

MovieSales Analysis

999

Total Movies

83K

Total Revenue
(Millions)

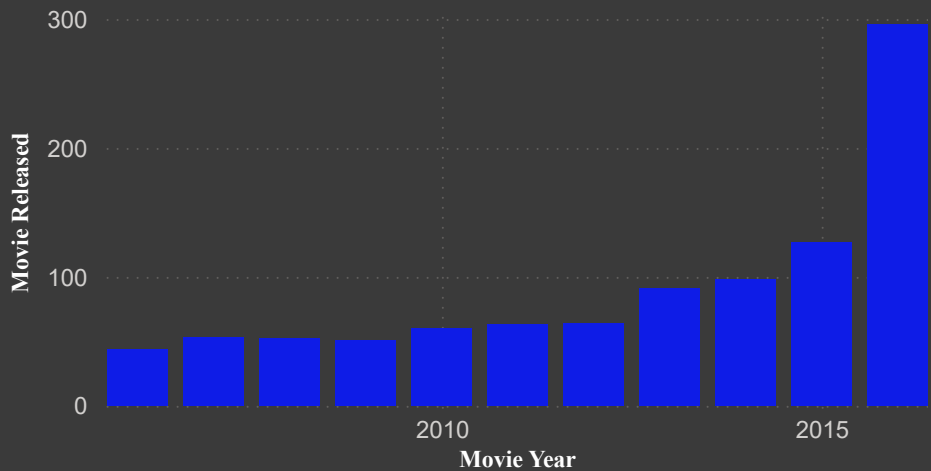
113K

Sum of Runtime
(Minutes)

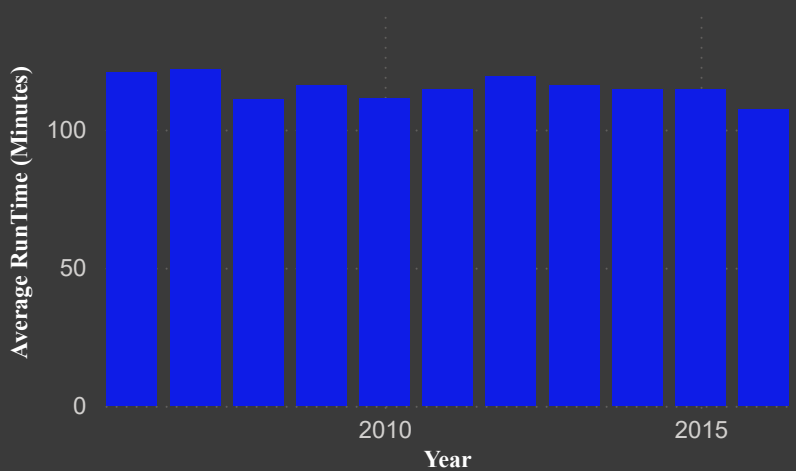
6.72K

Sum of Rating

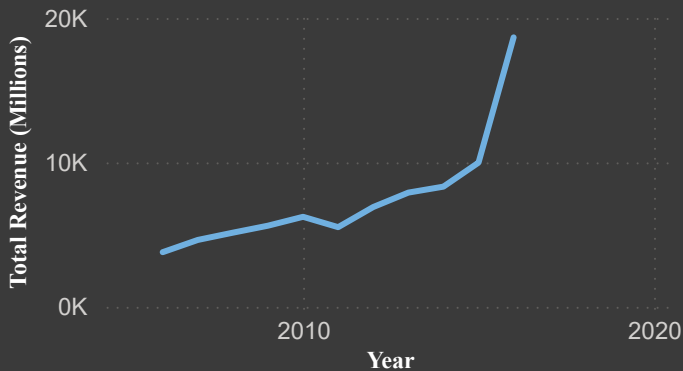
Movies Released Year



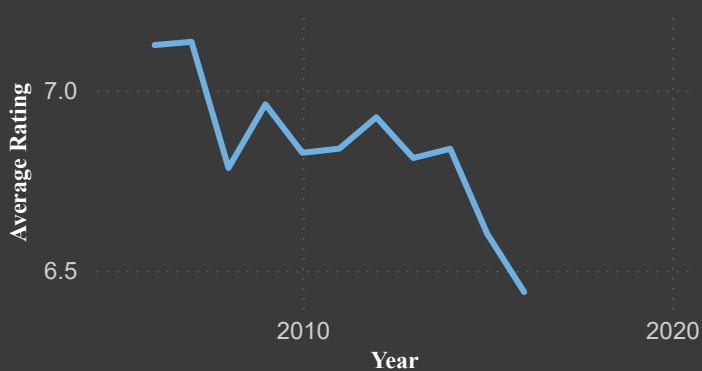
Average RunTime (Minutes) by Year



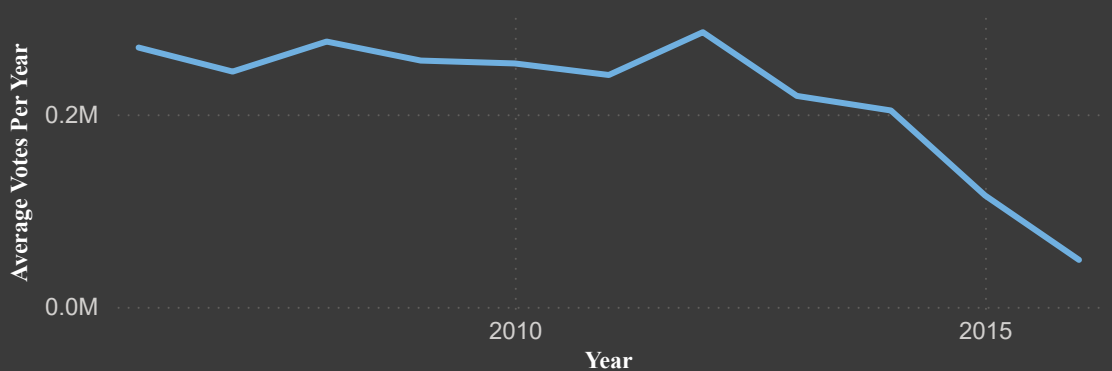
Total Revenue (Millions) by Year



Average Rating by Year



Average Votes Per Year by Year



Year Total Revenue (Millions)

Year	Total Revenue (Millions)
2016	18659
2015	9985
2014	8321
2013	7908
2012	6910
Total	82692

Year Total Movies Sum of Rating

Year	Total Movies	Sum of Rating
2016	296	1,906.50
2015	127	838.50
2014	98	670.10
2013	91	619.90
2012	64	443.20
Total	999	6,718.00

Total Revenue (Millions), Average Rating and Average RunTime (Minutes) by Year

18659✓

Goal: 6.44, 107.42

Year

2006

2016

