

Data Intake Report

Name: House Prediction

Report date: 29 July

Internship Batch: LISUM35

Version:<1.0>

Data intake by:Janesh Hasija

Data intake reviewer: Data Glacier

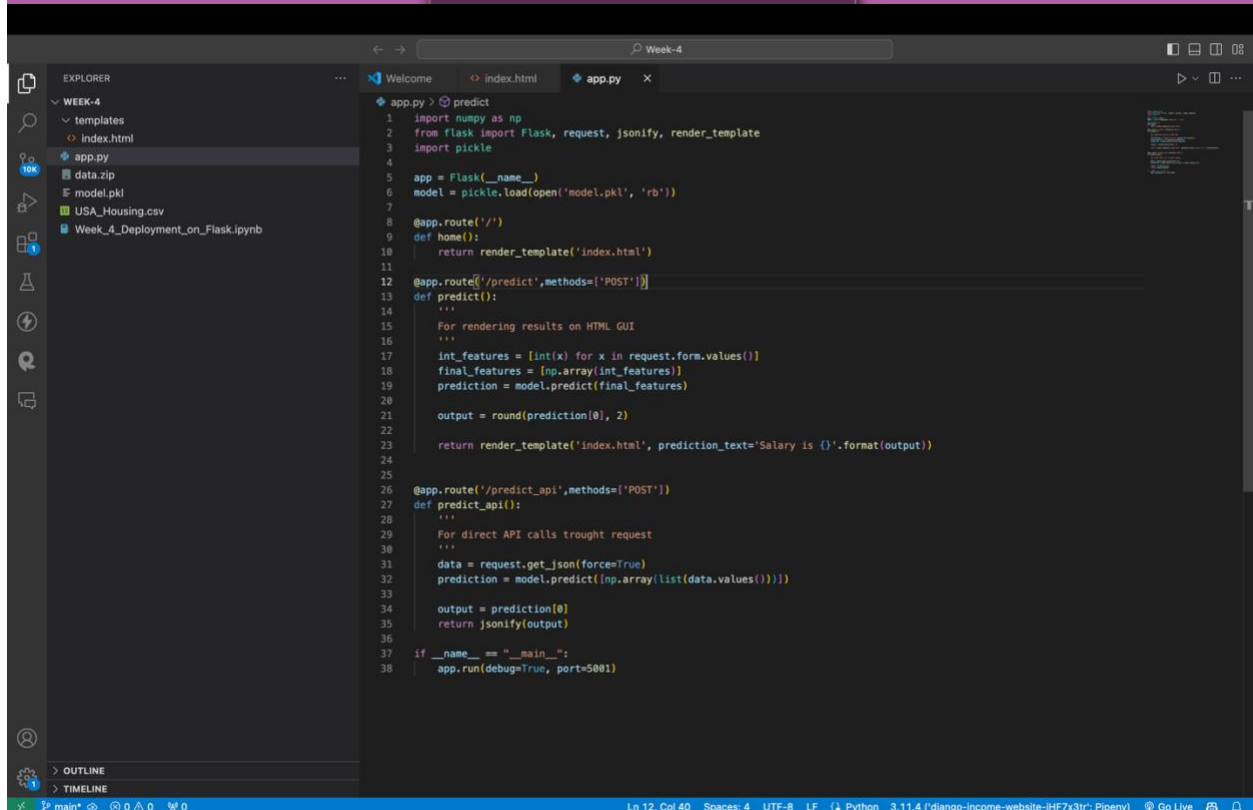
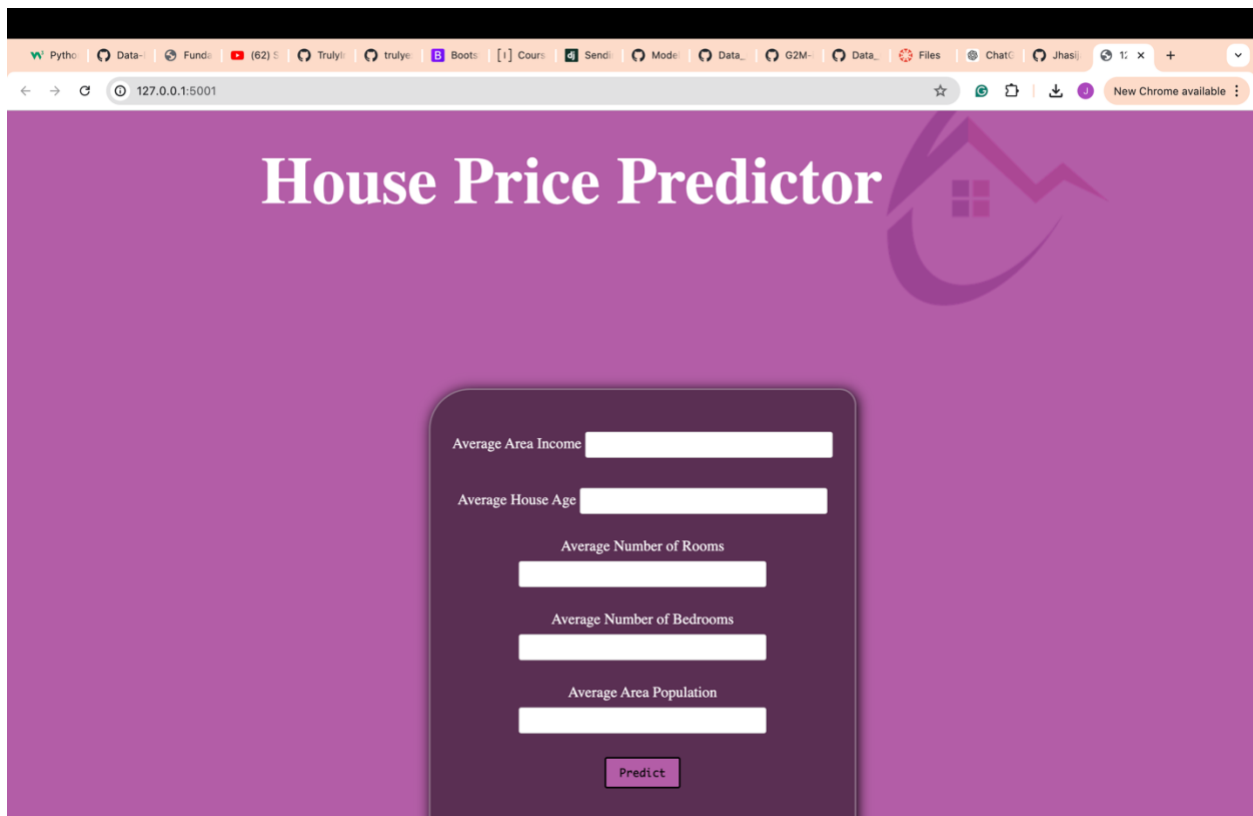
Data storage location: <https://github.com/Jhasija9/Week-4.git>

Tabular data details:

Total number of observations	5000
Total number of files	1
Total number of features	7
Base format of the file	csv
Size of the data	709 KB

Note: Replicate same table with file name if you have more than one file.

Proposed Approach:



```
1 import numpy as np
2 from flask import Flask, request, jsonify, render_template
3 import pickle
4
5 app = Flask(__name__)
6 model = pickle.load(open('model.pkl', 'rb'))
7
8 @app.route('/')
9 def home():
10     return render_template('index.html')
11
12 @app.route('/predict', methods=['POST'])
13 def predict():
14     ...
15     For rendering results on HTML GUI
16     ...
17     int_features = [int(x) for x in request.form.values()]
18     final_features = [np.array(int_features)]
19     prediction = model.predict(final_features)
20
21     output = round(prediction[0], 2)
22
23     return render_template('index.html', prediction_text='Salary is {}'.format(output))
24
25
26 @app.route('/predict_api', methods=['POST'])
27 def predict_api():
28     ...
29     For direct API calls through request
30     ...
31     data = request.get_json(force=True)
32     prediction = model.predict([np.array(list(data.values()))])
33
34     output = prediction[0]
35     return jsonify(output)
36
37 if __name__ == '__main__':
38     app.run(debug=True, port=5001)
```

```
In [1]: import pandas as pd
import numpy as np
import seaborn as sns
import matplotlib.pyplot as plt
import datetime as dt

In [2]: data=pd.read_csv("/Users/jhasija9/Documents/Data Glacier Internship/Week-4/USA_Housing.csv")

In [3]: data.head()
Out[3]:
```

	Avg. Area Income	Avg. Area House Age	Avg. Area Number of Rooms	Avg. Area Number of Bedrooms	Area Population	Price	Address
0	79545.458574	5.682861	7.009188	4.09	23086.800503	1.059034e+06	208 Michael Ferry Apt. 674vnLaurabury, NE 3701...
1	79248.642455	6.002900	6.730821	3.09	40173.072174	1.505891e+06	188 Johnson Views Suite 079vnLake Kathleen, CA...
2	61287.067179	5.865890	8.512727	5.13	36882.159400	1.058988e+06	9127 Elizabeth StravenuevnDanieltown, WI 06482...
3	63345.240046	7.188236	5.586729	3.26	34310.242831	1.260617e+06	USS BarnettnFPO AP 44820
4	59982.197226	5.040555	7.839388	4.23	26354.109472	6.309435e+05	USNS RaymondnFPO AE 09386

```
In [4]: data.rename(columns={'Avg. Area Income':'Area_Income'}, inplace= True)
data.rename(columns={'Avg. Area House Age':'Area_House_Age'}, inplace= True)
data.rename(columns={'Avg. Area Number of Rooms':'Area_Number_Rooms'}, inplace= True)
data.rename(columns={'Avg. Area Number of Bedrooms':'Area_Number_Bedrooms'}, inplace= True)
data.rename(columns={'Area Population':'Area_Population'}, inplace= True)

In [5]: data.head()
Out[5]:
```

	Area_Income	Area_House_Age	Area_Number_Rooms	Area_Number_Bedrooms	Area_Population	Price	Address
0	79545.458574	5.682861	7.009188	4.09	23086.800503	1.059034e+06	208 Michael Ferry Apt. 674vnLaurabury, NE 3701...
1	79248.642455	6.002900	6.730821	3.09	40173.072174	1.505891e+06	188 Johnson Views Suite 079vnLake Kathleen, CA...

ChatGPT x Week-4/ x WEEK-4 - Jupyter Notebook x 500 Internal Server Error x 500 Internal Server Error x ChatGPT x +

localhost:8888/notebooks/Week-4/WEEK-4.ipynb

jupyter WEEK-4 Last Checkpoint: Last Saturday at 10:36 (autosaved) Logout

File Edit View Insert Cell Kernel Help Trusted Python 3 (ipykernel)

```
In [4]: data.rename(columns={'Avg. Area Income':'Area_Income'}, inplace=True)
data.rename(columns={'Avg. Area House Age':'Area_House_Age'}, inplace=True)
data.rename(columns={'Avg. Area Number of Rooms':'Area_Number_Rooms'}, inplace=True)
data.rename(columns={'Avg. Area Number of Bedrooms':'Area_Number_Bedrooms'}, inplace=True)
data.rename(columns={'Area Population':'Area_Population'}, inplace=True)

In [5]: data.head()

Out[5]:
```

	Area_Income	Area_House_Age	Area_Number_Rooms	Area_Number_Bedrooms	Area_Population	Price	Address
0	79545.458574	5.682861	7.009188	4.09	23086.800503	1.059034e+06	208 Michael Ferry Apt. 674\nLaurabury, NE 3701...
1	79248.642455	6.002900	6.730821	3.09	40173.072174	1.505891e+06	188 Johnson Views Suite 079\nLake Kathleen, CA...
2	61287.067179	5.865890	8.512727	5.13	36882.159400	1.058988e+06	9127 Elizabeth Stravenue\nDanielstown, WI 06482...
3	63345.240046	7.188236	5.586729	3.26	34310.242831	1.260617e+06	USS Barnett\nFPO AP 44820
4	59982.197226	5.040555	7.839388	4.23	26354.109472	6.309435e+05	USNS Raymond\nFPO AE 09386

```
In [6]: data.info()

<class 'pandas.core.frame.DataFrame'>
RangeIndex: 5000 entries, 0 to 4999
Data columns (total 7 columns):
#   Column                Non-Null Count  Dtype
---  --
0   Area_Income           5000 non-null   float64
1   Area_House_Age        5000 non-null   float64
2   Area_Number_Rooms     5000 non-null   float64
3   Area_Number_Bedrooms  5000 non-null   float64
4   Area_Population       5000 non-null   float64
5   Price                 5000 non-null   float64
6   Address               5000 non-null   object
dtypes: float64(6), object(1)
memory usage: 273.6+ KB

In [7]: data.isnull().sum()

Out[7]: Area_Income      0
```

ChatGPT x Week-4/ x WEEK-4 - Jupyter Notebook x 500 Internal Server Error x 500 Internal Server Error x ChatGPT x +

localhost:8888/notebooks/Week-4/WEEK-4.ipynb

jupyter WEEK-4 Last Checkpoint: Last Saturday at 10:36 (autosaved) Logout

File Edit View Insert Cell Kernel Help Trusted Python 3 (ipykernel)

```
In [7]: data.isnull().sum()

Out[7]: Area_Income      0
Area_House_Age      0
Area_Number_Rooms    0
Area_Number_Bedrooms 0
Area_Population      0
Price               0
Address             0
dtype: int64

In [8]: data.drop(['Address'], axis=1)
data.head()

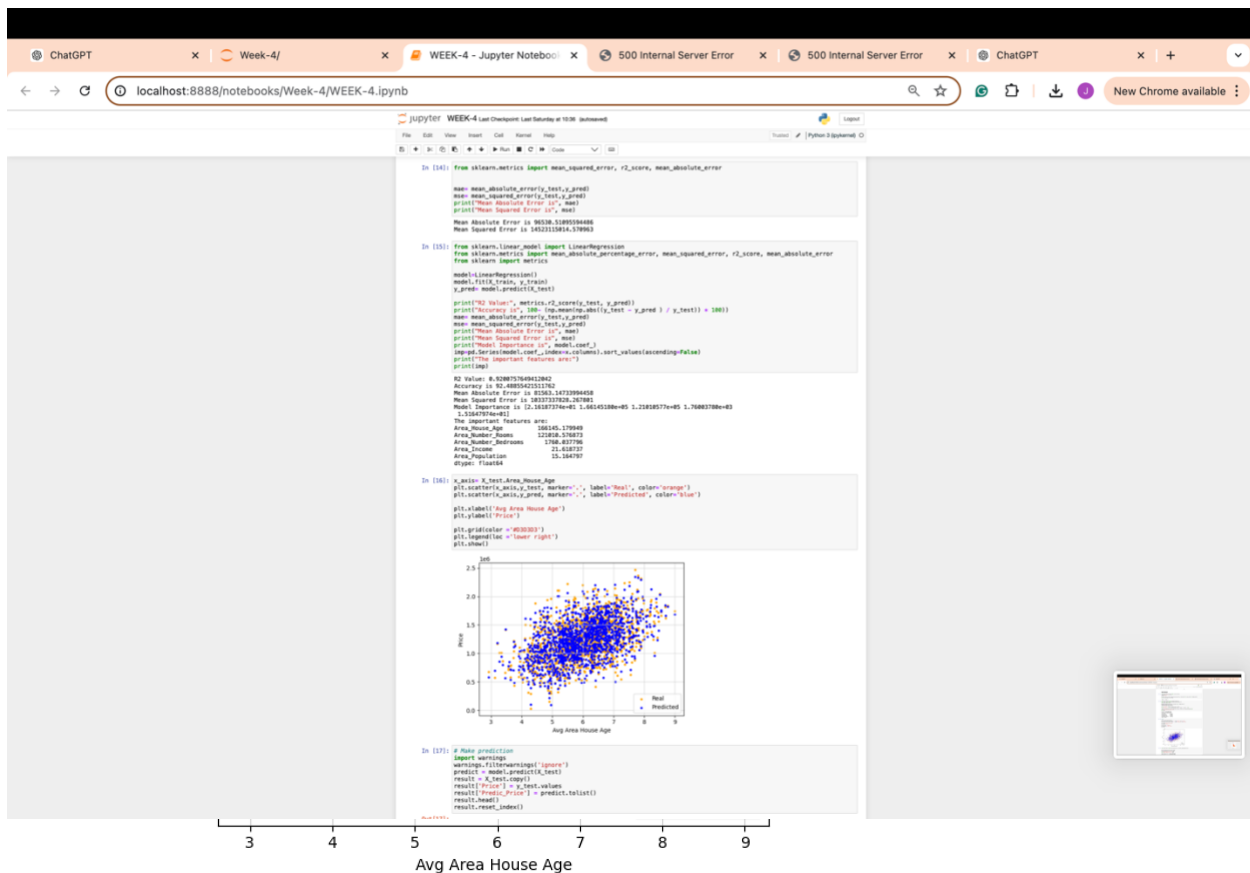
Out[8]:
```

	Area_Income	Area_House_Age	Area_Number_Rooms	Area_Number_Bedrooms	Area_Population	Price
0	79545.458574	5.682861	7.009188	4.09	23086.800503	1.059034e+06
1	79248.642455	6.002900	6.730821	3.09	40173.072174	1.505891e+06
2	61287.067179	5.865890	8.512727	5.13	36882.159400	1.058988e+06
3	63345.240046	7.188236	5.586729	3.26	34310.242831	1.260617e+06
4	59982.197226	5.040555	7.839388	4.23	26354.109472	6.309435e+05

```
In [9]: data.shape

Out[9]: (5000, 6)

In [10]: # Plotting heatmap
corr=data.corr()
mask = np.zeros_like(corr)
mask[np.triu_indices_from(mask)]= True
f, ax = plt.subplots(figsize=(10, 10))
heatmap = sns.heatmap(corr,mask=mask,
                      square = True,
                      linewidths = .5,
                      cmap = "Paired",
                      cbar_kws = {'shrink': .8,
                                'ticks': [-2, -1, 0, 1, 2]},
                      vmin = -2,
                      vmax = 2,
```

```
In [17]: # Make prediction
import warnings
warnings.filterwarnings('ignore')
predict = model.predict(X_test)
result = X_test.copy()
result['Price'] = y_test.values
result['Predic_Price'] = predict.tolist()
result.head()
result.reset_index()
```

```
Out[17]:
```

	index	Area_Income	Area_House_Age	Area_Number_Rooms	Area_Number_Bedrooms	Area_Population	Price	Predic_Price
0	398	61200.726175	5.299694	6.234615	4.23	42789.692217	8.942511e+05	9.696083e+05
1	3833	63380.814670	5.344664	6.001574	2.45	40217.333577	9.329794e+05	9.538682e+05
2	4836	71208.269301	5.300326	6.077989	4.01	25696.361741	9.207479e+05	9.075063e+05
3	4572	50343.763518	6.027468	5.160240	4.35	27445.876739	6.918549e+05	4.933253e+05
4	636	54535.453719	5.278065	6.871038	4.41	30852.207006	7.327332e+05	7.182212e+05
...
1495	4554	75654.777016	7.077079	6.501047	3.15	49451.178541	1.900789e+06	1.708751e+06
1496	4807	81742.851389	5.796218	7.222546	6.18	40562.498774	1.630435e+06	1.585405e+06
1497	1073	63324.581619	7.725266	6.213021	4.42	43281.572742	1.372994e+06	1.423701e+06
1498	2906	54673.521184	4.496193	7.081934	5.31	39160.553270	7.707706e+05	7.444009e+05
1499	1357	40185.733891	5.949763	5.753579	4.01	37766.667572	5.292821e+05	4.885258e+05

1500 rows x 8 columns

```
In [18]: #saving the model
import pickle
pickle.dump(model, open('model.pkl', 'wb'))
```

Type Markdown and LaTeX: α^2

To f 1.

Home Page - Select or create x G2M-insight-for-Cab-Invesi x Untitled5 - Jupyter Notebook x ChatGPT x Your AuthToken - ngrok x Random Forest Regression x +

localhost:8889/notebooks/Untitled5.ipynb?kernel_name=python3

jupyter Untitled5 Last Checkpoint: Last Saturday at 10:36 (autosaved) Logout

File Edit View Insert Cell Kernel Help Trusted Python 3 (ipykernel)

2-Deploying The Model on Flask (Web App)

In [79]:

```
!pip install flask --quiet
!pip install flask-ngrok --quiet
```

In [80]:

```
!curl -o ngrok-stable-darwin-amd64.tgz https://bin.equinox.io/c/4VmDzA7iaHb/ngrok-stable-darwin-amd64.tgz
!tar -xvf ngrok-stable-darwin-amd64.tgz
```

	% Total	% Received	% Xferd	Average Speed	Time	Time	Time	Current
				Dload Upload	Total	Spent	Left	Speed
100	13.2M	100	13.2M	0	0	0:00:01	0:00:01	--:--:-- 9634k
x	ngrok							

In [81]:

```
!./ngrok authtoken 2jva2C0mot4wXVFKaj2KbovCcHB_2o8oUsJ3ceD3xBsnRsr7n
```

Authtoken saved to configuration file: /Users/jhasija9/.ngrok2/ngrok.yml

In [82]:

```
!import Flask from flask module
from flask import Flask

!import run_with_ngrok from flask_ngrok to run the app using ngrok
from flask_ngrok import run_with_ngrok
from flask import Flask, request, render_template
app = Flask(__name__) #app name
run_with_ngrok(app)

model = pickle.load(open('model.pkl','rb'))

@app.route('/')
def home():
    return render_template('index.html')

@app.route('/', methods = ['POST'])
def predict():
    int_features = [int(x) for x in request.form.values()]
    features = [np.array(int_features)]
    prediction = model.predict(features)

    output = round(prediction[0], 2)
```

Home Page - Select or create x G2M-insight-for-Cab-Invesi x Untitled5 - Jupyter Notebook x ChatGPT x Your AuthToken - ngrok x Random Forest Regression x +

localhost:8889/notebooks/Untitled5.ipynb?kernel_name=python3

jupyter Untitled5 Last Checkpoint: Last Saturday at 10:36 (autosaved) Logout

File Edit View Insert Cell Kernel Help Trusted Python 3 (ipykernel)

```
!import Flask from flask module
from flask import Flask

!import run_with_ngrok from flask_ngrok to run the app using ngrok
from flask_ngrok import run_with_ngrok
from flask import Flask, request, render_template
app = Flask(__name__) #app name
run_with_ngrok(app)

model = pickle.load(open('model.pkl','rb'))

@app.route('/')
def home():
    return render_template('index.html')

@app.route('/', methods = ['POST'])
def predict():
    int_features = [int(x) for x in request.form.values()]
    features = [np.array(int_features)]
    prediction = model.predict(features)

    output = round(prediction[0], 2)

    if output < 0:
        return render_template('index.html', prediction_text = " Values entered not reasonable")
    elif output >= 0:
        return render_template('index.html', prediction_text = 'Predicted Price of the house is: {}'.format(output))

!Run app
if __name__ == "__main__":
    app.run()
```

ModuleNotFoundError Traceback (most recent call last)

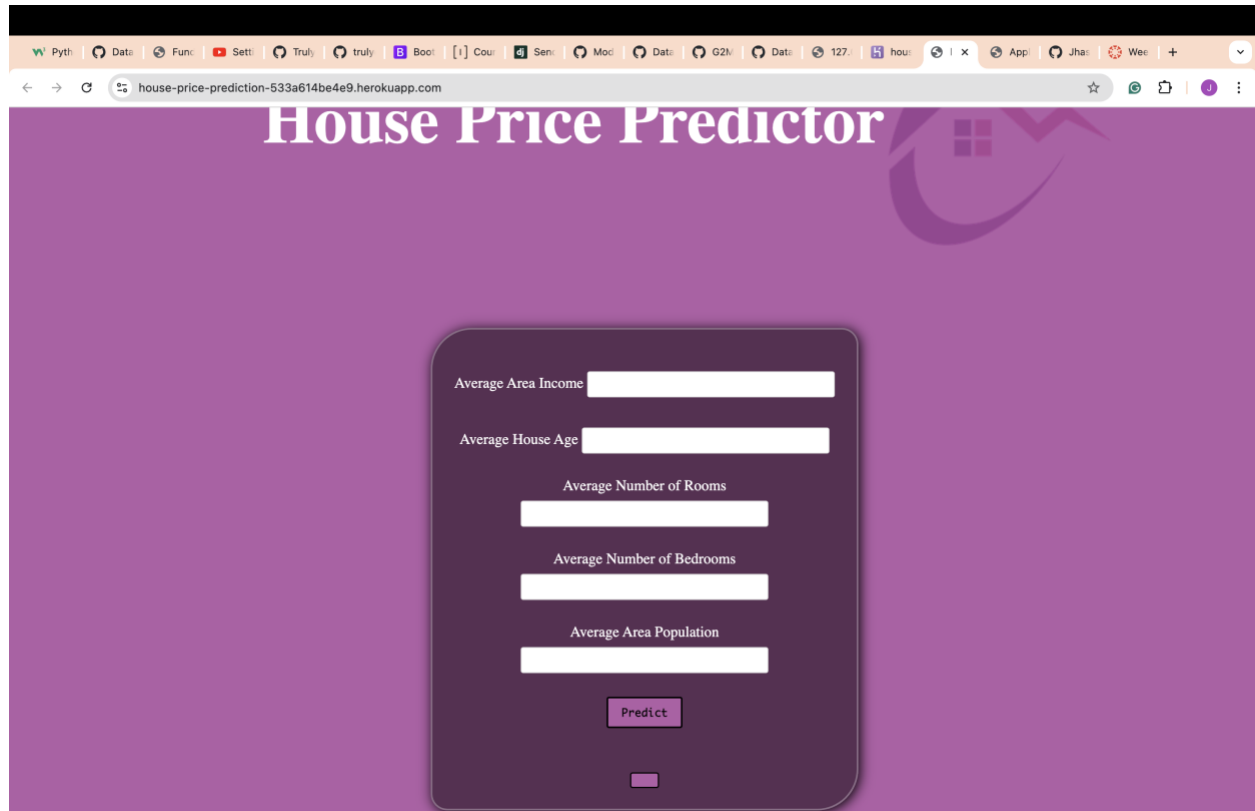
Cell In[82], line 5

```
2 from flask import Flask
4 # import run_with_ngrok from flask_ngrok to run the app using ngrok
--> 5 from flask_ngrok import run_with_ngrok
6 from flask import Flask, request, render_template
7 app = Flask(__name__) #app name
```

ModuleNotFoundError: No module named 'flask_ngrok'

Deployment link:

<https://house-price-prediction-533a614be4e9.herokuapp.com/>



The screenshot shows a web browser window with the URL `house-price-prediction-533a614be4e9.herokuapp.com`. The page has a purple background and a large white title "House Price Predictor" at the top. Below the title is a dark purple rounded rectangle containing a form. The form has five input fields with labels: "Average Area Income", "Average House Age", "Average Number of Rooms", "Average Number of Bedrooms", and "Average Area Population". Below these fields is a purple "Predict" button. At the bottom of the form, there is a small, partially visible input field.

House Price Predictor

Average Area Income

Average House Age

Average Number of Rooms

Average Number of Bedrooms

Average Area Population