

# FSLearn User Guide

## I. Introduction

Welcome to the official user guide for FSLearn. This guide is designed to provide comprehensive information about the functionalities offered by FSLearn. This guide will help you understand the full scope of what FSLearn provides.

## II. Overview of Features

### Core Features

At Fslern, we focus on the adoption of Filipino Sign Language through easy and engaging learning within the platform.

Features	Description
Academy	A section that teaches Filipino Sign Language to users by browsing hand signs and providing resources(posters and videos).
FSL Scanner	Integrates a deep learning model to recognize Filipino Sign Language in Real time. Enabling users to practice within the app.

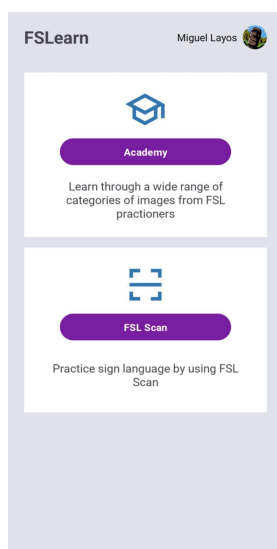
### III. Getting Started



- Users are required to sign in using a valid Google account
- If Google account sign-in is successful, users are transported to the home screen.
- Users can log out anytime via the Profile Section.

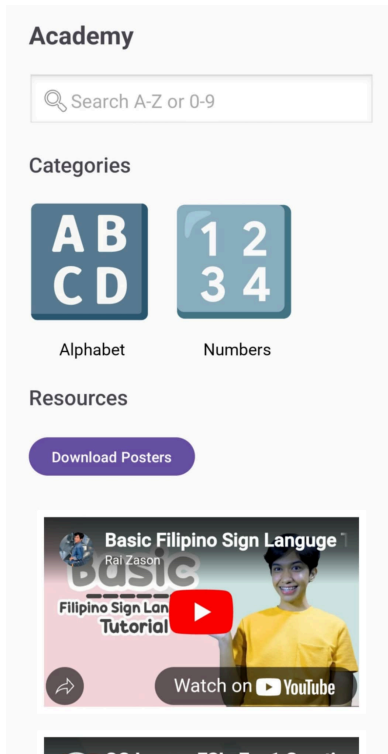
### IV. Using the Platform

#### Section Selection

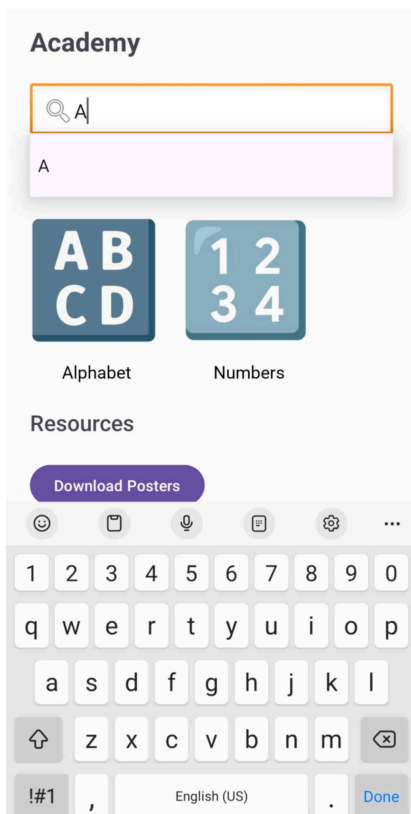


screen, where users can navigate to the Academy or FSL Scan.

After a successful Login, Users are navigated to the Home



The Academy Section provides learning resources such as Images, Videos, and Posters.



A search bar is implemented for users for easy navigation

Letter A



Filipino Sign Language gestures are shown to users.


## Posters



Download

Users can download posters

A



Class: A  
Confidence: 0.52  
Box: x=0.49589118,  
y=0.37014306,  
w=0.82146394,  
h=0.8818509

Users can access the scanner to practice Filipino Sign Language within the application

