

Sales Overview for 2021 and 2022

Year

☐ 2021

☐ 2022

Month Name

☐ Jan

☐ Feb

☐ Mar

☐ Apr

☐ May

☐ Jun

☐ Jul

☐ Aug

☐ Sep

☐ Oct

☐ Nov

☐ Dec

SALE TYPE

☐ Direct Sales

☐ Online

☐ Wholesaler

4280

Orders

69K

Profit

17%

Profit Margin

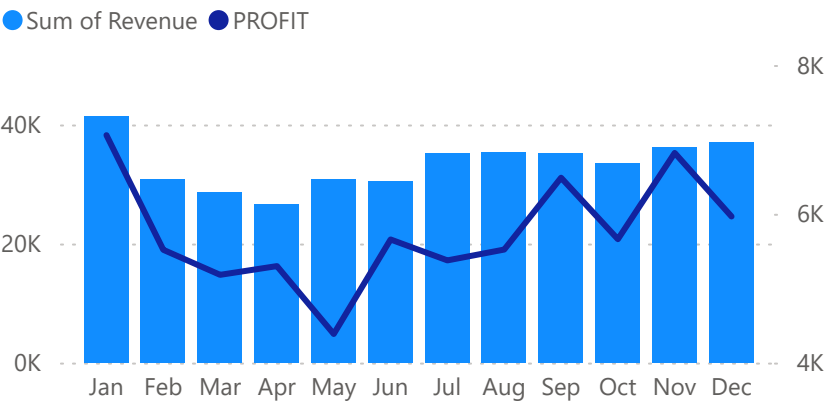
401K

Revenue

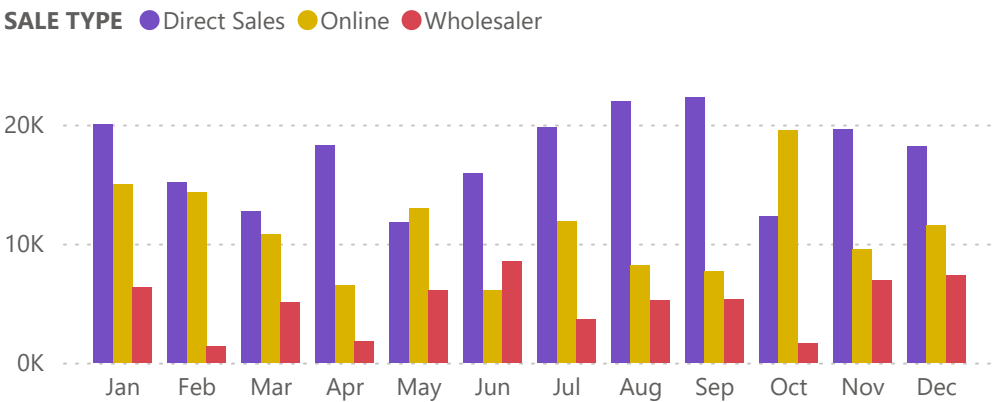
333K

Expenditure

Revenue and Profit by Month

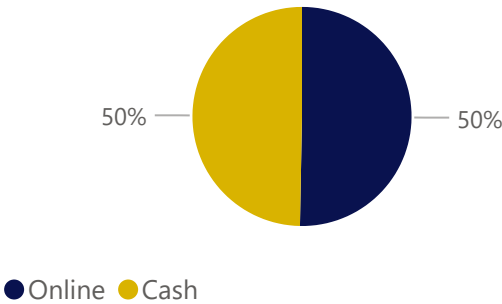


Revenue by Sale Type



Product	Revenue	Profit Margin	Orders
P0019	20160	29%	96
P0026	2762	27%	112
P0002	13423	26%	94
P0030	22946	26%	114
P0042	20574	26%	127
P0035	704	25%	105
P0018	4035	25%	82
Total	401412	17%	4280

Revenue by Payment Type



Revenue by Category

