



RETAIL RANGE

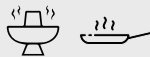
PRODUCT SPECIFICATION

PRODUCT CODE

GOLD

MW8104

THIN SLICED



INGREDIENT	: GRAIN FED WAGYU BEEF
NET WEIGHT	: 300G
GRADE	: BMS 7-9
SHELF LIFE	: 24 MONTHS
STORAGE DETAILS	: -18°C OR BELOW
COUNTRY OF ORIGIN	: NEW ZEALAND
COOKING METHOD	: HOT POT / HOT PLATE BBQ

PRODUCT DETAILS

	GOLD
TRAY BARCODE	9421906554199
CARTON BARCODE	9421906554243

TRAY DIMENSIONS (L X W X H): 168 MM X 220 MM X 30 MM

CARTON DIMENSIONS (L X W X H): 342 MM X 448 MM X 147 MM

CARTON UNIT: 16

CARTON WEIGHT: APPROX. 5.7KG

CARTONS PER LAYER: 6

NO. OF LAYERS: 8

CARTONS PER PALLET: 48





RETAIL RANGE

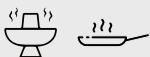
PRODUCT SPECIFICATION

PRODUCT CODE

SILVER

MW8105

THIN SLICED



INGREDIENT	: GRAIN FED WAGYU BEEF
NET WEIGHT	: 300G
GRADE	: BMS 4-6
SHELF LIFE	: 24 MONTHS
STORAGE DETAILS	: -18°C OR BELOW
COUNTRY OF ORIGIN	: NEW ZEALAND
COOKING METHOD	: HOT POT / HOT PLATE BBQ

PRODUCT DETAILS

SILVER

TRAY BARCODE	9421906554403
CARTON BARCODE	9421906554441

TRAY DIMENSIONS (L X W X H): 168 MM X 220 MM X 30 MM

CARTON DIMENSIONS (L X W X H): 342 MM X 448 MM X 147 MM

CARTON UNIT: 16 CARTON WEIGHT: APPROX. 5.7KG

CARTONS PER LAYER: 6 NO. OF LAYERS: 8 CARTONS PER PALLET: 48





RETAIL RANGE

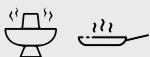
PRODUCT SPECIFICATION

PRODUCT CODE

RED

MW8113

THIN SLICED



INGREDIENT	: GRAIN FED WAGYU BEEF
NET WEIGHT	: 300G
GRADE	: BMS 4-6
SHELF LIFE	: 24 MONTHS
STORAGE DETAILS	: -18°C OR BELOW
COUNTRY OF ORIGIN	: NEW ZEALAND
COOKING METHOD	: HOT POT / HOT PLATE BBQ

PRODUCT DETAILS

	RED
TRAY BARCODE	9421906554274
CARTON BARCODE	9421906554489

TRAY DIMENSIONS (L X W X H): 168 MM X 220 MM X 20 MM

CARTON DIMENSIONS (L X W X H): 342 MM X 448 MM X 147 MM

CARTON UNIT: 16 CARTON WEIGHT: APPROX. 5.7KG

CARTONS PER LAYER: 6 NO. OF LAYERS: 8 CARTONS PER PALLET: 48

