

HR ANALYTICS DASHBOARD

Total Employees

1470

Attrition

237

Attrition %age

16.12%

Avg time at Company

7Years

Average Salary

6.50K

Avg Age

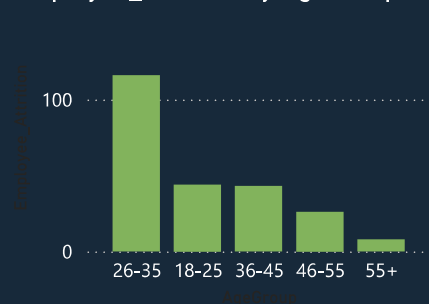
37

Human...

Research &...

Sales

Employee_Attrition by AgeGroup



Female
588

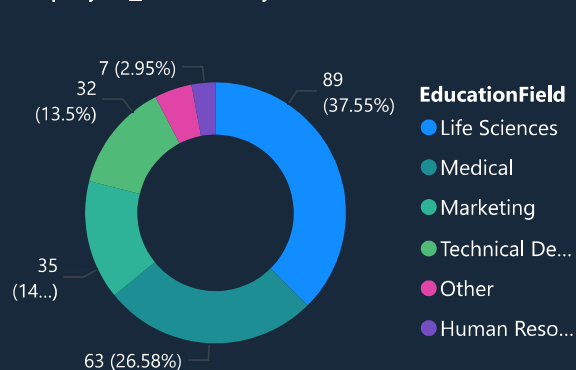


Male
882

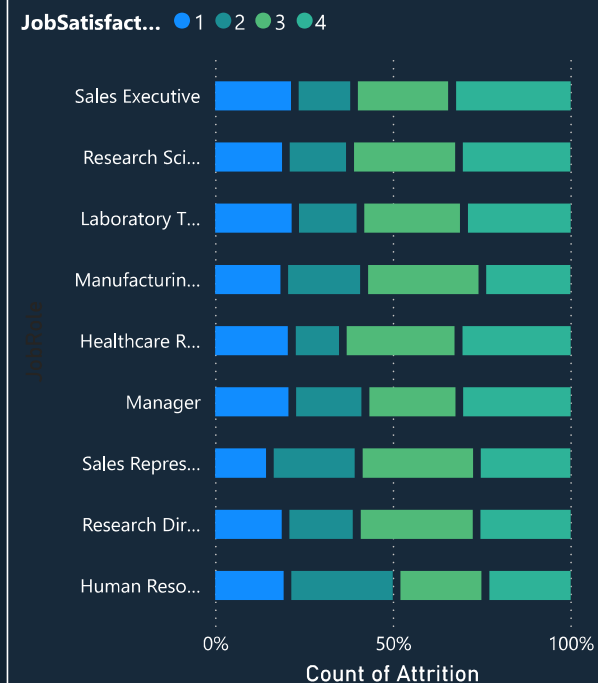
Count of Attrition by YearsAtCompany

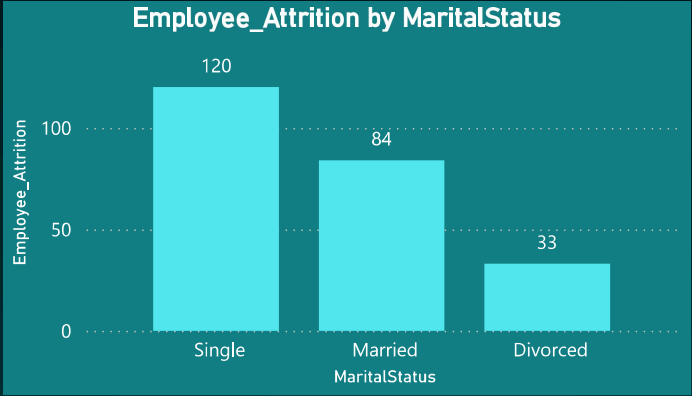
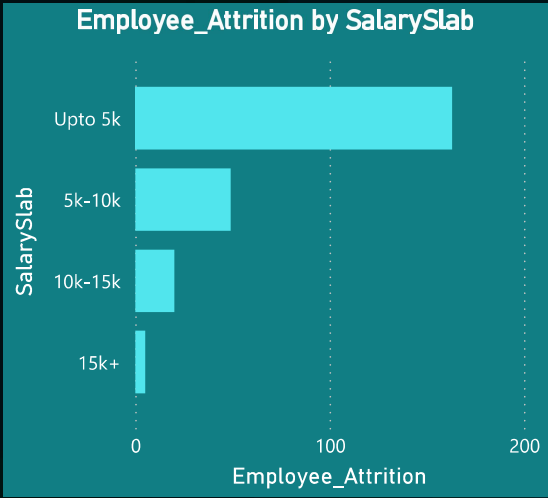


Employee_Attrition by EducationField



Count of Attrition by JobRole and JobSatisfaction





Job Satisfaction					
JobRole	1	2	3	4	Total
Healthcare Representative	2	2	1	4	9
Human Resources	5	2	3	2	12
Laboratory Technician	20	8	21	13	62
Manager	1	2	1	1	5
Manufacturing Director	2	2	4	2	10
Research Director		1	1		2
Research Scientist	13	10	15	9	47
Sales Executive	16	9	18	14	57
Sales Representative	7	10	9	7	33
Total	66	46	73	52	237

