

Sport Accessories Sales Dashboard

Months

All Periods

MONTHS ▾

2011

2012

2013

JAN FEB MAR APR MAY JUN JUL AUG SEP OCT NOV DEC JAN FEB MAR APR MAY JUN JUL AUG SEP OCT NOV DEC JAN FEB MAR APR MAY JUN JUL AUG SEP OCT NOV DEC

Gender

Female

Male

Country

Australia

Canada

France

Germany

United Kingdom

United States

Age Group

Adults (35-64)

Seniors (64+)

Young Adults (25-34)

Youth (<25)

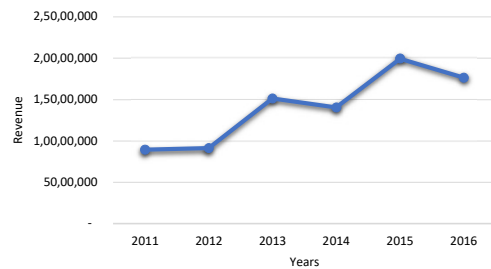
Product Category

Accessories

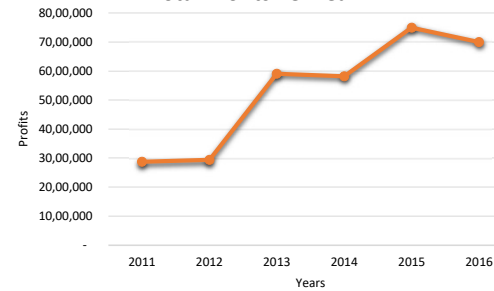
Bikes

Clothing

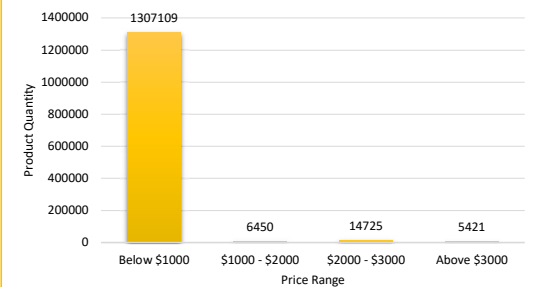
Total Revenue Per Year



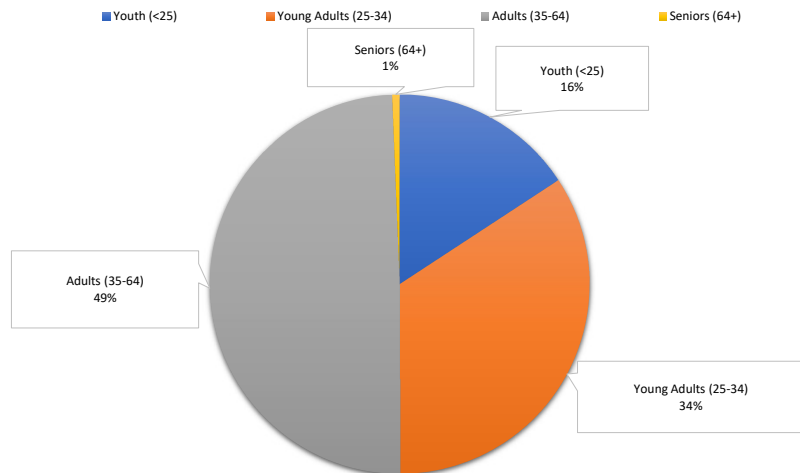
Total Profits Per Year



Products Sold Per Price Range



Sales Contributions per Age Groups



Profit per Product Sub_Category

