

Jelium 2024 Annual Sales Analysis

Category Review Score

Books
Clothing
Electronics
Health
Home & Kitchen
Sports
Toys

Monthly Units Sold per Cate...

January
February
March
April
May
June
July
August

review_score

4.3
4.4
4.5
4.6
4.7
4.8
4.9
5

Total Revenue
\$1.5B

#Total Products
Sold
6M

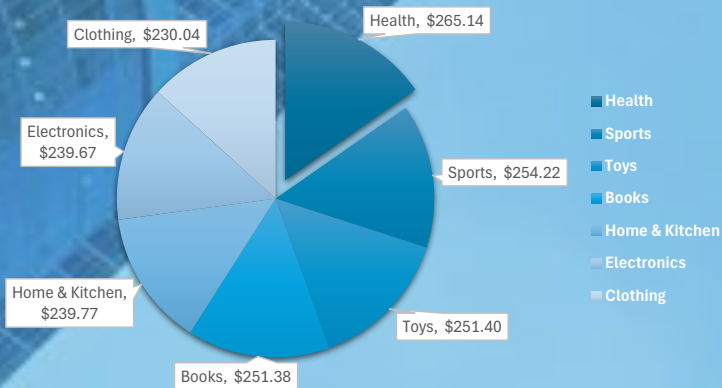
Highest Sale
Category
Books

Highest Category
Revenue
\$237M

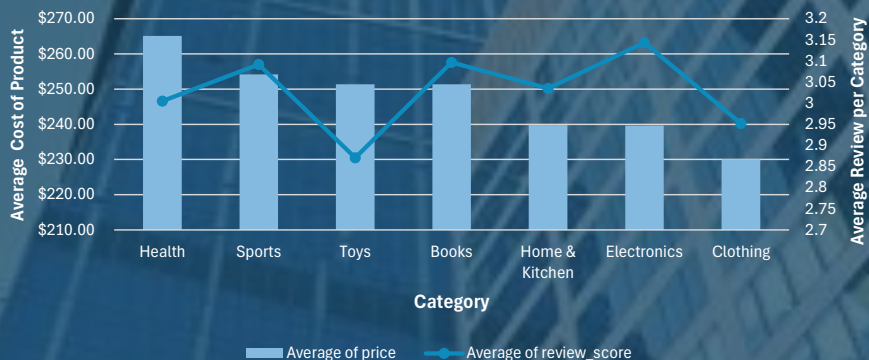
Highest Sales
Month
Oct

Highest Monthly
Sale
\$129M

Average Price by Category



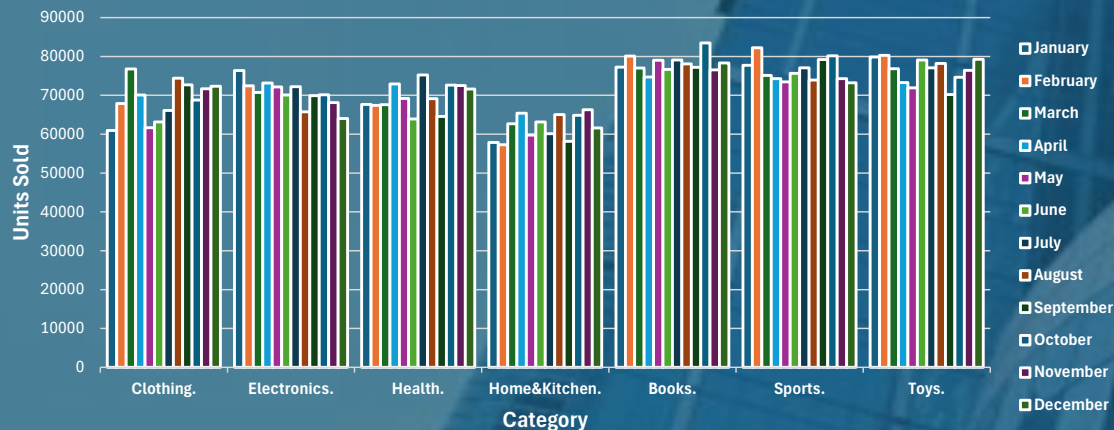
Impact of Average Price on Average Review Score by Product Category



Monthly Sales Revenue



Monthly Units Sold by Category



Total Revenue by Category

