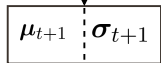



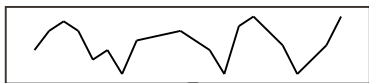


$$\tilde{x}_{t+1} = \mathcal{N}(\mu_{t+1}, \sigma_{t+1}^2)$$

Simple LSTM



$$\tilde{x}_{t+1} = \mathcal{N}(\mu_{t+1}, \sigma_{t+1}^2)$$

Inference model

Generative model