

Fuel Sales Report

Fuel Type

All

1/1/2015

12/31/2015

Best / Worst

Total Revenue

38883K

Total Quantity

1,013.57K

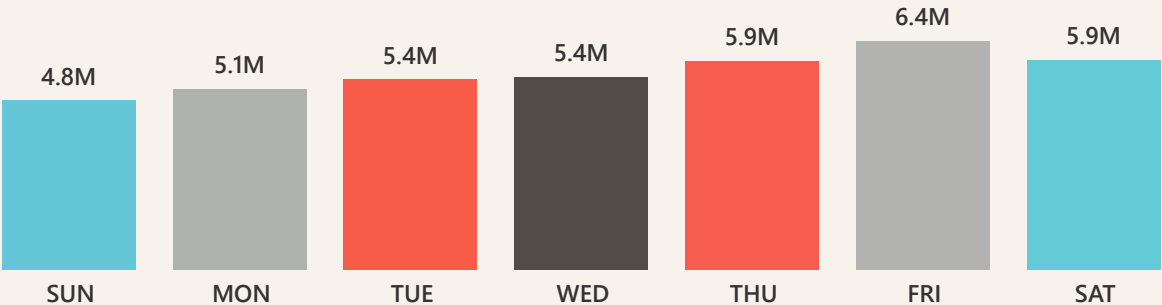
Average Total Price

799.73

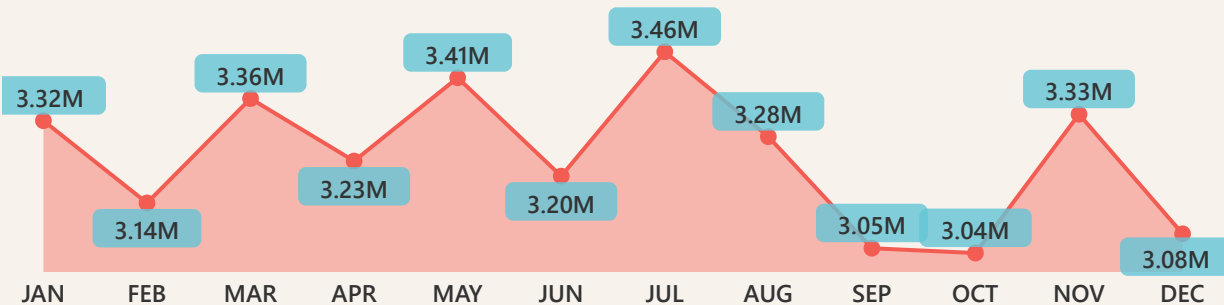
Average Total Quantity

20.85


Daily Trend for Total Sales



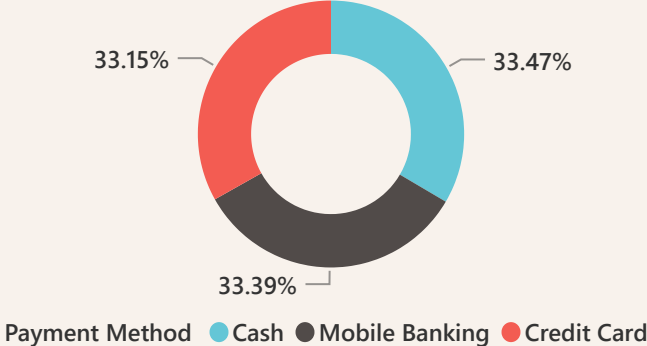
Monthly Trend for Total Sales



Percentage of Sales by Fuel Type



Percentage of Sales by Payment Method



Fuel Sales Report

Fuel Type

All

1/1/2015


12/31/2015

Home

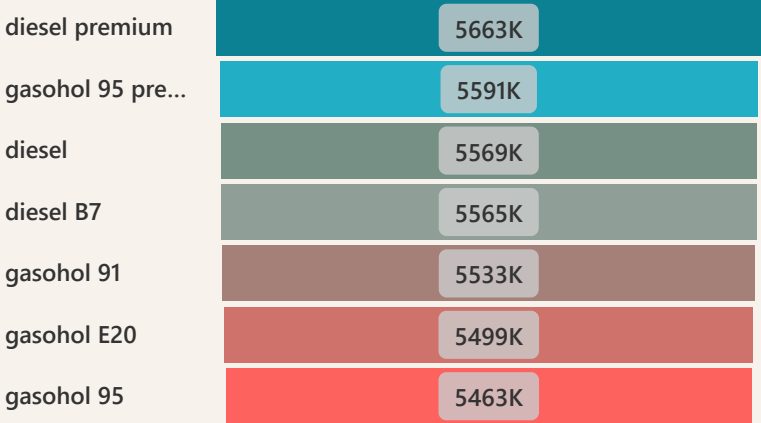
Top 3 Fuel by Revenue



Top 3 Fuel by Quantity



Total Sales by Fuel Type



Bottom 3 Fuel by Revenue



Bottom 3 Fuel by Quantity



Total Quantity by Fuel Type

