

2012

2013

2014

2015

Sales Projection

12.64M

Product Unit / Quantity

3788

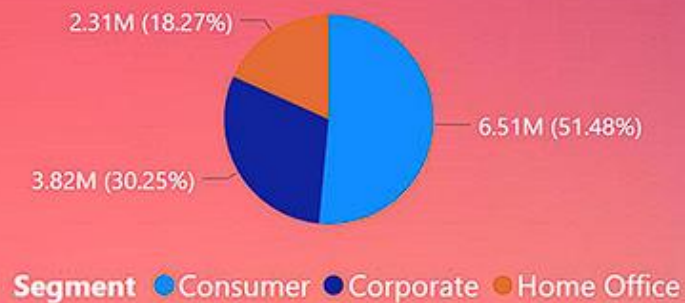
KPI Raiting

178K

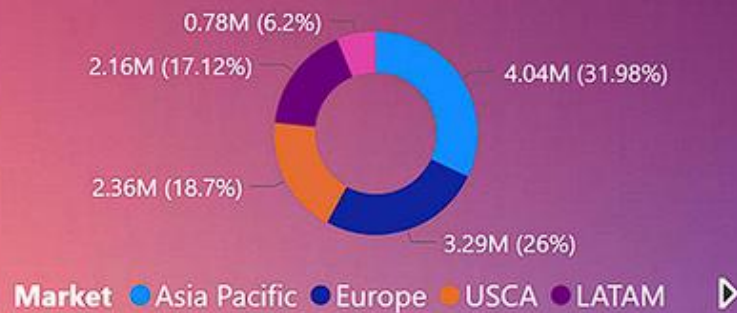
Return

1464

Sales by Segment



Sales by Market



Sales by Region



Sum of Profit by Customer Name



Bottom 5 Profit By Product



Top 5 Profit By Product







Year Wise Sales |Amazon Global Dashboard

2012

2013

2014

2015

Sales Projection

2.26M

Product Unit / Quantity

3022

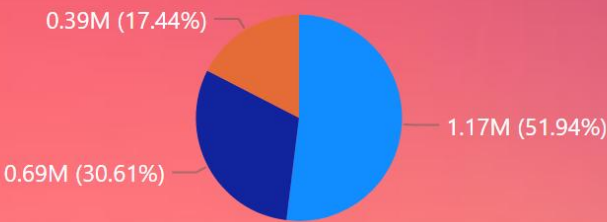
KPI Raiting

31K

Return

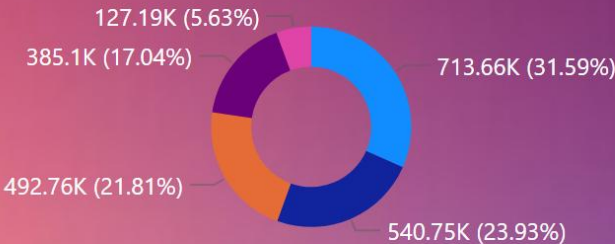
368

Sales by Segment



Segment ● Consumer ● Corporate ● Home Office

Sales by Market



Market ● Asia Pacific ● Europe ● USCA ● LATAM

Sales by Region



Microsoft Bing

© 2025 Microsoft Corporation [Terms](#)

Sum of Profit by Customer Name



Bottom 5 Profit By Product



Top 5 Profit By Product





Year Wise Sales |Amazon Global Dashboard

2012

2013

2014

2015

Sales Projection

2.68M

Product Unit / Quantity

3087

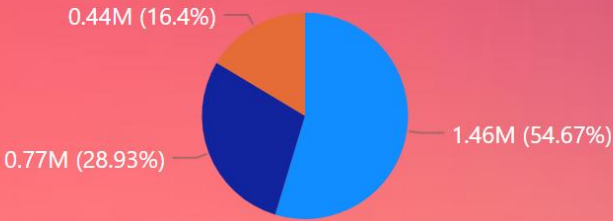
KPI Raiting

38K

Return

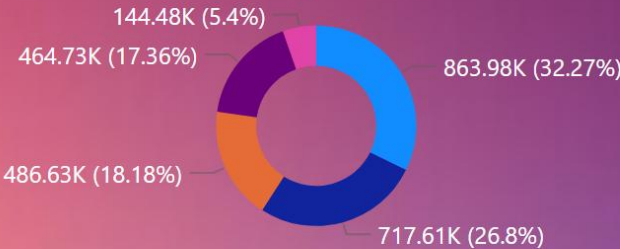
369

Sales by Segment



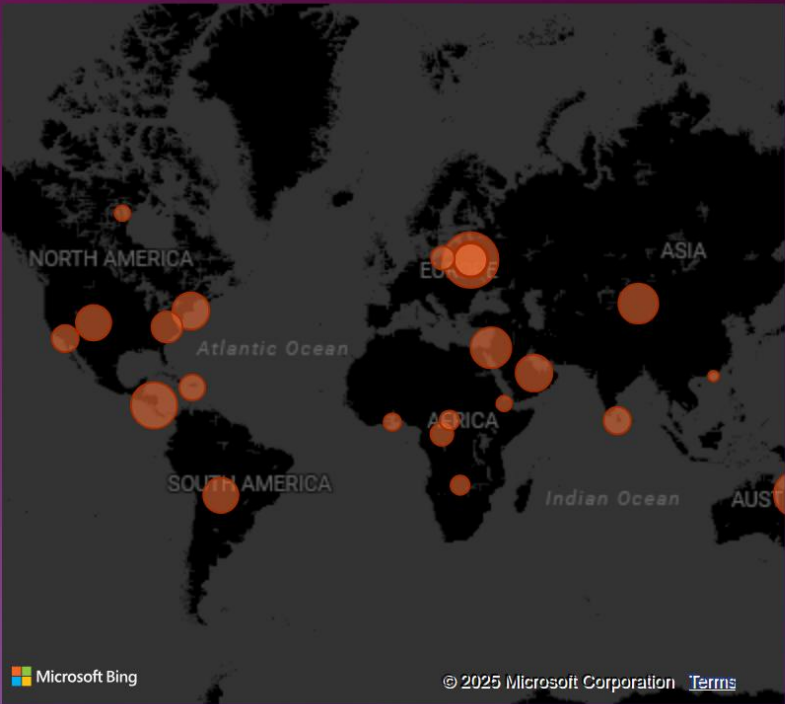
Segment ● Consumer ● Corporate ● Home Office

Sales by Market



Market ● Asia Pacific ● Europe ● USCA ● LATAM

Sales by Region



Microsoft Bing

© 2025 Microsoft Corporation [Terms](#)

Sum of Profit by Customer Name



Bottom 5 Profit By Product



Top 5 Profit By Product







Year Wise Sales |Amazon Global Dashboard

2012

2013

2014

2015

Sales Projection

3.41M

Product Unit / Quantity

3242

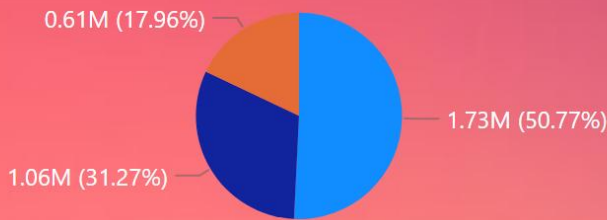
KPI Raiting

48K

Return

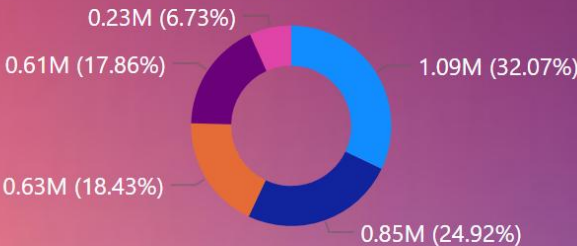
372

Sales by Segment



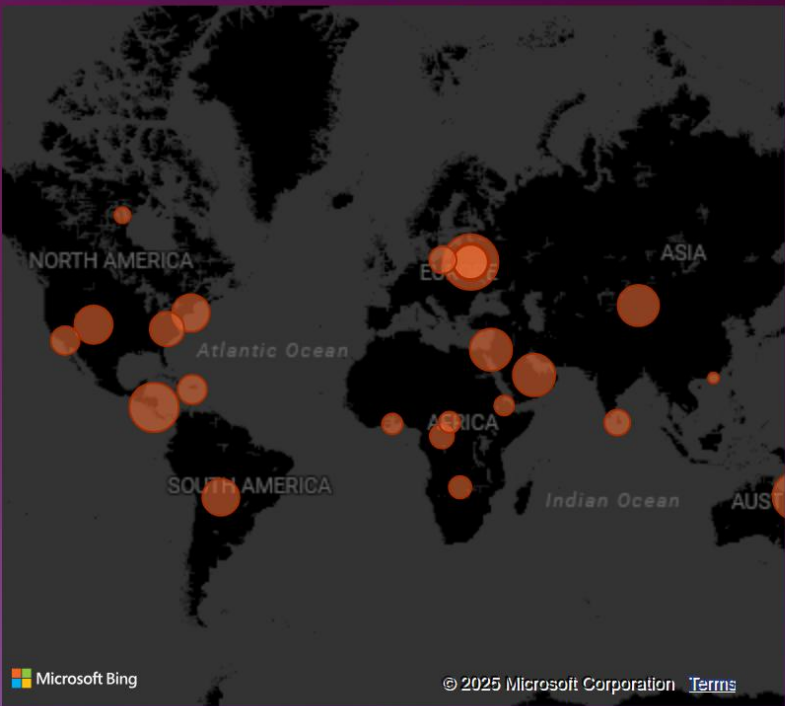
Segment ● Consumer ● Corporate ● Home Office

Sales by Market



Market ● Asia Pacific ● Europe ● USCA ● LATAM

Sales by Region



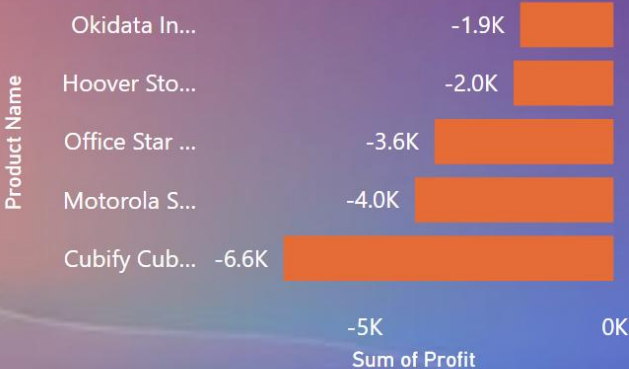
Microsoft Bing

© 2025 Microsoft Corporation [Terms](#)

Sum of Profit by Customer Name



Bottom 5 Profit By Product



Top 5 Profit By Product



2012

2013

2014

2015

Sales Projection

4.30M

Product Unit / Quantity

3418

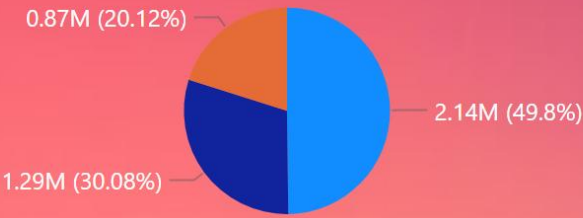
KPI Raiting

61K

Return

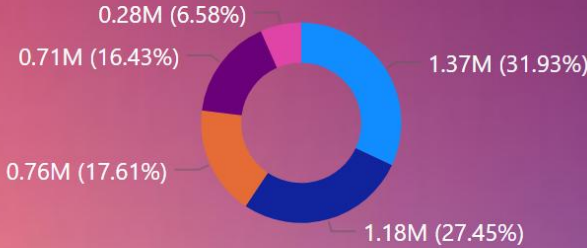
371

Sales by Segment



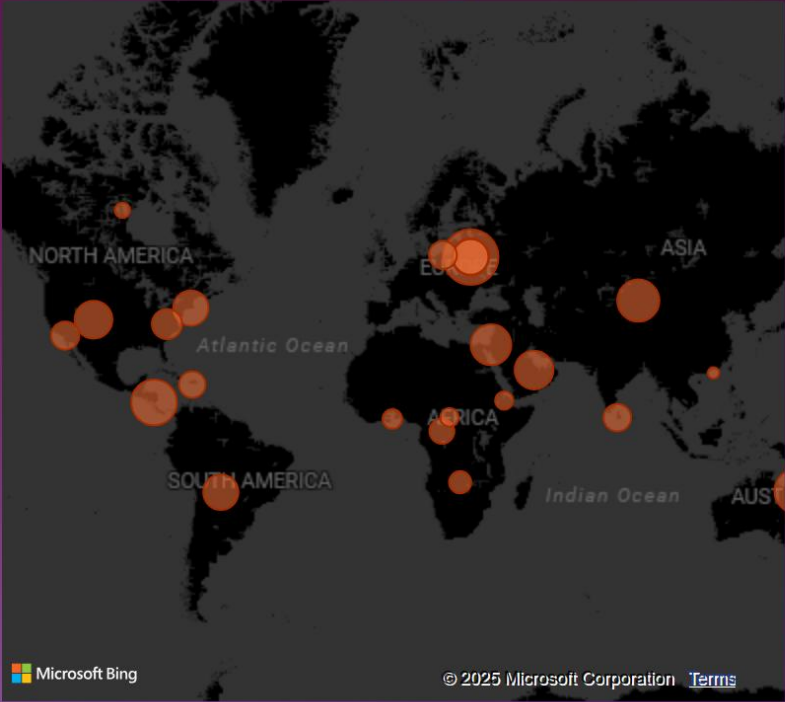
Segment ● Consumer ● Corporate ● Home Office

Sales by Market

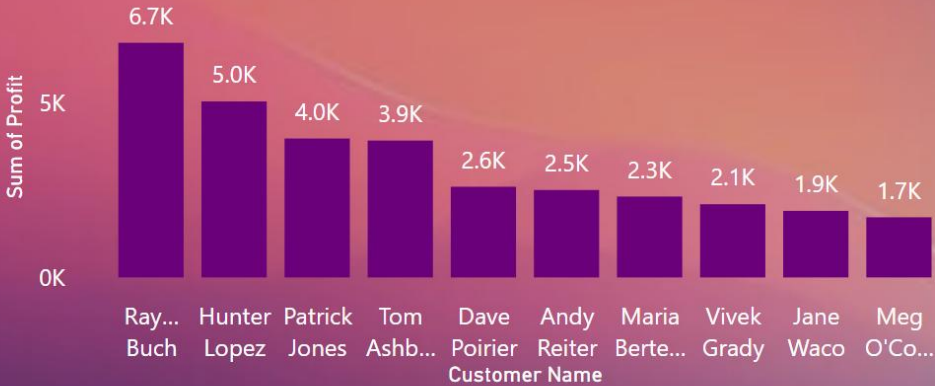


Market ● Asia Pacific ● Europe ● USCA ● LATAM

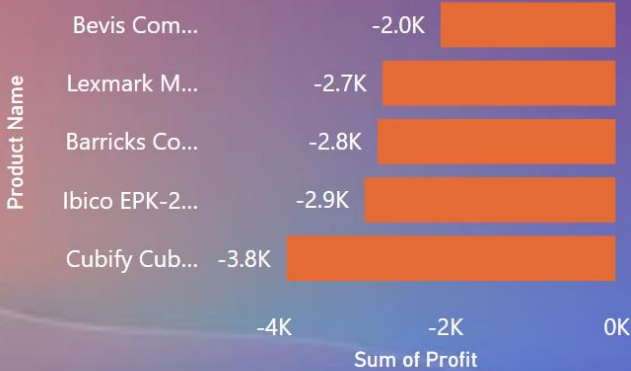
Sales by Region



Sum of Profit by Customer Name



Bottom 5 Profit By Product



Top 5 Profit By Product

