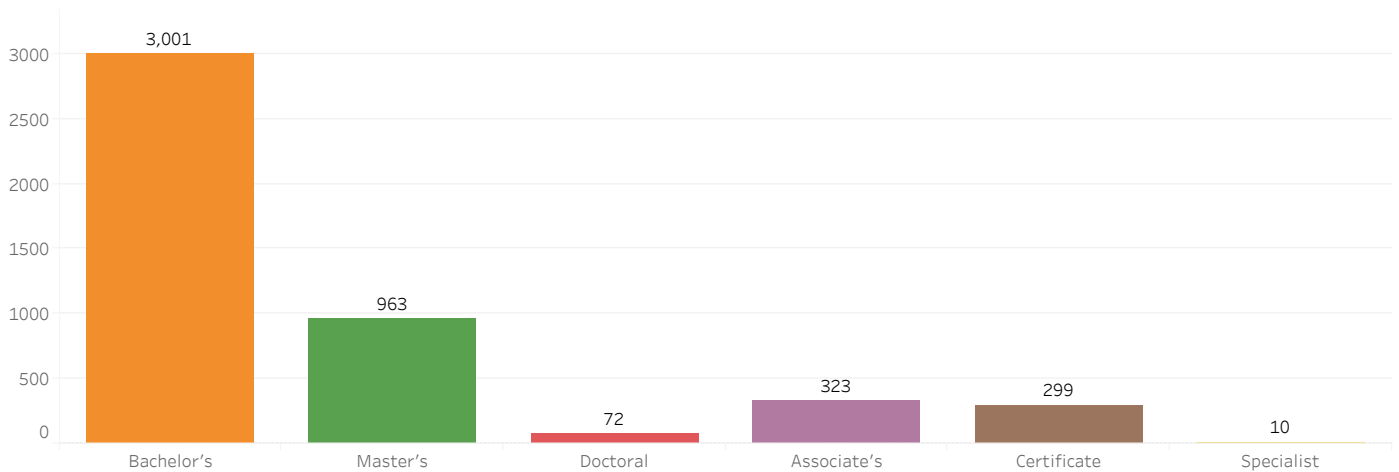


## Degrees and Majors Awarded | Degrees Awarded

4,668 degrees and certificates awarded in FY: 2020-21

Fiscal Year 2020-21



## Degree Recipients by IPEDS Race/Ethnicity\* and Sex

	Female	Male	Total
American Indian or Alaska..	0.1%	0.1%	0.2%
Asian	0.7%	0.4%	1.1%
Black or African American	3.5%	2.3%	5.8%
Hispanic or or Latinx	2.6%	1.5%	4.2%
International	1.4%	2.4%	3.7%
Native Hawaiian or Other ..	0.1%	0.0%	0.1%
Not Reported	1.1%	0.9%	1.9%
Two or more races	1.6%	1.0%	2.6%
White	50.4%	29.9%	80.4%
Total	61.4%	38.6%	100.0%

Degrees  
Awarded

Degree Trends

Top Majors

Majors  
Awarded

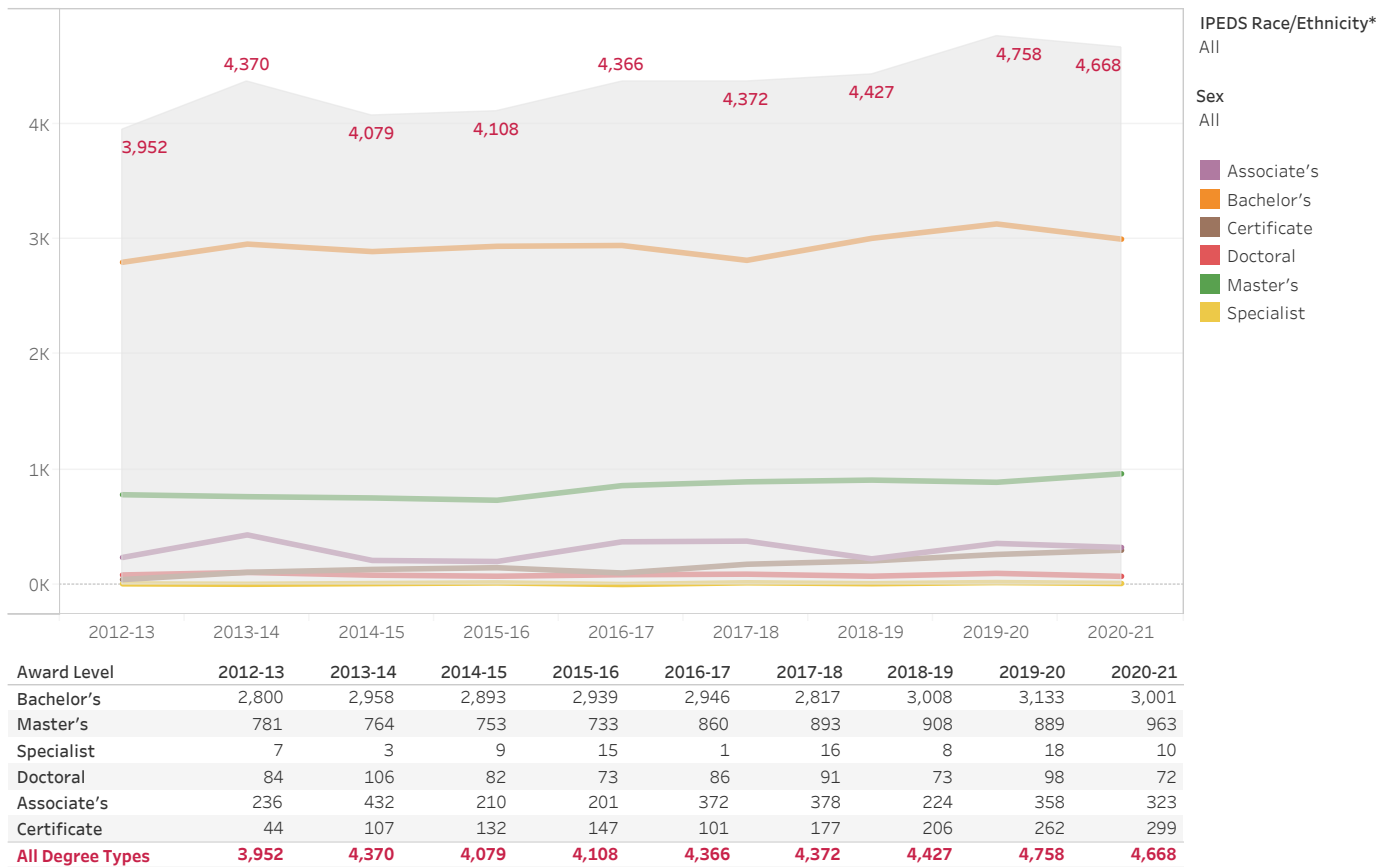
Difference

Explanations



Transforming data for strategic decision making

## Degrees and Majors Awarded | Degrees Trends



Create \* Innovate \* Discover

Degrees  
Awarded

Degree Trends

Top Majors

Majors  
Awarded

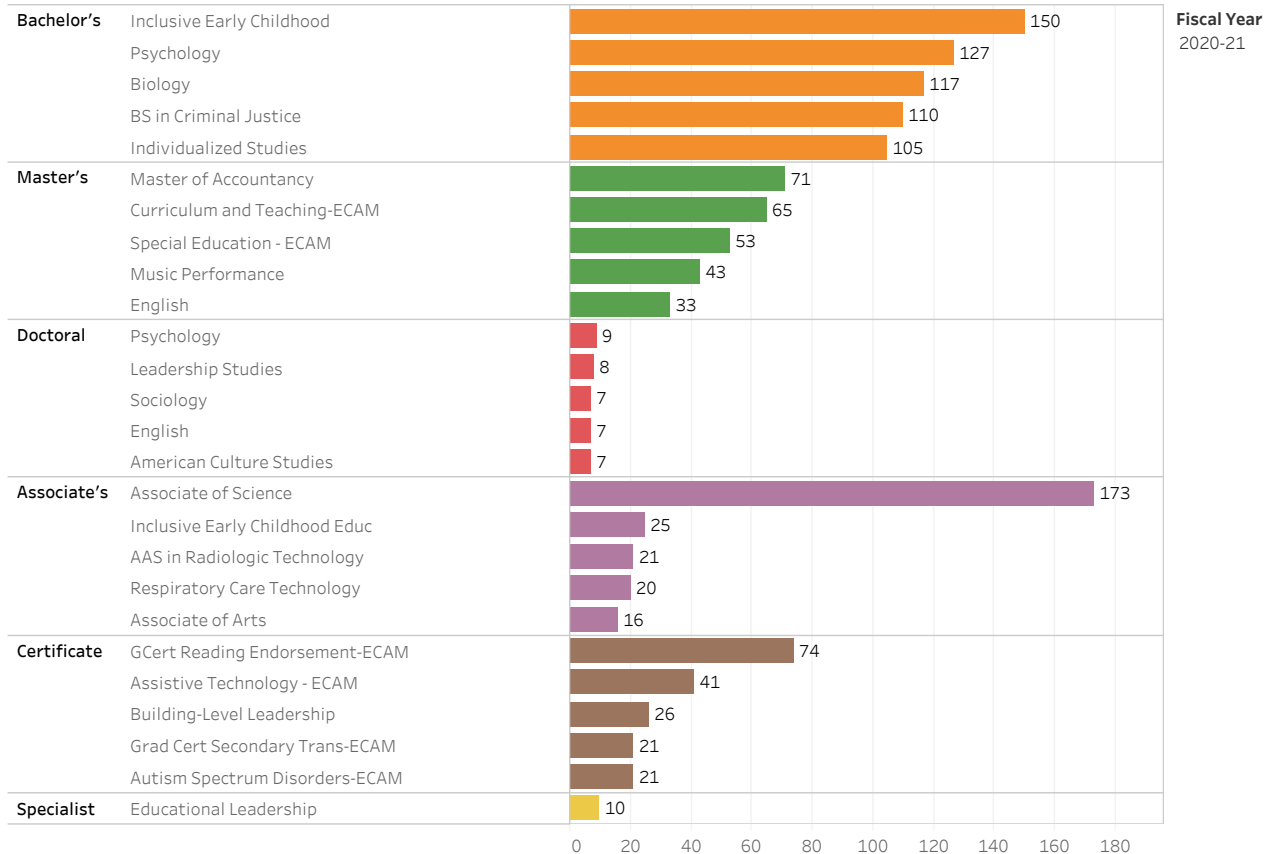
Difference

Explanations



Transforming data for strategic decision making

## Degrees and Majors Awarded | Top 5 Majors Awarded



Create \* Innovate \* Discover

Degrees  
Awarded

Degree Trends

Top Majors

Majors  
Awarded

Difference

Explanations



## Degrees and Majors Awarded | Majors Awarded

DEPARTMENT	ACAD_PLAN	ACAD_PLAN_DESCR	CIP_CO..	Bachelor's	Master's	Specialist	Doctoral	Associat..	Certifica..	Fiscal Year
<b>Total Majors Awarded</b>				3,271	889	18	98	341	262	2019-20
Accounting and IS	ACCT-BSBA	Accounting	52.0301	113						College All
	ISAC-BSBA	Info Sys Auditing & Control	11.0401	3						
	MACC	Master of Accountancy	52.0399		56					
Accounting and..	ACT-AABBMT	Accounting	52.0302					1		
Africana Studies	AFRS-BA	Africana Studies	05.0101	1						
Applied Sciences	AASDMS	AAS in Diagnostic Medical Sono	51.0910					5		
	AASRADT	AAS in Radiologic Technology	51.0907					8		
	AS	Associate of Science	24.0101					173		
	ATS	Associate of Technical Study	15.9999					55		
	CNS-AABCST	Computer Networking Specialist	15.1202					6		
	RCT-AASRCT	Respiratory Care Technology	51.0908					10		
Applied Statistics	ANALY-BSBA	Busn Analytics & Intelligence	52.1299	39						
	ASASOR-MS	Applied Statistics (ASOR)	27.0601		12					
	MSA	Master of Science in Analytics	30.7101		17					
Arch/ Environmental ..	AEDSBSARCH	Arch/Environmental Desn Stds	04.0401	31						
	MARCH	Master of Architecture	04.0201		7					
Art	2DSTD-BFA	Two-Dimensional Studies	50.0702	1						
	3DSTD-BFA	Three-Dimensional Studies	50.0702	4						
	ART-BA	Art	50.0702	11						
	ART-MA	Art	50.0401		2					
	ART-MFA	Art	50.0401		3					
	ARTED-BFA	Art Education	50.0702	14						
	ARTED-MA	Art Education	50.0401		5					
	ARTH-BA	Art History	50.0703	1						
	DIGART-BFA	Digital Arts	50.0102	25						
	GRPHD-BFA	Graphic Design	50.0409	28						
	STUDIO-BFA	Studio	50.0702	21						
Biological Sciences	BIOL-BA	Biology	26.0101	14						
	BIOL-BS	Biology	26.0101	113						

Create \* Innovate \* Discover

Degrees  
Awarded

Degree Trends

Top Majors

Majors  
Awarded

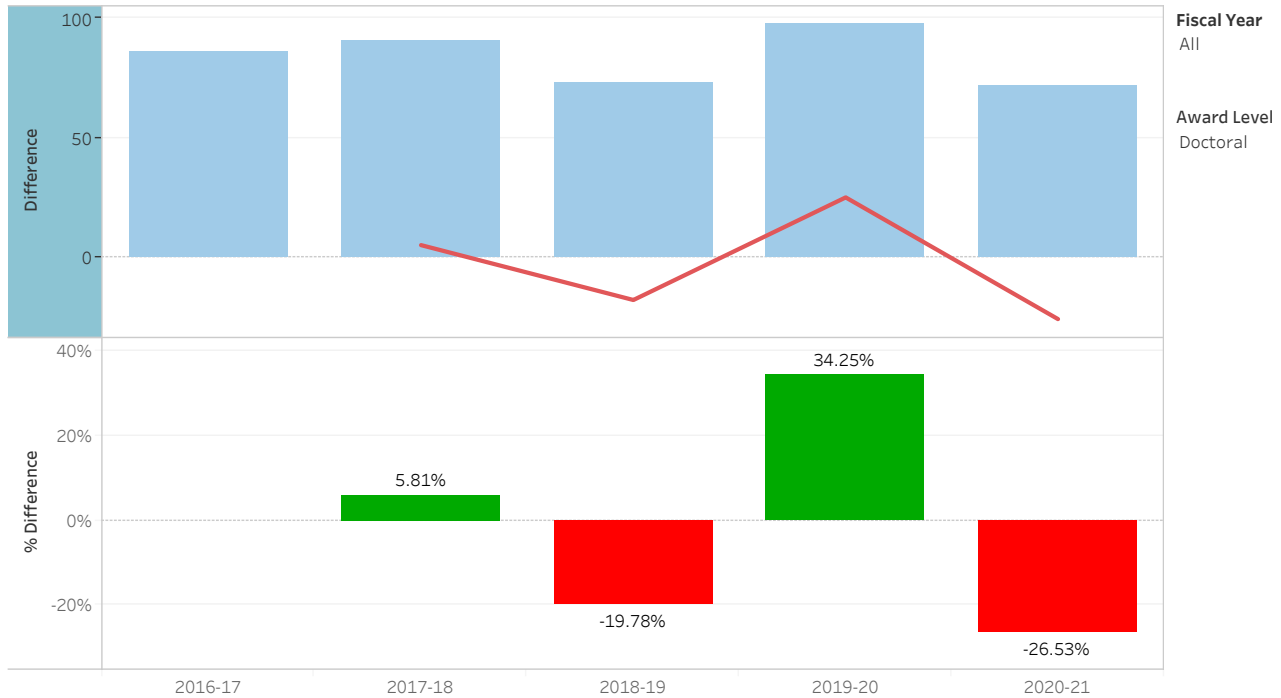
Difference

Explanations

**BGSU.** Office of  
Institutional Research

Transforming data for strategic decision making

## Degrees and Majors Awarded | Difference



		Total count	Difference	% Difference
2016-17	Doctoral	86		
2017-18	Doctoral	91	5.0	5.8%
2018-19	Doctoral	73	-18.0	-19.8%
2019-20	Doctoral	98	25.0	34.2%
2020-21	Doctoral	72	-26.0	-26.5%

Create \* Innovate \* Discover

Degrees  
Awarded

Degree Trends

Top Majors

Majors  
Awarded

Difference

Explanations



## Degrees and Majors Awarded | Explanations

### Footnotes for Degrees Awarded and Degree Trends

Degree awarded include only primary majors, whereas Top Majors and Majors Awarded capture all majors completed.

The number of certificates includes Post-Masters Certificate, Postbaccalaureate Certificate, and Postsecondary award of less than one academic year.

### Degrees and Majors Awarded

Defined based on IPEDS. For the complete IPEDS glossary, please visit the following link:

<https://surveys.nces.ed.gov/ipeds/VisGlossaryAll.aspx?>

### \*IPEDSRace/Ethnicity

Data may be broken out by IPEDS race/ethnicity, which is a reporting construct developed by the Department of Education that allows for easy comparison with other institutions of higher education. More information is available at this link:

<https://nces.ed.gov/ipeds/report-your-data/race-ethnicity-definitions>.

IPEDS race/ethnicity is a self-identified value captured in the BGSU PeopleSoft System.

In this workbook, the official IPEDS race/ethnicity reporting category of 'non-resident alien' has been re-categorized as 'International' and 'unknown' has been re-categorized as 'not reported'.

### Footnotes for Top Majors and Majors Awarded

The major descriptions rollup to the official Classification of Instructional Programs (CIP) codes which provide a taxonomic scheme that supports the accurate tracking and reporting of fields of study for the National Center for Education Statistics (NCES).

The number of certificates includes Post-Masters Certificate, Postbaccalaureate Certificate, and Postsecondary award of less than one academic year.

Data sourced from BGSU Degrees Tables

Create \* Innovate \* Discover