

HR INSIGHTS & TRENDS

Department

Human Resources

Research & Develo...

Sales

Count of Employee

1416

Attrition

229

Attrition Rate

16.2%

Avg Age

37

Avg Salary

6.5K

Avg Years

7.0

Attrition Analysis by Gender

Male

Female

136

76

JobRole

1

2

3

4

Total

Healthcare Representative

2

2

1

4

9

Human Resources

5

2

3

2

12

Laboratory Technician

18

8

21

13

60

Manager

1

2

1

1

5

Manufacturing Director

2

2

3

2

9

Research Director

0

1

1

0

2

Research Scientist

11

10

14

9

44

Total

62

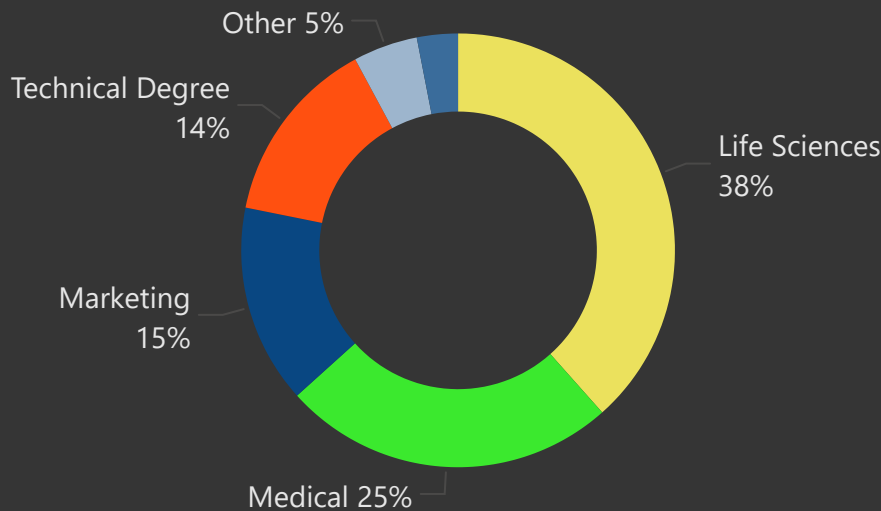
46

71


50

229

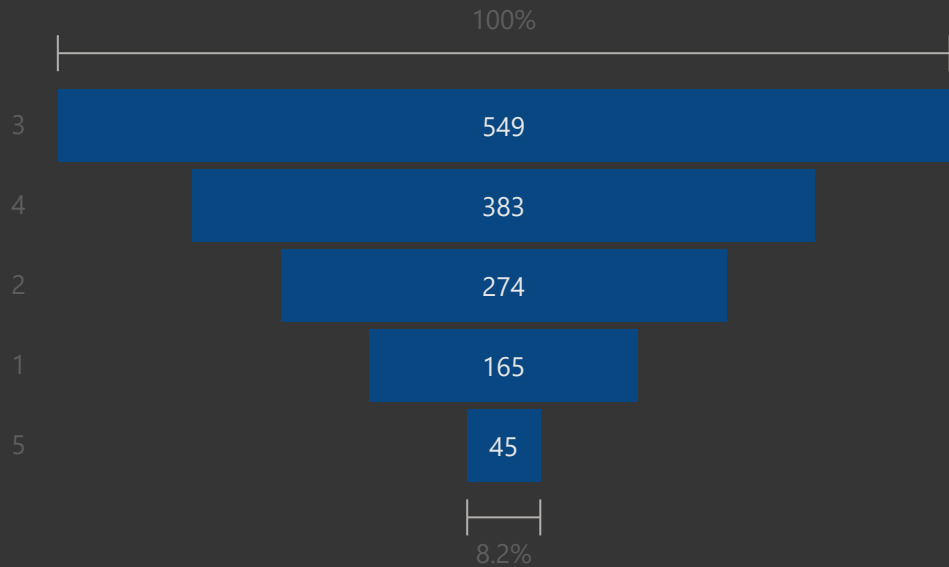
Attrition Trends Across Education Fields



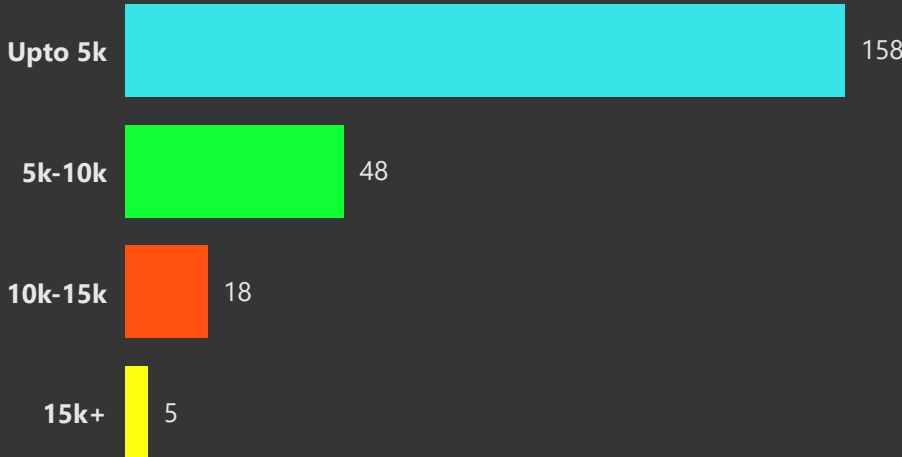
Attrition Analysis by Age Group



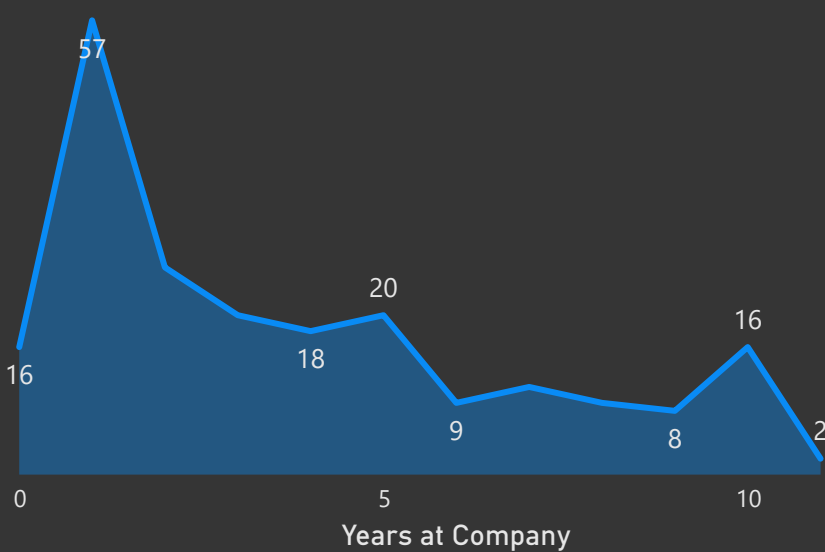
Education Demographics across Department



Attrition Analysis by Salary Slab



Employee Attrition Trends Over Years of Service



Attrition by Job Role

