

Segmentation Report (Auto-generated)

Created: 2026-01-17 21:55:51

Predictions root: C:\Users\PC-8783213\Desktop\PHD\DrJoan\PartTimeapplication\JCM2026-Non-Perfusion-Segmentation\predictions

Fold status:

swinunetr_fold0: overlays=3 masks=5 roc=yes pr=yes

swinunetr_fold1: overlays=0 masks=0 roc=no pr=no

swinunetr_fold2: overlays=0 masks=0 roc=no pr=no

swinunetr_fold3: overlays=0 masks=0 roc=no pr=no

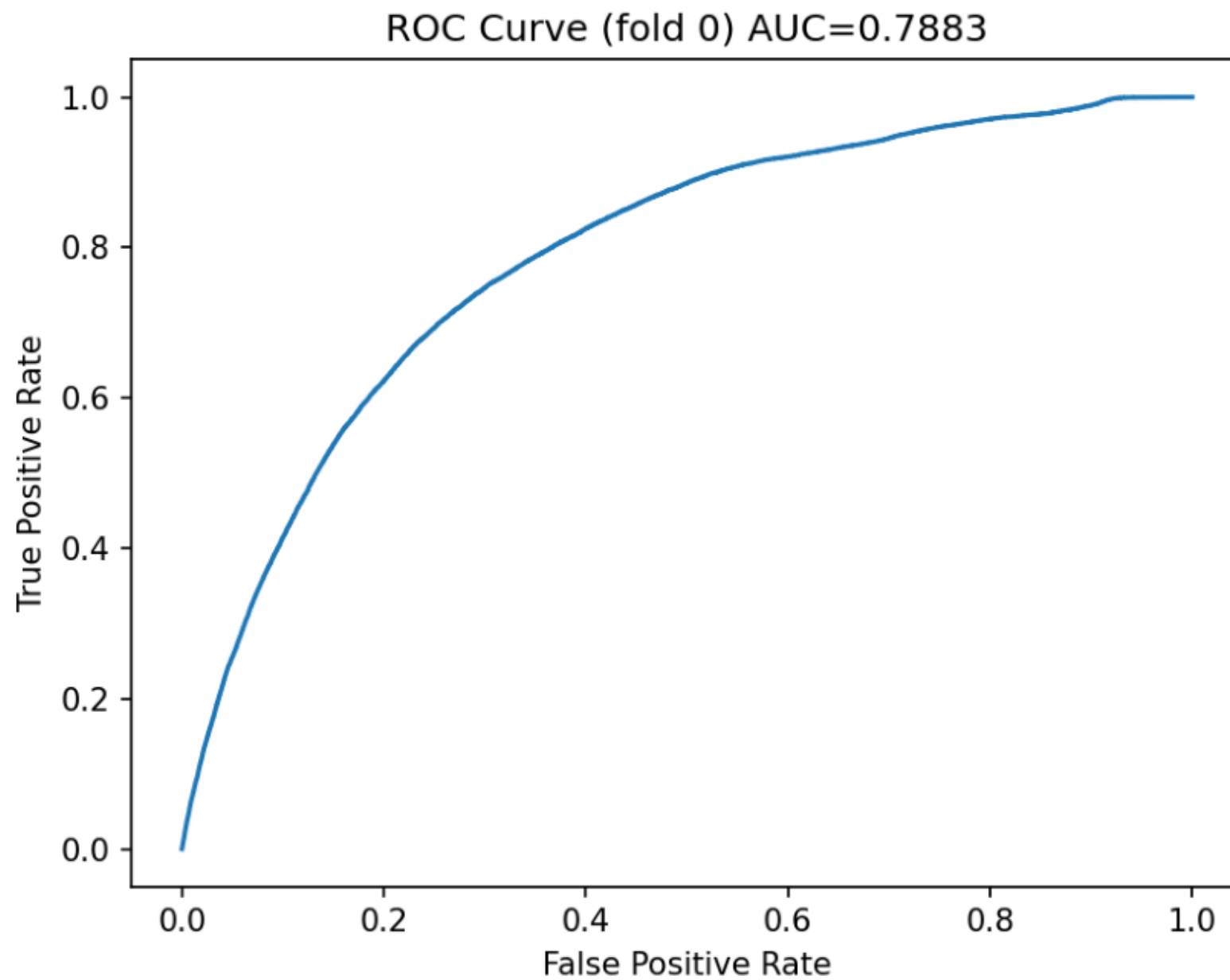
swinunetr_fold4: overlays=0 masks=0 roc=no pr=no

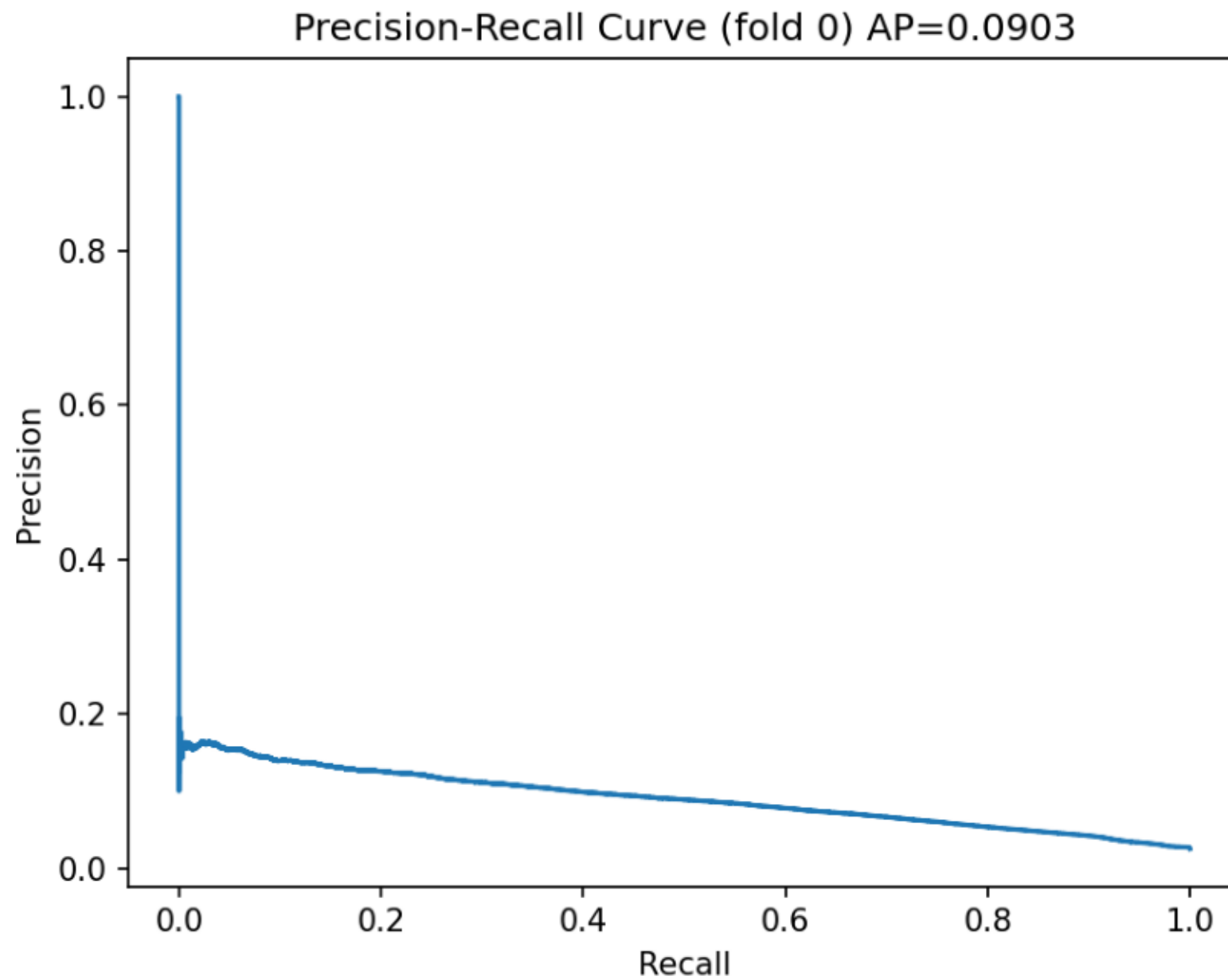
Tip: If folds 1-4 show missing predictions, run:

python main.py --mode train --fold 1

python main.py --mode infer --fold 1

... repeat for folds 2,3,4






swinunetr_fold0 — Overlays (showing up to 12)


01.png



10.png



12.png



swinunetr_fold1 — ROC Curve

Missing: ./predictions\swinunetr_fold1\roc_curve.png

swinunetr_fold1 — PR Curve

Missing: ./predictions\swinunetr_fold1\pr_curve.png

swinunetr_fold1 — Overlays (showing up to 12)

No images found.

swinunetr_fold2 — ROC Curve

Missing: ./predictions\swinunetr_fold2\roc_curve.png

swinunetr_fold2 — PR Curve

Missing: ./predictions\swinunetr_fold2\pr_curve.png

swinunetr_fold2 — Overlays (showing up to 12)

No images found.

swinunetr_fold3 — ROC Curve

Missing: ./predictions\swinunetr_fold3\roc_curve.png

swinunetr_fold3 — PR Curve

Missing: ./predictions\swinunetr_fold3\pr_curve.png

swinunetr_fold3 — Overlays (showing up to 12)

No images found.

swinunetr_fold4 — ROC Curve

Missing: ./predictions\swinunetr_fold4\roc_curve.png

swinunetr_fold4 — PR Curve

Missing: ./predictions\swinunetr_fold4\pr_curve.png

swinunetr_fold4 — Overlays (showing up to 12)

No images found.