


# Emergency Service Product

---

## Customer Details view

0nf

**Customer** (  **CustomerNumber** , FirstName, LastName, Address, City, Province, PostalCode, HomePhone)

1nf -3nf


*No changes*

ERD


T000: **Image Here**

## Customer Orders View

0 normal form

**Order** (  **OrderNumber** , CustomerNumber, FirstName, LastName, Address, City, Province, PostalCode, Phone, Date {ItemNumber, Description, Quantity, CurrentPrice, SellingPrice, Amount}, Subtotal, GST, Total)

1NF

**Order** (CustomerNumber, FirstName, LastName, Address, City, PostalCode, Phone, Date,  **OrderNumber** , Subtotal, GST, total)

**OrderDetail** (   **OrderNumber**  **itemNumber** , Description, Quantity, CurrentPrice, SellingPrice, Amount)

2nf

---

## Legend

This legend is a guide to reading and interpreting the table listings under 0NF through 3NF.

- **TableName:**
  - Table names will be bolded and end with a colon. (e.g.: **\*\*TableName:\*\***)
- (Column, Names)
  - Column names for a table will be enclosed in (rounded parenthesis) (e.g.: <span class="md">All, Attributes</span>).
- **PrimaryKeyFields**
  - Primary key fields will be bold and inside a box. (e.g.: <b class="pk">PrimaryKeyFields</b>)
- *ForeignKeyFields*
  - Foreign key fields will be italicized and underlined. (e.g.: <i class="fk">ForeignKeyFields</i>)

- Foreign key fields will be a wavy underline in italic and green. (e.g.: `<u class="fk">ForeignKeyFields</u>`)
- **{Repeating Groups}**
  - Groups of repeating fields will be identified in ONF stage, and will be enclosed in orange curly braces. (e.g.: `<b class="rg">Repeating, Group, Fields</b>`)

---

***Your solution here***

---