



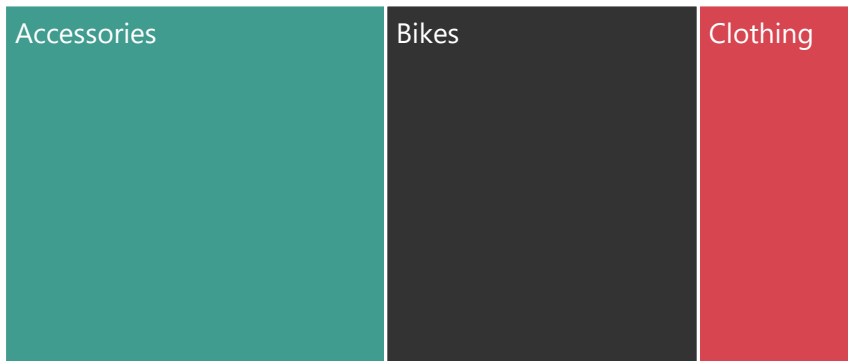
1/1/2016



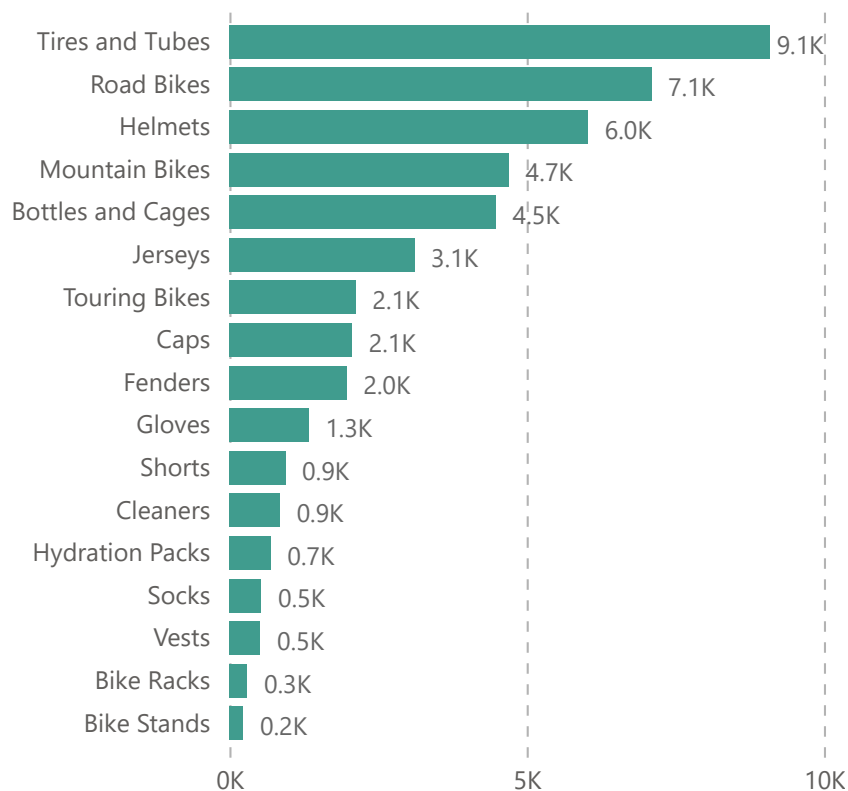
6/30/2017



Total Orders by Category



Total Orders by Subcategory



ProductName	Total Orders	Return Rate
Water Bottle - 30 oz.	3,983	1.95%
Patch Kit/8 Patches	2,952	1.61%
Mountain Tire Tube	2,846	1.64%
Road Tire Tube	2,173	1.55%
Sport-100 Helmet, Red	2,099	3.33%
AWC Logo Cap	2,062	1.11%
Sport-100 Helmet, Blue	1,995	3.31%
Fender Set - Mountain	1,975	1.36%
Sport-100 Helmet, Black	1,940	2.68%
Mountain Bottle Cage	1,896	2.02%
Road Bottle Cage	1,668	1.68%
Touring Tire Tube	1,364	1.64%
HL Mountain Tire	1,305	3.75%
ML Mountain Tire	1,059	1.32%
LL Road Tire	957	2.26%
ML Road Tire	868	1.51%
Touring Tire	863	1.22%
Bike Wash - Dissolver	850	1.47%
HL Road Tire	795	3.52%
LL Mountain Tire	788	2.50%
Hydration Pack - 70 oz.	695	3.60%
Mountain-200 Black, 46	606	2.97%
Mountain-200 Black, 42	602	3.49%
Mountain-200 Silver, 38	586	2.90%
Mountain-200 Silver, 46	571	2.10%
Mountain-200 Black, 38	569	2.64%
Mountain-200 Silver, 42	547	2.74%
Total	25,164	2.17%

View Product Detail



Monthly Revenue

\$1.83M

Goal: 1.77M (+3.31%)

Monthly Orders

2,146

Goal: 2165 (-0.88%)

Monthly Returns

166

Goal: 169 (+1.78%)

Top Product (Orders)

Water Bottle - 30 oz.

Top Product (Profit)

Mountain-200 Black, 46

Select all

Europe

North America

Pacific



Microsoft Bing

© 2022 TomTom, © 2022 Microsoft Corporation, © OpenStreetMap

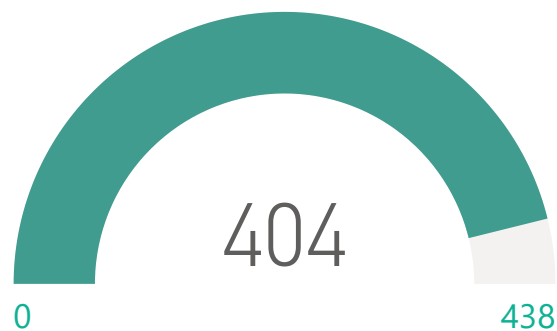


Water Bottle - 30 oz.

Price Adjustment (%)

0.00

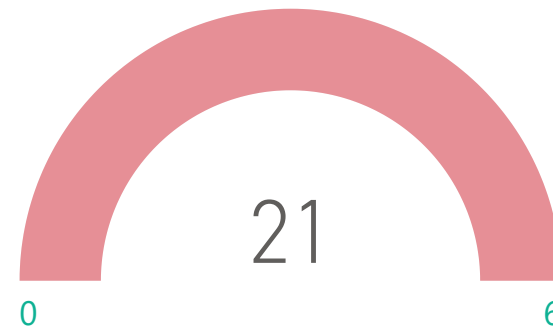
Current Month Orders vs Target



Current Month Revenue vs Target



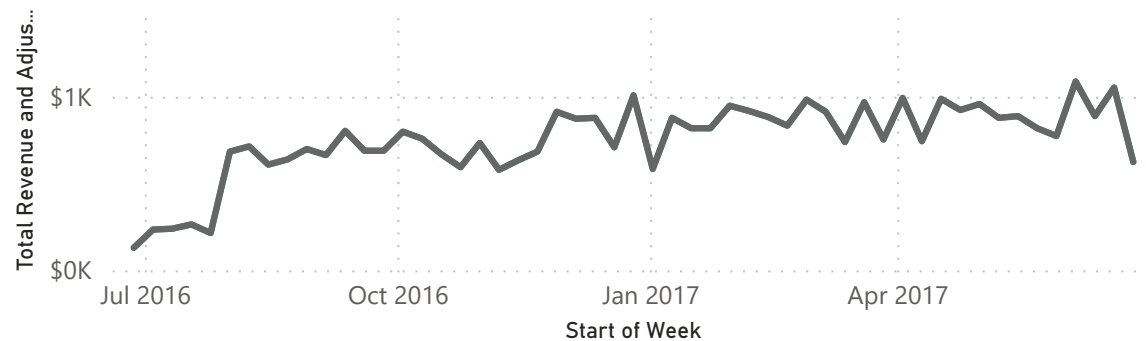
Current Month Return vs Prev Month



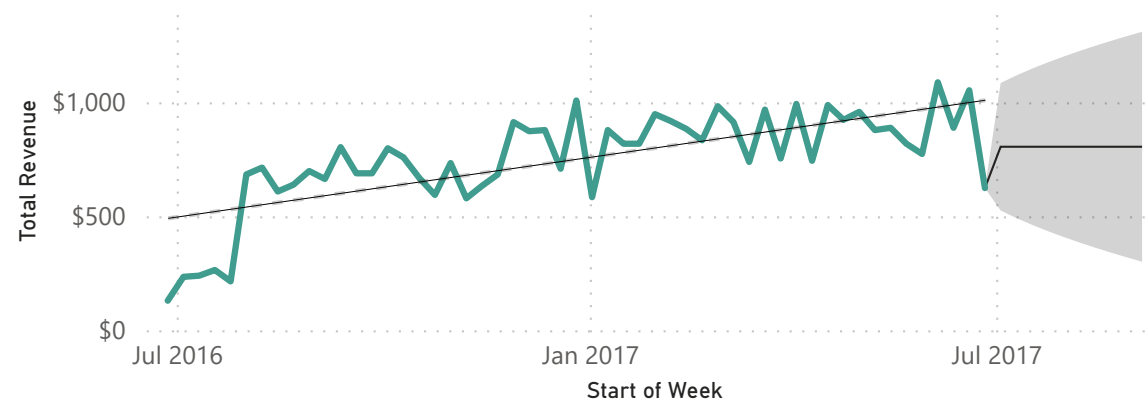
\$4.99
Avg Retail Price
\$4.99
Adjusted Price

Weekly Revenue

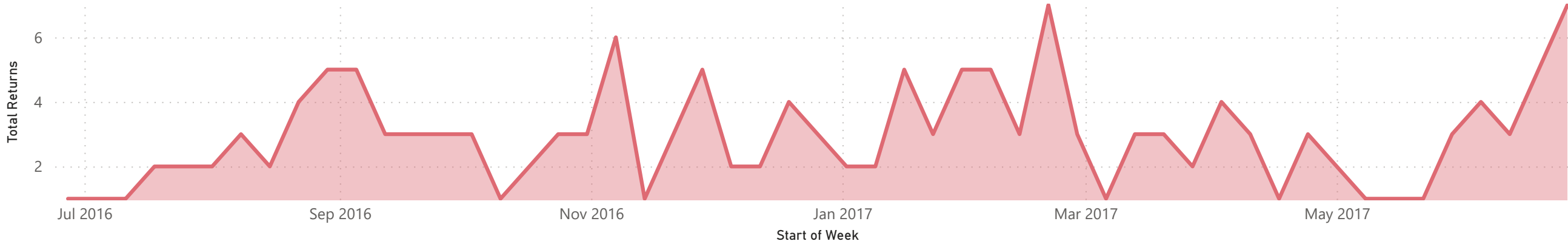
● Total Revenue ● Adjusted Revenue



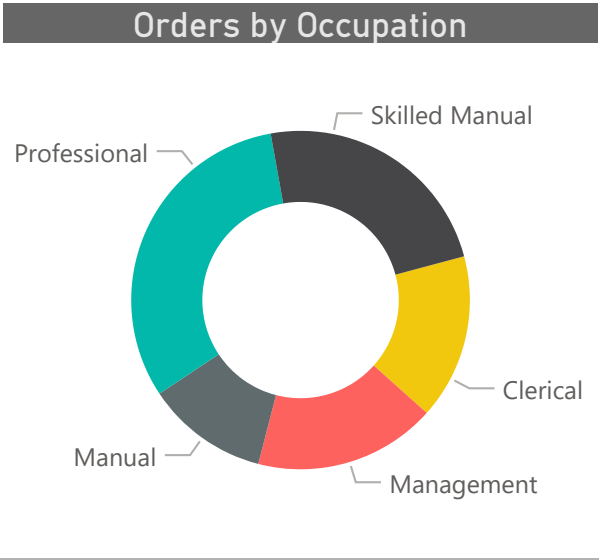
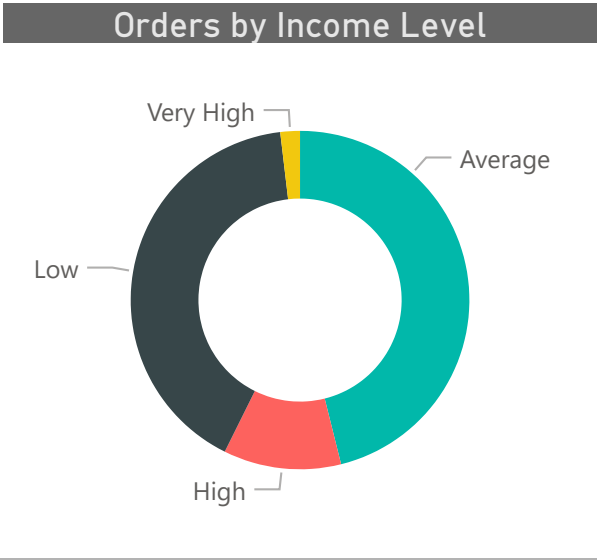
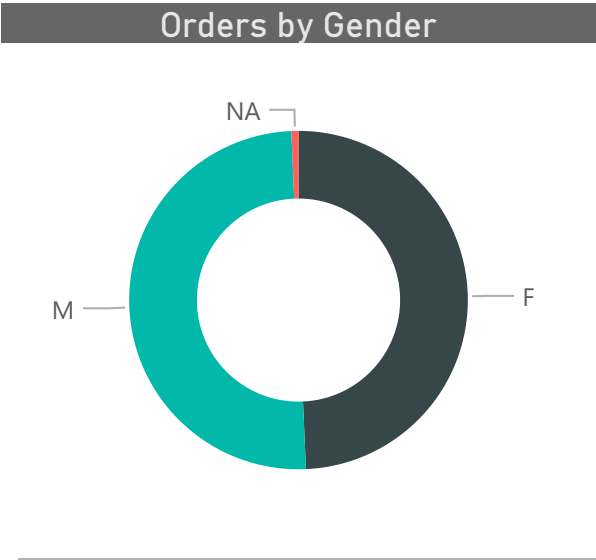
Weekly Revenue



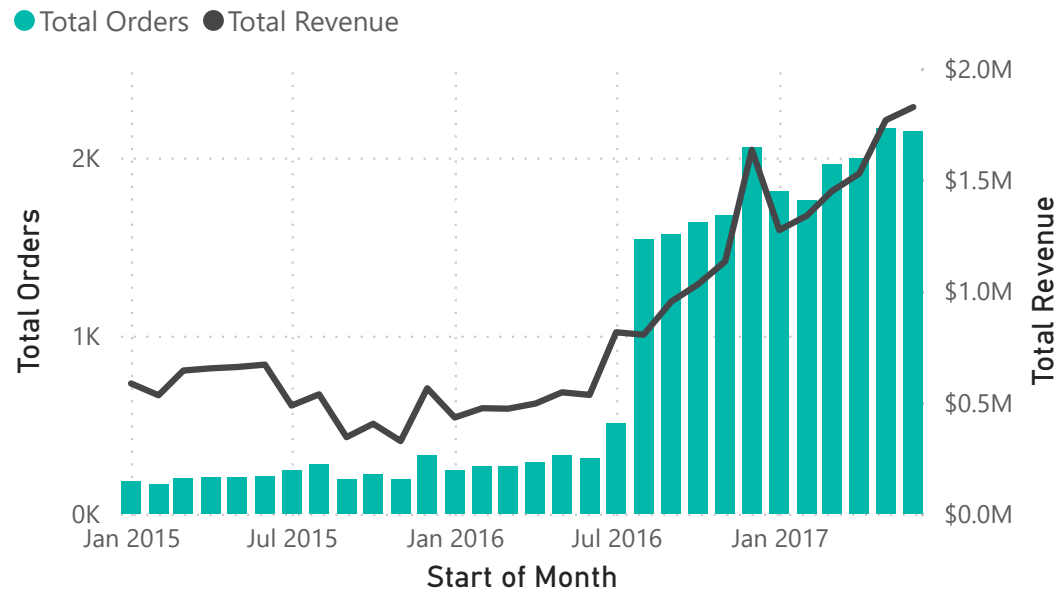
Weekly Return Volume



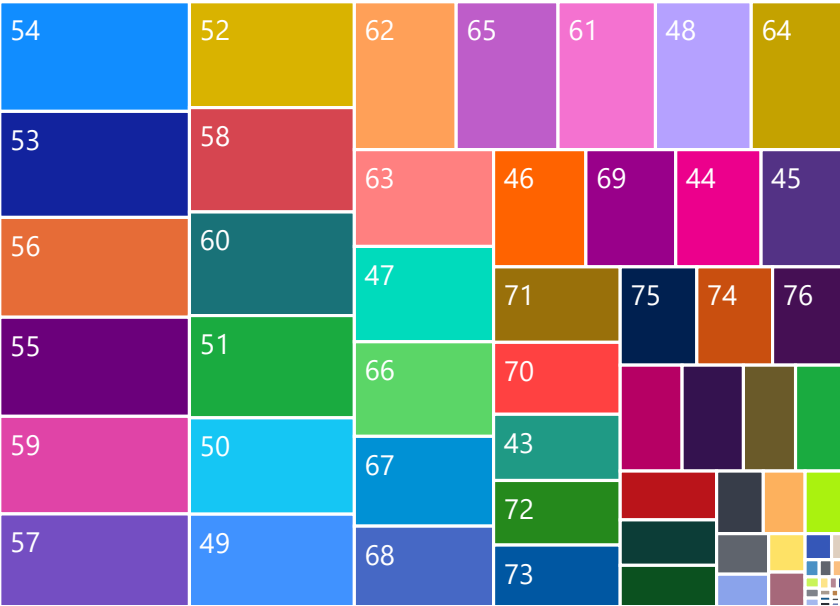
FullName	Total Orders	Total Revenue
Mr. Maurice Shan	6	\$12,407.95
Mrs. Janet Munoz	6	\$12,015.39
Mrs. Lisa Cai	7	\$11,330.44
Mrs. Lacey Zheng	7	\$11,085.74
Mr. Jordan Turner	7	\$11,022.38
Mr. Franklin Xu	6	\$10,863.44
Mr. Larry Munoz	7	\$10,852.04
Mrs. Kate Anand	4	\$10,436.51
Mr. Larry Vazquez	4	\$10,394.98
Mrs. Ariana Gray	6	\$10,391.42
Mr. Clarence Gao	4	\$10,331.73
Mr. Aaron Wright	4	\$10,329.22
Mr. Ethan Bryant	4	\$10,308.52
Mr. Marco Lopez	6	\$10,289.68
Mrs. Bonnie Nath	4	\$10,282.91
Mr. Ricky Vazquez	4	\$10,165.92
Mr. Clarence Anand	4	\$10,065.01
Mrs. Deanna Perez	4	\$9,761.59
Mrs. Desiree Dominguez	4	\$9,717.63
Mrs. Jasmine Stewart	4	\$9,716.98
Mrs. Sydney Bryant	4	\$9,706.89
Mr. Bryant Garcia	4	\$9,687.36
Mrs. Cindy Patel	4	\$9,668.02
Mrs. Amy Sun	4	\$9,534.15
Mr. Willie Xu	5	\$9,424.97
Mrs. Katrina Tang	4	\$9,302.58
Mrs. Margaret He	4	\$9,266.74
Mrs. Kaitlyn Henderson	4	\$9,258.92
Mrs. Nichole Nara	4	\$9,234.66
Mr. Randall Dominguez	4	\$9,210.36
Mrs. Rosa Hu	4	\$9,201.20
Adriana Gonzalez	4	\$9,195.69
Mrs. Gabriella Collins	4	\$9,184.02
Mrs. Dominique Prasad	6	\$9,180.93
Mr. D. C. G.	4	\$9,166.18
Total	373	\$885,306.56



Orders and Revenue by Month



Total Orders by Current Age



Top Customer

Mr. Maurice Shan


Customer Orders

6

Customer Revenue

\$12.41K

Executive Summary →

 Help Q&A understand people better by adding synonyms.

Add synonyms now



 Ask a question about your data



Try one of these to get started

what is the total cost by
SKU category

what is the total orders
by SKU category

what is the total profit by
SKU category

what is the total revenue
by SKU category

what is the total orders
by occupation

what is the total profit by
quantity type

Show all suggestions