



# Regalith marble





Section one : Our products

Section two : Marble tiles in place

Section three : Definitions







## Section one



Sinia pearl limestone  
hond tumbled



Sinia pearl limestone  
hond tumbled



Sinia pearl limestone  
Acide washing  
tumbled



Sinia pearl limestone  
Acide washing  
tumbled



Sinia pearl limestone  
Acide washing  
tumbled



Sinia pearl limestone  
Acid washing







Sinia pearl limestone  
Acid washing



Sinia grey limestone  
hond tumbled



Sinia pearl sand  
plased



sinia pearl hond  
tumbled



sinia pearl hond  
tumbled







sinia grey rock face  
tumbled



Sinia grey limestone  
hond tumbled



sinia grey hond  
acided



Sinia grey limestone  
hond tumbled



sinia grey acid  
tumbled







Galala raw



Glalal limeston Acid  
washing tumbled



Galala tumbled



Galala sand blasted  
tumbled



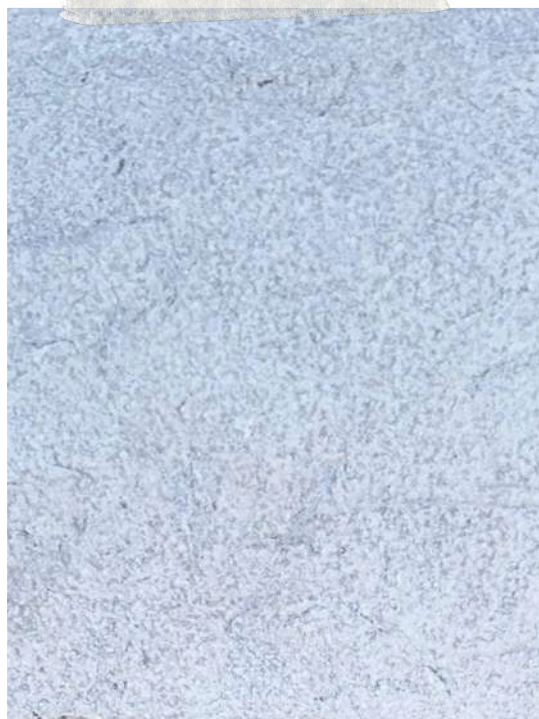
Galala sand blasted  
tumbled



Galala brushed  
tumbled







Milly brown  
sandplasted tumbled



Milly brown  
sandplasted tumbled  
crazy paving



milky brown acid  
tumbled



Milly brown hond  
tumbled

Galala brushed  
tumbled







sunny minya hond  
tumbled



sunny minya hond  
tumbled



sunny minya hond  
tumbled



sunny minya acid  
tumbled



sunny minya acid  
tumbled



sunny minya aci  
tumble








Imperial bronze  
hand tumbled



Silvia polished



Imperial bronze  
hand tumbled







## Section two

Where Egyptian Marble Meets Mastery







## Where Egyptian Marble Meets Mastery








## Where Egyptian Marble Meets Mastery







## Where Egyptian Marble Meets Mastery







## Where Egyptian Marble Meets Mastery







## Where Egyptian Marble Meets Mastery







## Where Egyptian Marble Meets Mastery









## 1. Polished Finish

### Definition:

A polished finish gives the marble a glossy, mirror-like surface. It enhances the stone's color and pattern, making it more vibrant. The surface is smooth and reflective due to fine grinding and buffing.

Use: Commonly used for countertops, floors, and decorative walls.




## 2. Honed Finish

### Definition:

A honed finish is smooth but not shiny. The surface has a matte or satin appearance with little to no reflection. It is achieved by stopping the polishing process before a high gloss develops.

Use: Ideal for floors, staircases, and high-traffic areas due to its slip resistance.



## 3. Brushed Finish

### Definition:

A brushed finish is created by using abrasive brushes to give the marble a worn-in, textured, and slightly matte appearance. It brings out the natural color while softening the surface.

Use: Often used for rustic or antique-style interiors, especially in floors and walls.










#### 4. Tumbled Finish

##### Definition:

A tumbled finish gives the marble a weathered, aged look with rounded edges and a softer surface. This is done by tumbling the stones with sand, grit, and water.

Use: Common for backsplashes, mosaics, and decorative tiles.




#### 5. Sandblasted Finish

##### Definition:

Sandblasting involves blasting the marble with sand or other abrasive materials to create a rough, textured surface with a slightly faded look.

Use: Used for exterior walls, walkways, and areas where slip resistance is important.



#### 6. Split Face / Rock Face Finish

##### Definition:

A split face finish gives a very rough, uneven surface that mimics natural stone breakage. It creates a rugged and rustic appearance.

Use: Popular for feature walls and exterior facades.







## Acid Washed Finish

A slightly rough, matte surface created by treating marble with acid. It gives an aged, textured look and improves slip resistance.

Common use: outdoor flooring, wet areas.







Delivering the  
elegance of  
Egyptian  
marble to the  
world