

# Performance Test Report - Nov 28, 2025 (#1)

Open in Postman

Postman collection: Finoro-Live-Server  
Report exported on: Nov 28, 2025, 16:44:38 (GMT+6)

## Test setup

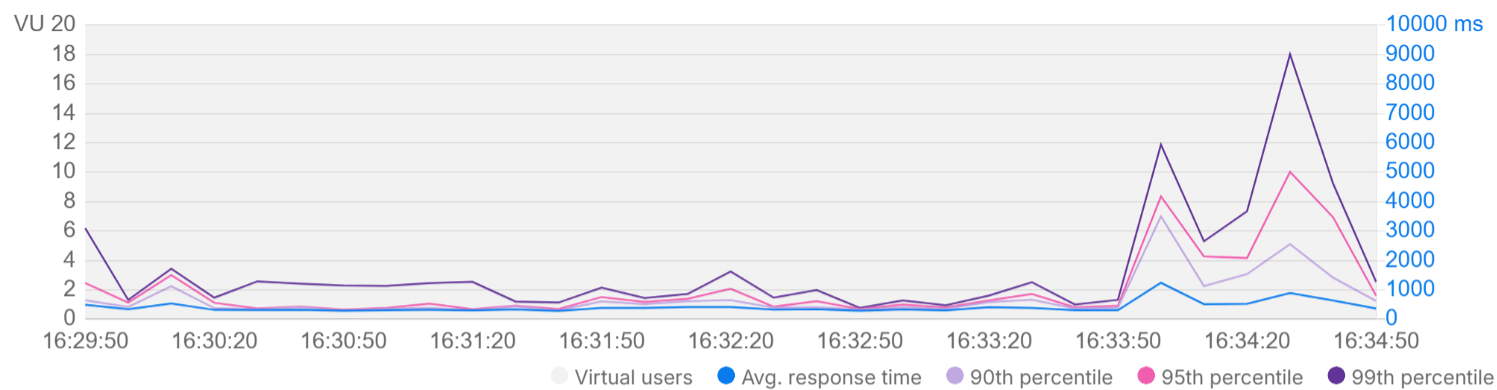
Virtual users	Start time	Load profile
20 VU	Nov 28, 16:29:43 (GMT+6)	Fixed
Duration	End time	Environment
5 minutes	Nov 28, 16:34:52 (GMT+6)	New Environment

## 1. Summary

Total requests sent	Throughput	Average response time	Error rate
9,120	29.54 requests/second	392 ms	100.00 %

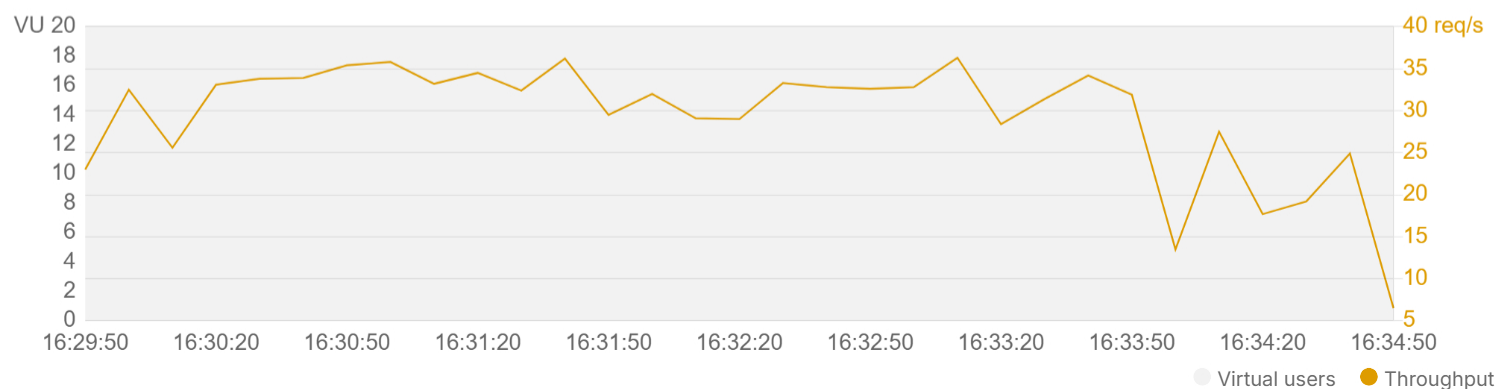
### 1.1 Response time

Response time trends during the test duration.



### 1.2 Throughput

Rate of requests sent per second during the test duration.



### 1.3 Requests with slowest response times

Top 5 slowest requests based on their average response times.

Request	Resp. time (Avg ms)	90th (ms)	95th (ms)	99th (ms)	Min (ms)	Max (ms)
<b>POST</b> Create Deposit https://accounts-click-server.vercel.app/api/deposit/create	455	607	1,134	3,403	256	8,762
<b>GET</b> Users All Deposits https://accounts-click-server.vercel.app/api/deposit/my-deposits	383	460	641	2,145	250	11,457
<b>GET</b> User Single Deposit https://accounts-click-server.vercel.app/api/deposit/my-deposit/DEP-4DUH0	375	452	628	2,141	253	5,476
<b>PATCH</b> Update Deposit https://accounts-click-server.vercel.app/api/deposit/update/DEP-4DUH0	374	447	604	1,411	255	12,264
<b>DELETE</b> Delete Deposit https://accounts-click-server.vercel.app/api/deposit/delete/DEP-4DUH0	371	453	599	1,417	253	9,015

## 1.4 Requests with most errors

Top 5 requests with the most errors, along with the most frequently occurring errors for each request.

Request	Total error count	Error 1	Error 2	Other errors
<b>POST</b> Create Deposit https://accounts-click-server.vercel.app/api/deposit/create	1,827	400 Bad Request (1827)	-	0
<b>GET</b> Users All Deposits https://accounts-click-server.vercel.app/api/deposit/my-deposits	1,827	401 Unauthorized (1827)	-	0
<b>GET</b> User Single Deposit https://accounts-click-server.vercel.app/api/deposit/my-deposit/DEP-4DUH0	1,825	401 Unauthorized (1825)	-	0
<b>PATCH</b> Update Deposit https://accounts-click-server.vercel.app/api/deposit/update/DEP-4DUH0	1,823	401 Unauthorized (1823)	-	0
<b>DELETE</b> Delete Deposit https://accounts-click-server.vercel.app/api/deposit/delete/DEP-4DUH0	1,818	401 Unauthorized (1818)	-	0

## 2. Metrics for each request

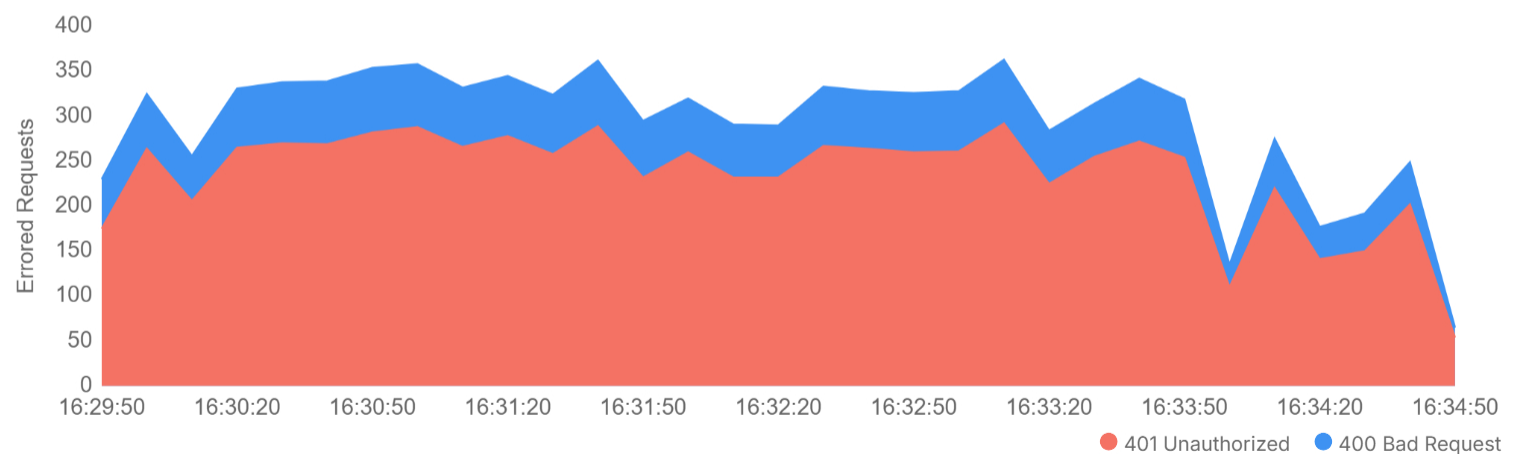
The requests are shown in the order they were sent by virtual users.

Request	Total requests	Requests/s	Min (ms)	Avg (ms)	90th (ms)	Max (ms)	Error %
<b>POST</b> Create Deposit https://accounts-click-server.vercel.app/api/deposit/create	1,827	5.92	256	455	607	8,762	100
<b>GET</b> Users All Deposits https://accounts-click-server.vercel.app/api/deposit/my-deposits	1,827	5.92	250	383	460	11,457	100
<b>GET</b> User Single Deposit https://accounts-click-server.vercel.app/api/deposit/my-deposit/DEP-4DUH0	1,825	5.91	253	375	452	5,476	100
<b>PATCH</b> Update Deposit https://accounts-click-server.vercel.app/api/deposit/update/DEP-4DUH0	1,823	5.90	255	374	447	12,264	100
<b>DELETE</b> Delete Deposit https://accounts-click-server.vercel.app/api/deposit/delete/DEP-4DUH0	1,818	5.89	253	371	453	9,015	100

## 3. Errors

### 3.1 Error distribution over time

Top 5 error classes observed during the test duration.



### 3.2 Error distribution for requests

Errored requests grouped by error class, along with the error count for each class.

Error class	Total counts
401 Unauthorized	7293
<b>GET</b> Users All Deposits	1,827
<b>GET</b> User Single Deposit	1,825
<b>PATCH</b> Update Deposit	1,823
<b>DELETE</b> Delete Deposit	1,818
400 Bad Request	1827
<b>POST</b> Create Deposit	1,827



#### Testing API performance on Postman

Postman enables you to simulate user traffic and observe how your API behaves under load. It also helps you identify any issues or bottlenecks that affect performance.

Learn more about [testing API performance](#).