



https://



1. User can select which Metrics Components to be displayed in the work area.



XXXXXXXXXXXXXXXXXX



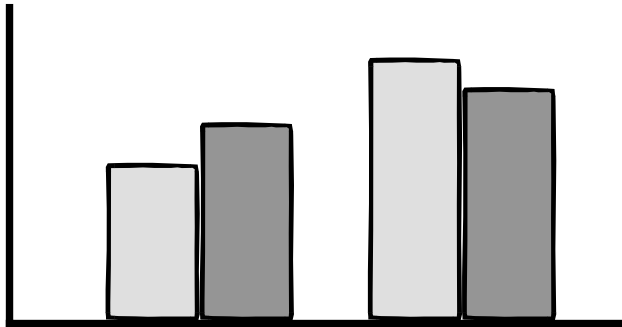
Timestamp

User Admin

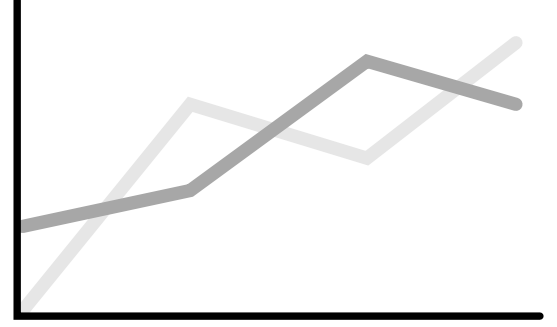
1/10/23 10:35:03	john.doe@yahoo.com
1/11/23 10:35:03	john.doe@yahoo.com
1/12/23 10:35:03	john.doe@yahoo.com
1/13/23 10:35:03	john.doe@yahoo.com
1/14/23 10:35:03	john.doe@yahoo.com
1/15/23 10:35:03	john.doe@yahoo.com



XXXXXXXXXXXXXXXXXX



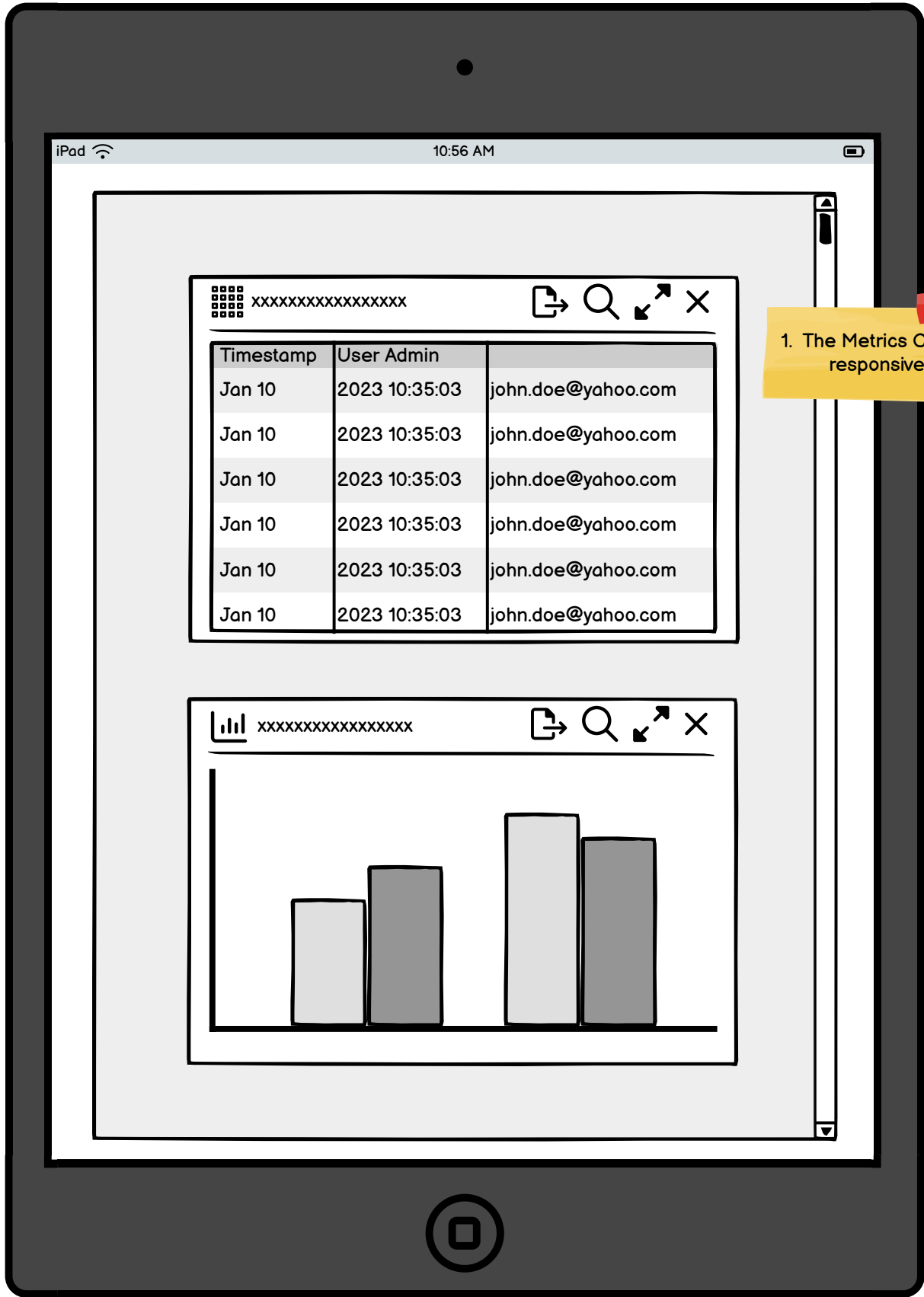
XXXXXXXXXXXXXXXXXX



XXXXXXXXXXXXXXXXXX



1. Images from left to right EXPORT, FILTER, FULL SCREEN, CLOSE



1. The Metrics Components would render responsively to the user device.



https://



Title

Type of View

Data View ▼

Chart View

Refresh Data

5 minutes ▼

15 minutes  
30 minute





API Datasource

Recent Impersonations API ▼

Recent Logins

Successful Logins

Properties of Selected API

	Visible	Property	Caption
	<input checked="" type="checkbox"/>	timestamp	Time Stamp
	<input checked="" type="checkbox"/>	fname	<input type="text" value="First Name"/>
	<input checked="" type="checkbox"/>	lname	Last Name
	<input checked="" type="checkbox"/>	username	User Name

1. An Admin would setup the metadata

2. How would the API be filtered?