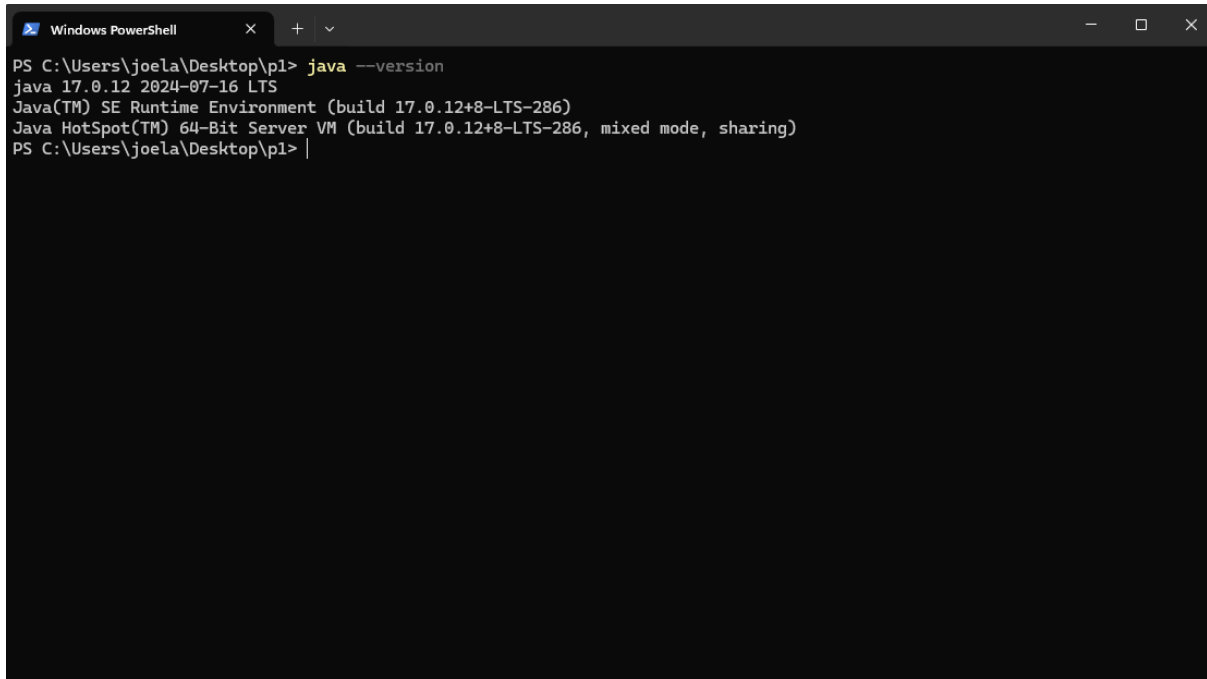


Práctica 1

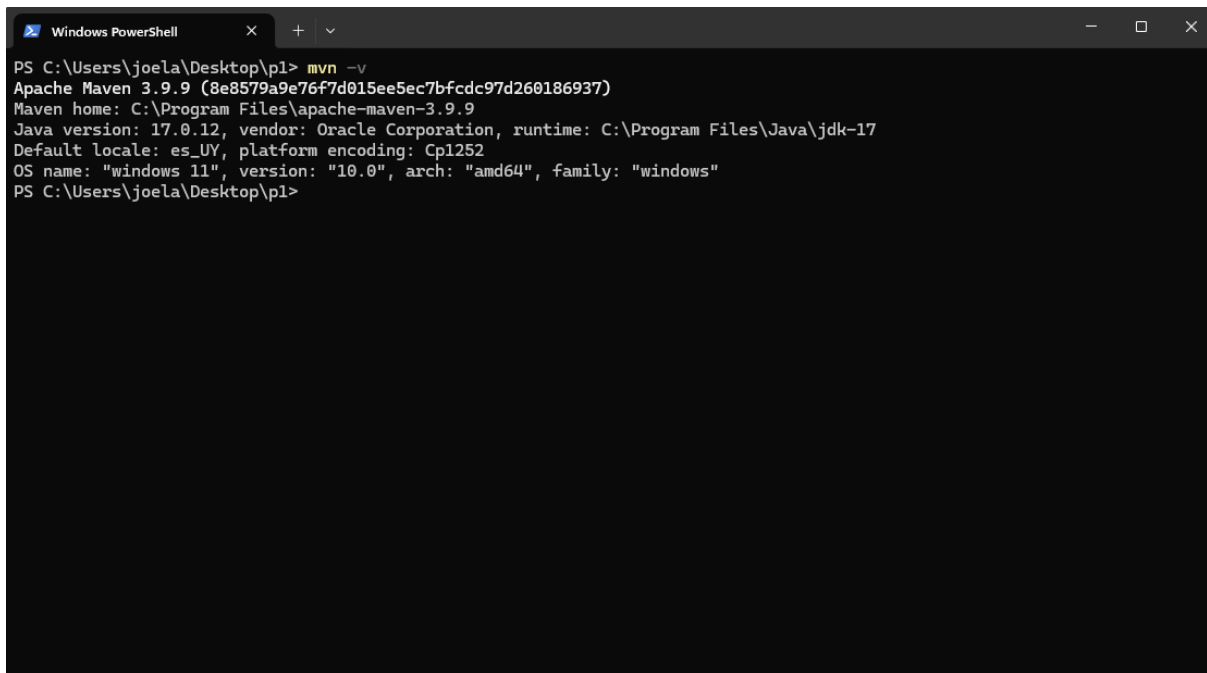
En este documento se adjuntan imágenes que demuestran la instalación del entorno de desarrollo.

Java:



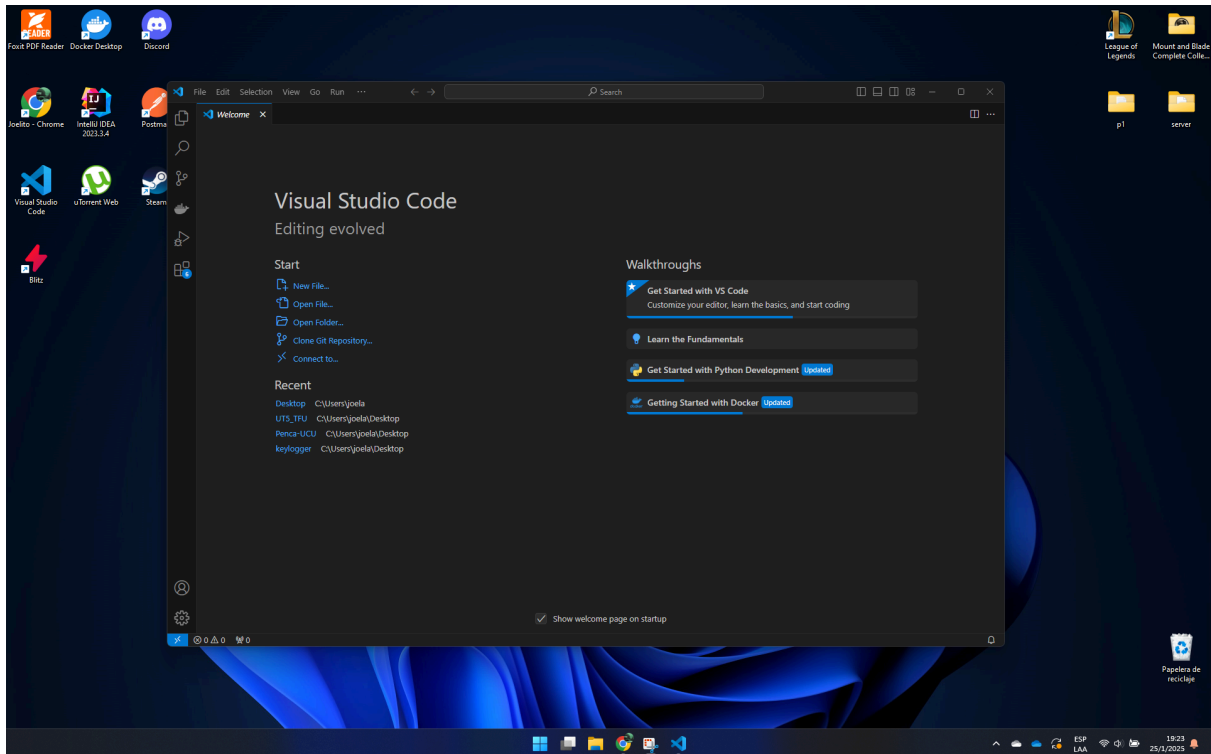
```
Windows PowerShell
PS C:\Users\joela\Desktop\p1> java --version
java 17.0.12 2024-07-16 LTS
Java(TM) SE Runtime Environment (build 17.0.12+8-LTS-286)
Java HotSpot(TM) 64-Bit Server VM (build 17.0.12+8-LTS-286, mixed mode, sharing)
PS C:\Users\joela\Desktop\p1> |
```

Maven:



```
Windows PowerShell
PS C:\Users\joela\Desktop\p1> mvn -v
Apache Maven 3.9.9 (8e8579a9e76f7d015ee5ec7bfcdc97d260186937)
Maven home: C:\Program Files\apache-maven-3.9.9
Java version: 17.0.12, vendor: Oracle Corporation, runtime: C:\Program Files\Java\jdk-17
Default locale: es_UY, platform encoding: Cp1252
OS name: "windows 11", version: "10.0", arch: "amd64", family: "windows"
PS C:\Users\joela\Desktop\p1>
```

Visual Studio Code:



IntelliJ:

