

PROFITS STORY

GLOBAL SUPERSTORE

SUMMARY VALUE

- The overall number of results for Profit is over 51 thousand.

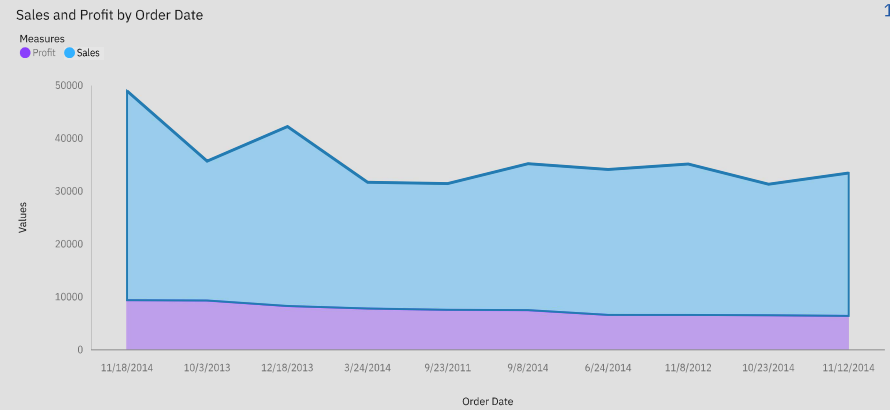
Profit

1467457.291

Profit

AREA CHART

- Order Date 2014-11-18 has the highest values of both Profit and Sales.
- 2013-10-03 Order Date accounted for 100% of Lafayette Profit compared to 0% for New York City.



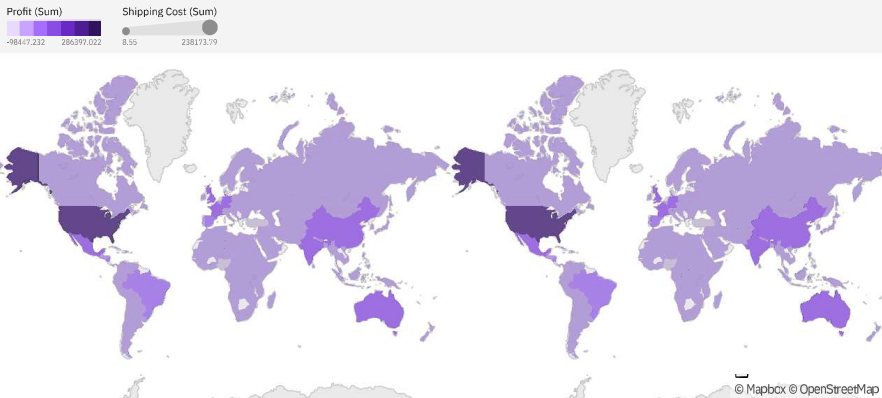
Filter(s) applied to the visualization(s) on the previous page:

Widget 1
Order Date Top 10 by Profit

MAPS

- Country United States has the highest values of both Profit and Shipping Cost.
- Profit and Shipping Cost diverged the most when Country is China, and when Profit was nearly 72 thousand higher than the Shipping Cost.

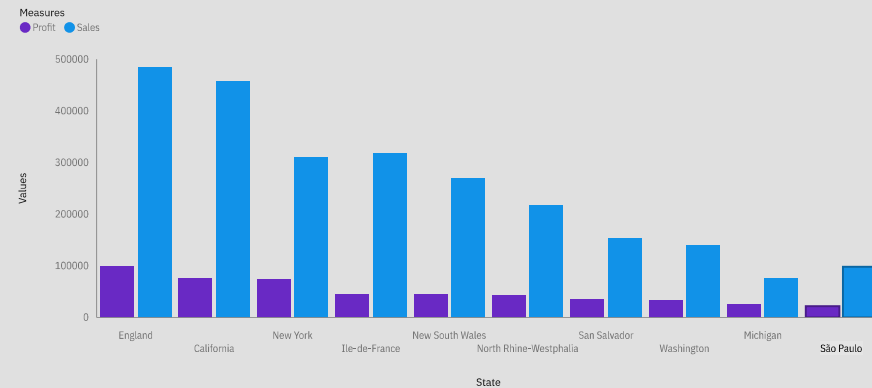
Profit and Shipping Cost for Country regions



COLUMN CHART

- State England has the highest values of both Profit and Sales.
- State California has the highest Total Quantity but is ranked #2 in Total Profit.

Sales and Profit by State

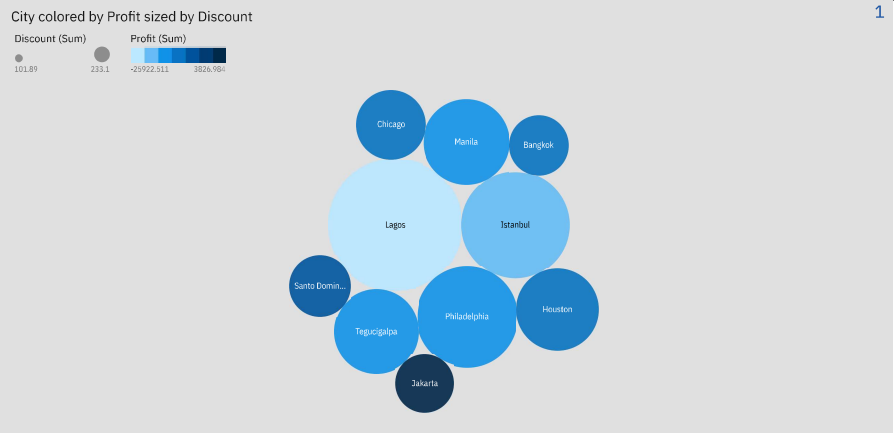


Filter(s) applied to the visualization(s) on the previous page:

Widget 1
State Top 10 by Profit

BUBBLE CHART

- City Jakarta has the highest Total Profit but is ranked #10 in Total Discount.
- City Lagos has the highest Total Discount but is ranked #10 in Total Profit.
- City Philadelphia has the highest Total Quantity but is ranked #3 in Total Discount.



Filter(s) applied to the visualization(s) on the previous page:

Widget 1
City Top 10 by Discount