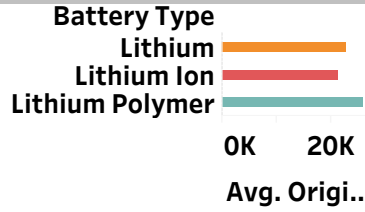


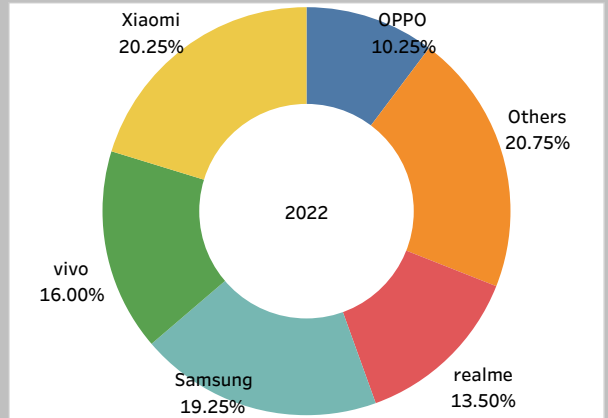
KPI-2

Revenue Generated	91.2
Units sold (mm)	150.2
Active Users (mm)	329.0

Battery Type Distribution



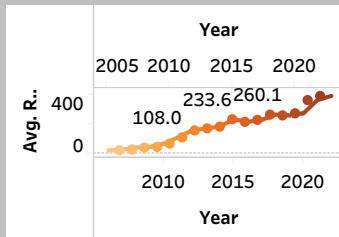
Quarterly-Share



KPI

Brand	Discount Percentage	Mrp	Number Of Reviews	Sale Price	Star Rating
Apple	8	59,900	3,357	54,999	5

Annual Revenue



Global Market Share



Model Specification

Brand1	Model	Camera	Processor	RAM	Storage
APPLE I..	A Bionic..	12MP	12MP + ..	Black	
APPLE I..	A Bionic..	12MP	12MP + ..	Black	
APPLE I..	A Bionic..	12MP	12MP + ..	Black	
APPLE I..	A Bionic..	12MP	48MP + ..	Space	
APPLE I..	A Bionic..	12MP	48MP + ..	Space	

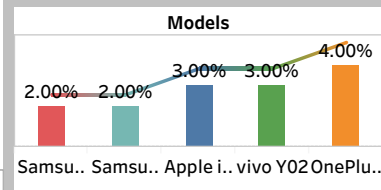
Brand Price Comparison

APPLE 0GB 89900	SAMSUNG 5GB 18999	REALME 5GB 17999
XIAOMI 6GB	VIVO	
	OPPO	

Model-Share



Country wise best selling smartphone



Colour
Multiple valu..

Brand1
APPLE

Year
2013

Year
2022

Country
India

Country
India

Country
India

Models
Apple iPho..