

Customer Experience Analytics Dashboard

Avg Satisfaction by CustomerID

71.81

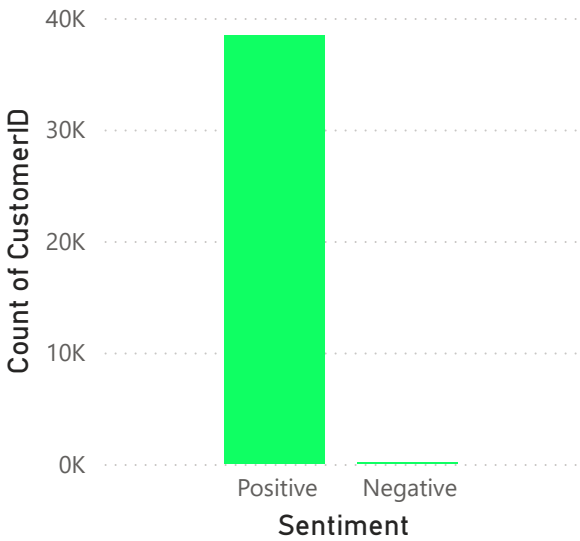
AvgProductQuality by CustomerID

2.00

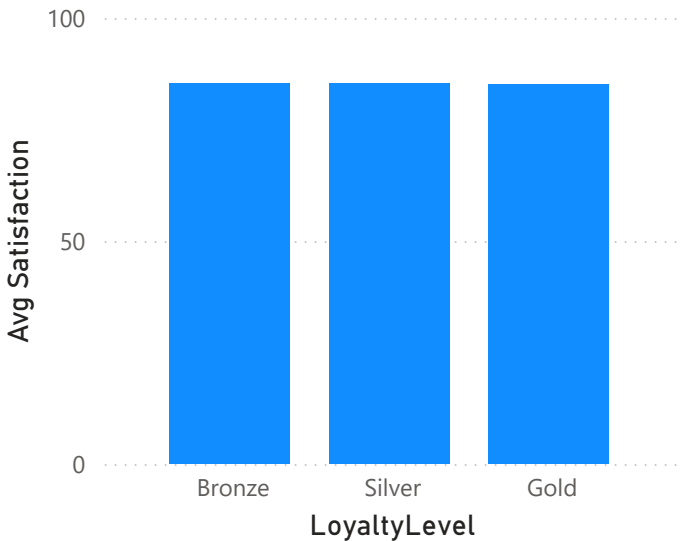
100.00

Positive Feedback %

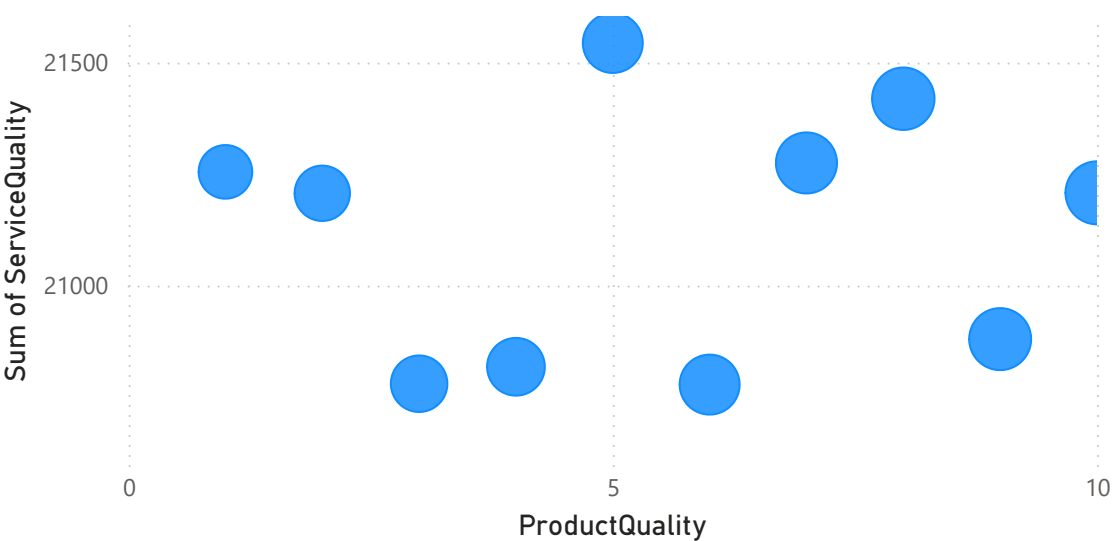
Count of CustomerID by Sentiment



Avg Satisfaction by LoyaltyLevel



Sum of ServiceQuality and Sum of SatisfactionScore by ProductQuality



CustomerID	First FeedbackText	First Country	First Sentiment	Sum of SatisfactionScore
1	Excellent service and product quality, very satisfied!	UK	Positive	100.0
2	Excellent service and product quality, very satisfied!	UK	Positive	100.0
3	Excellent service and product quality, very satisfied!	USA	Positive	100.0
4	Excellent service and product quality, very satisfied!	UK	Positive	100.0
5	Excellent service and product quality, very satisfied!	UK	Positive	82.0
6	Excellent service and product quality, very satisfied!	France	Positive	80.7
7	Excellent service and product quality, very satisfied!	Germany	Positive	100.0
Total		Canada	Negative	3,278,366.2

Country

☐ Canada

☐ France

☐ Germany

☐ UK

☐ USA

Gender

☐ Female

☐ Male

Income

30001

119999