

CHAI Lung Health Program Executive Dashboard



5000

Total Screened

753

Positive Cases

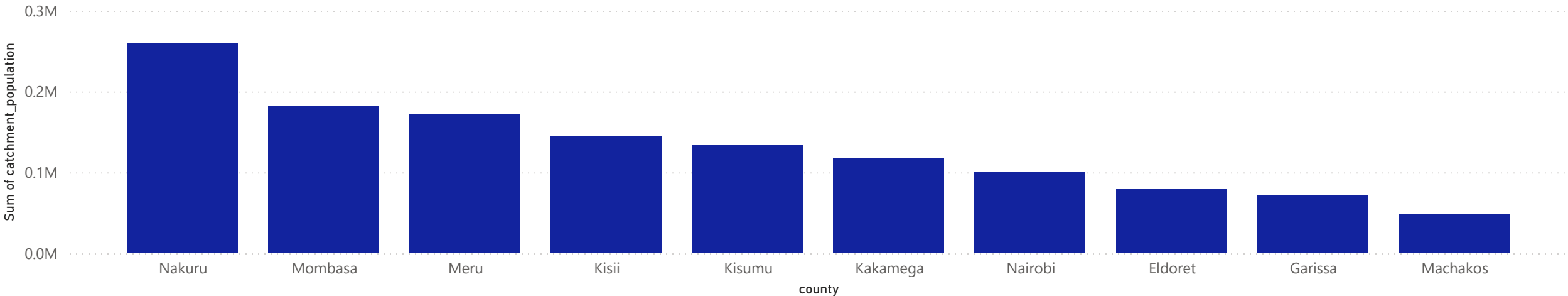
15.06%

-- Screening Yield RateScreening Yield Rate

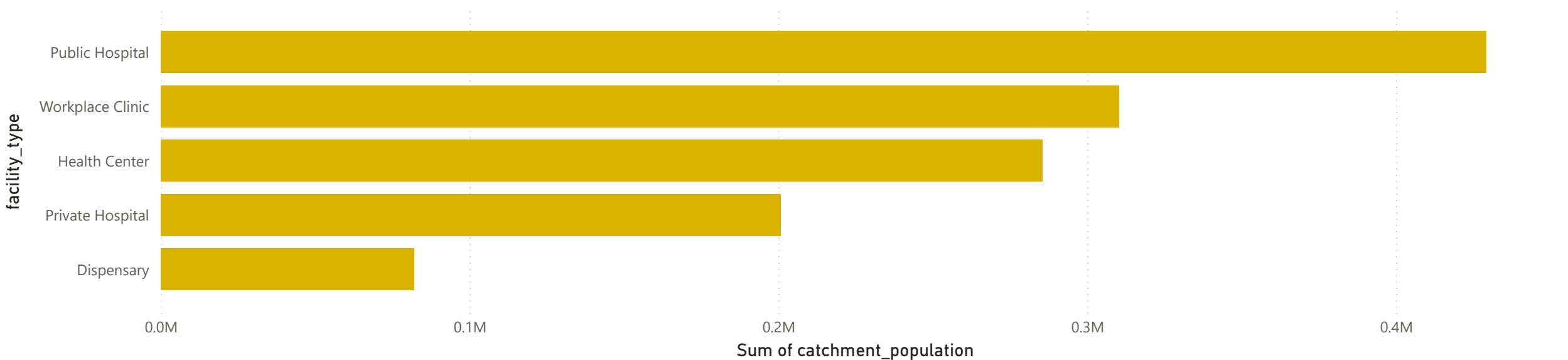
133.33%

Linkage Rate

catchment_population by county



catchment_population by facility_type



Screening Analysis

48.91

Average Age of those Screened

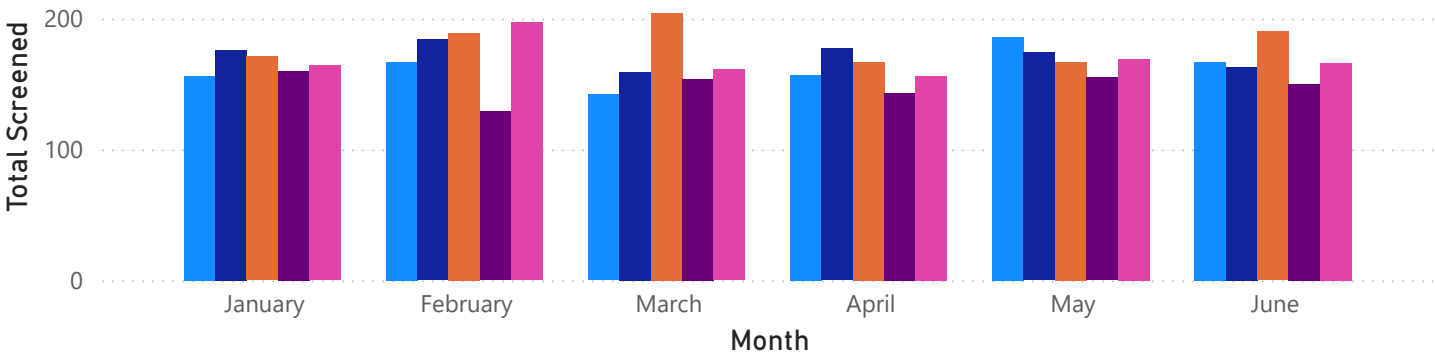
gender

Female

Male

Total Screened by Month and screening_type

screening_type Community ACF Health Facility Mobile Clinic Private Partner Workplace Screening



Yield Rate Analysis:

county	Asthma	COPD	No Condition	Other Respiratory	TB	Total
	15.53%	13.55%	15.24%	12.87%	12.35%	14.82%
Eldoret	7.14%	30.00%	17.29%	25.00%	10.00%	16.96%
Garissa	11.11%	20.00%	15.56%	37.50%	18.18%	16.94%
Kakamega	18.18%	13.33%	15.12%		7.69%	14.09%
Kisii	16.67%	6.25%	15.05%	11.76%	16.67%	14.40%
Kisumu	27.27%	7.69%	18.82%	50.00%	14.29%	20.00%
Machakos	33.33%		6.82%		40.00%	8.74%
Meru	31.25%	13.04%	13.18%	15.38%	8.33%	14.08%
Mombasa	16.00%	6.90%	12.71%	24.00%	18.18%	13.50%
Nairobi		25.00%	18.35%	50.00%	11.11%	17.91%
Nakuru	24.00%	24.00%	14.42%	31.82%	7.69%	16.04%
Total	16.95%	13.97%	14.97%	17.77%	12.84%	15.06%

-- Screening Yield RateScreening Yield Rate by risk_group



Diagnostic & Treatment

4.00


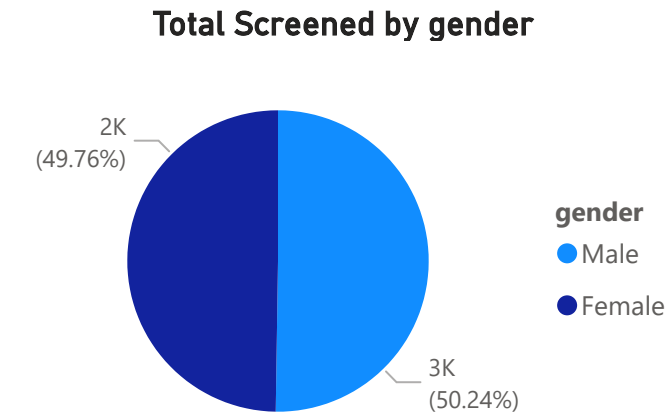
Avg Turnaround Time

50.17%

Digital Reporting Rate

100.00%

-- Treatment OutcomesTreatment Out...



Private Sector Engagement



1240

Private Sector Screenings

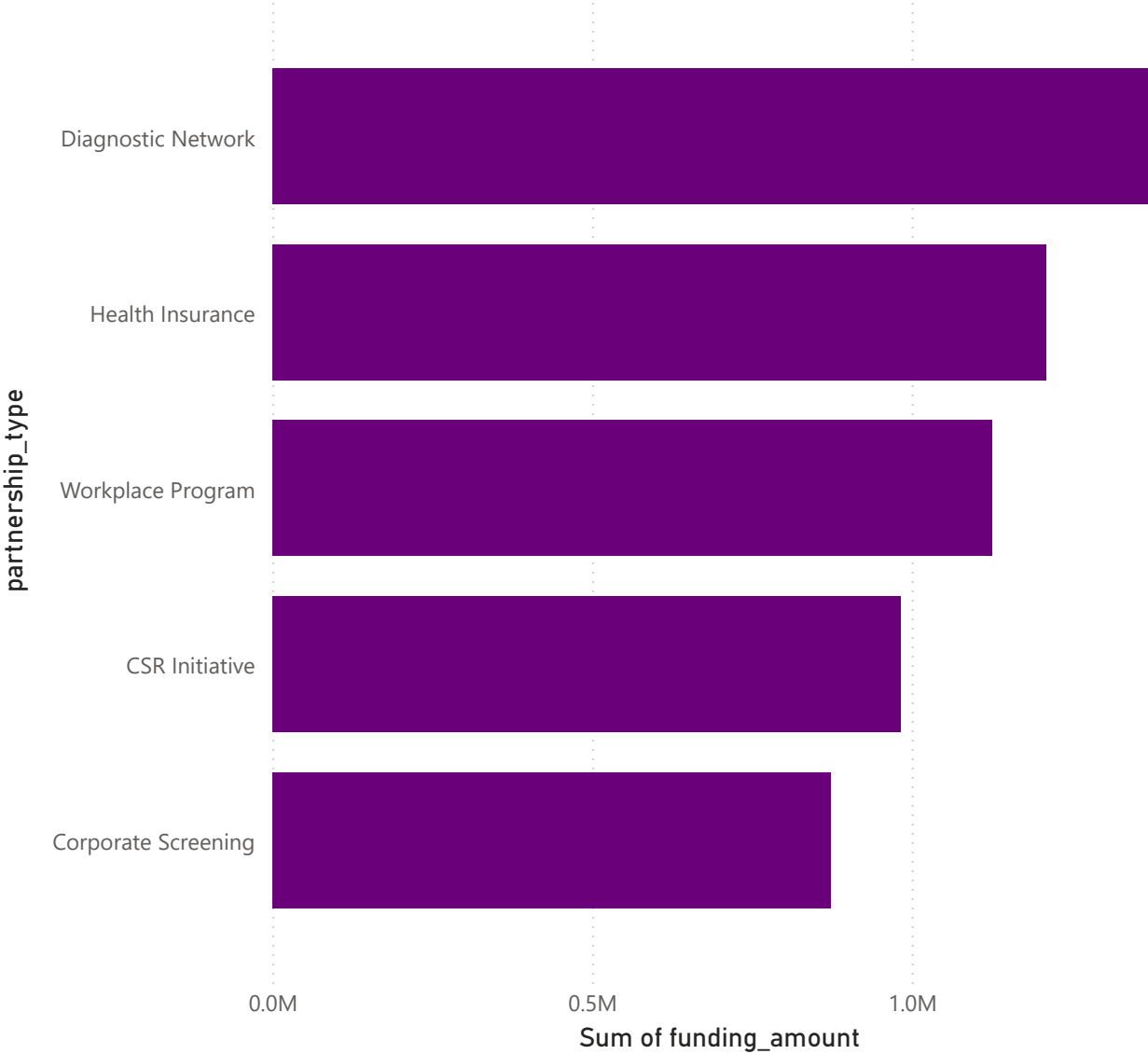
24.80%

Private Sector Rate

6

Active Partnerships

Partnership Portfolio:



Monthly Funding Amount

