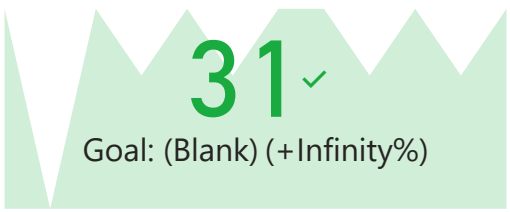


Carrefour Sales Overview

43bn

Total Sales

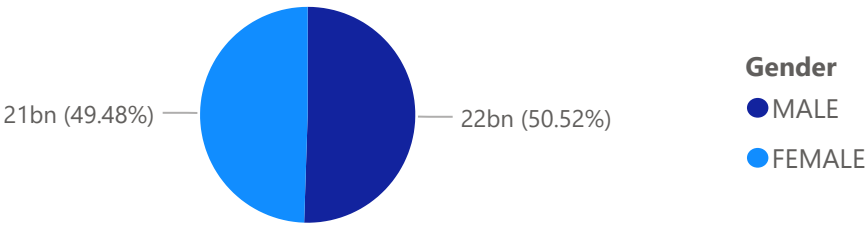
KPI Sales vs Bugdeted Sales by Month



2020

2021

Sales trend by Gender



Month

- ☐ January
- ☐ February
- ☐ March
- ☐ April
- ☐ May
- ☐ June
- ☐ July
- ☐ August
- ☐ September
- ☐ October
- ☐ November
- ☐ December

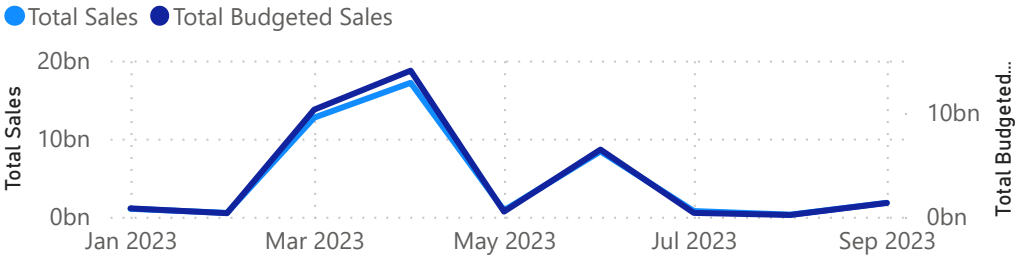
34bn

Total Budgeted Sales

124K

Total QTY Ordered

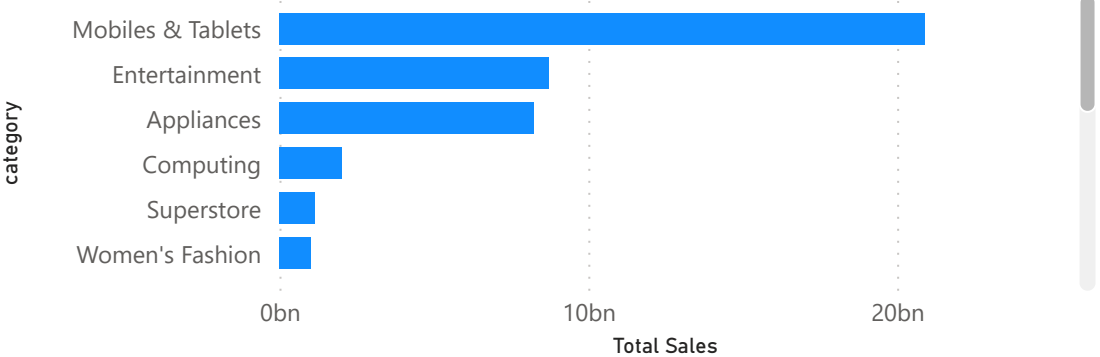
Total Sales and Total Budgeted Sales by Year and Month



9bn

Total Discounted Sales

Top Ten Total Sales by category



Gender



All



category

All

