

# Customer Overview

Family Size

All

Gender

All

Profession

All

221M

Total Income Earned by Customers

2000

Total Number of Employees

3.77

Average Family size

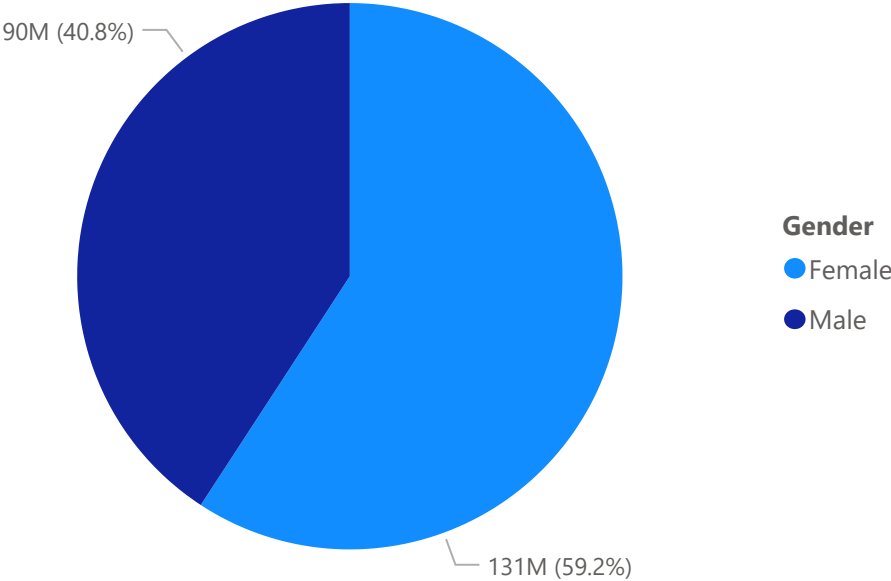
110.84K

Average Income

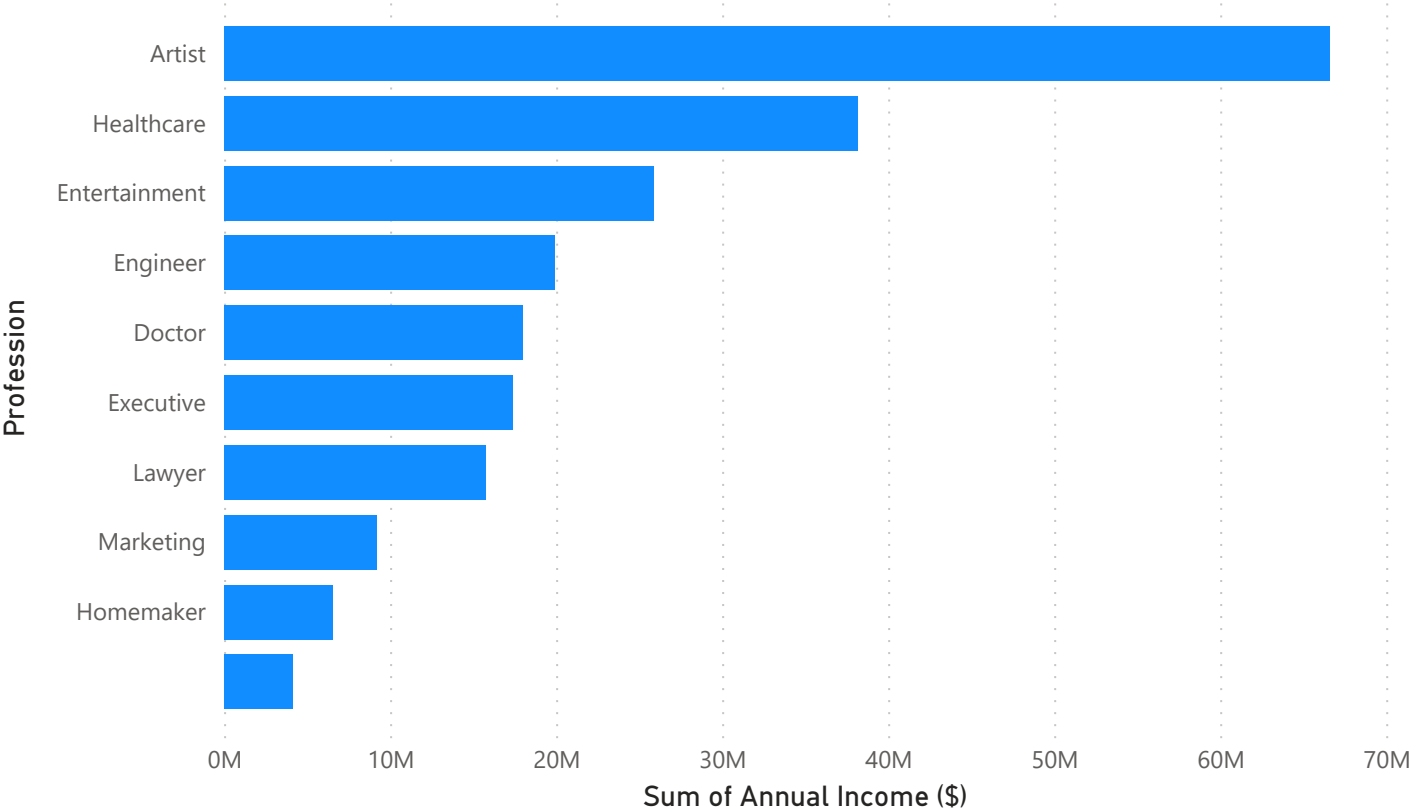
4.10

Average work Experience

Gender Income Distribution



Profession income Distribution



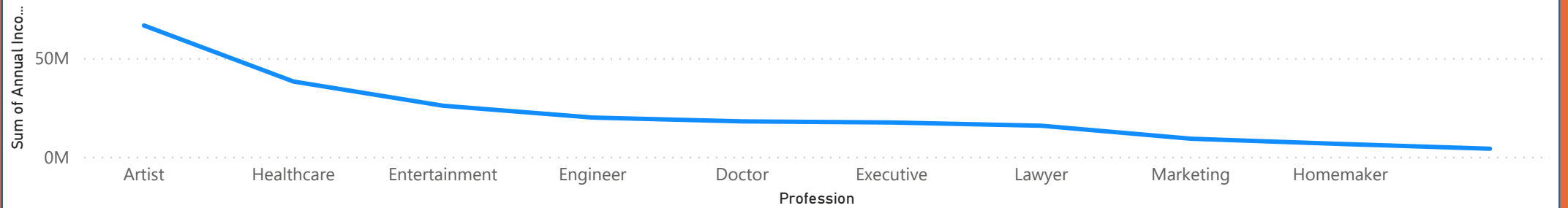
CustomerID



All



## Annual Income (\$) by Profession



Sum of Age	Sum of Annual Income (\$)	Sum of Family Size	Count of CustomerID	Sum of Spending Score (1-100)	Profession	Sum of Work Experience	Gender
18728	41078884	1385	380	19707	Artist	1590	Female
11263	25492383	851	232	12532	Artist	990	Male
9193	22386044	758	196	9822	Healthcare	749	Female
7026	15776556	566	143	7303	Healthcare	608	Male
6609	14484697	520	133	6918	Entertainment	470	Female
5363	11407481	390	101	5470	Entertainment	349	Male
5680	11175263	383	103	5166	Engineer	419	Female
4174	9742222	337	89	4598	Doctor	354	Female
4305	10335668	335	87	4854	Executive	357	Female
4095	9374329	315	86	4266	Lawyer	310	Female
2825	7071162	272	66	2781	Executive	293	Male
4182	8722599	258	76	3599	Engineer	289	Male
3332	8221066	254	72	3758	Doctor	339	Male
2686	6387080	199	56	2672	Lawyer	191	Male
2454	5896076	197	53	2450	Marketing	213	Female
1787	4293882	155	39	1677	Homemaker	244	Female
1441	3283432	120	32	1691	Marketing	153	Male
935	2231635	88	21	1106	Homemaker	124	Male
879	2349641	84	20	998		80	Female
963	1753543	70	15	557		83	Male
97920	221463643	7537	2000	101925		8205	