



# Formação Power BI Analyst

Desafio de projeto DIO

Autor: João Victor Alves de Rezende

## Sales Report

Selecione a Data

01/09/2013

01/12/2014



118,73 Mi

Total de Vendas

1 Mi

Total de Unidades Vendidas

9,21 Mi

Total de Desconto

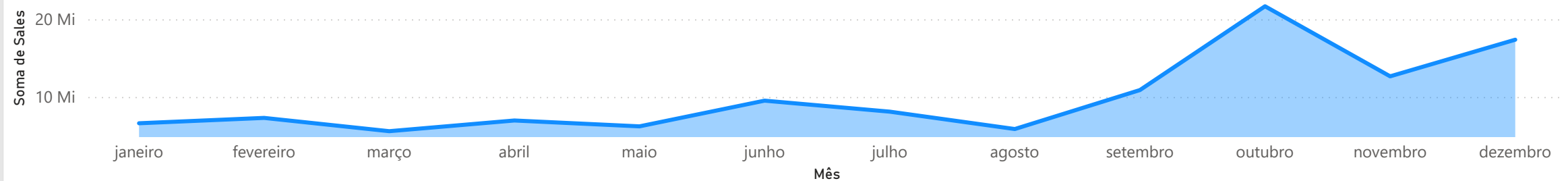
83 Mil

Total do Preço de Venda

101,83 Mi

Soma de COGS

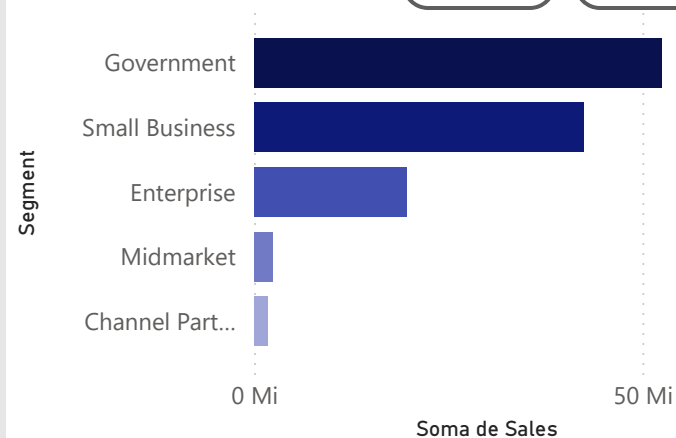
### Total de Vendas por Mês



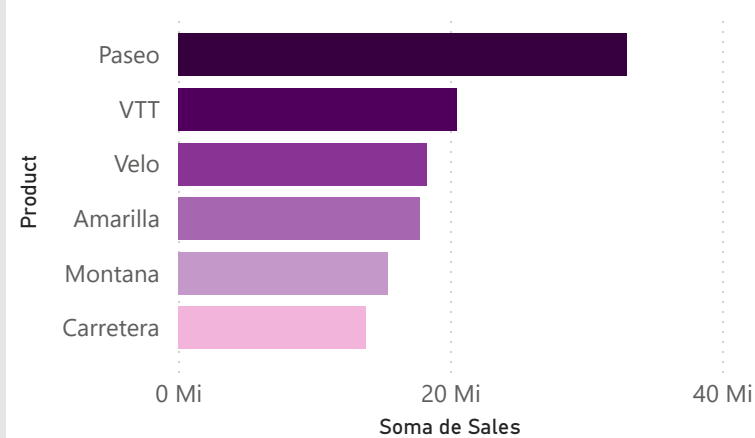
### Vendas por Segmento

Bar Chart

Pie Chart




### Vendas por Produto



### Vendas por País

Tree Map

Map Chart





## Relatório de Lucros detalhados

2013

2014

Ano

2013

Country

2013

**Soma de Profit**  
16.893.702,26

**2013**  
3.878.464,51

**2014**  
13.015.237,75

Canada  
803.671,78

France  
811.332,17

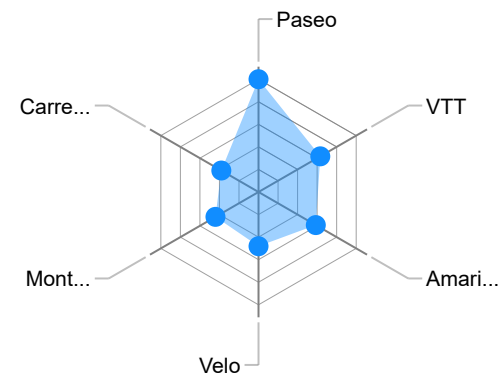
Germany  
1.118.219,47

Mexico  
592.670,26


United States of Ameri...  
552.570,83

### Lucro por produto

Axis ● Soma de Profit



### Lucro por segmento



### Lucro por Trimestre

● Aumentar ● Diminuir ● Total

