

Red = mobile  
Blue = universal

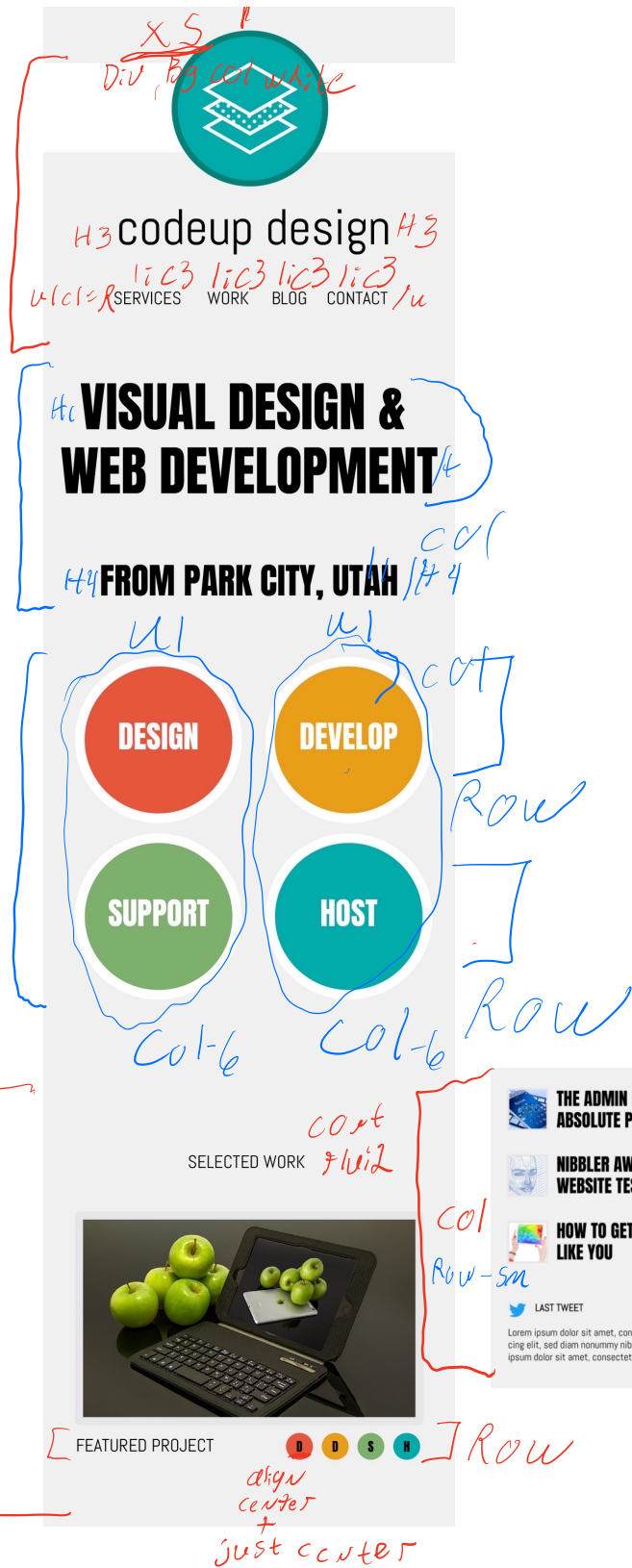
Nav cont  
Flush

Sec  
contain  
Fluid  
center

Div  
Row

Row

Sec  
cont  
Fluid  
center




\* all pictures  
cards w/ buttons

SM

justify content  
center

cont  
fluid  
Row  
div  
in div  
Bg color  
white



codeup design

SERVICES



WORK

BLOG

CONTACT

# **VISUAL DESIGN & WEB DEVELOPMENT**

**FROM PARK CITY, UTAH**



Row

SELECTED WORK



FEATURED PROJECTS



FEATURED PROJECT



FEATURED PROJECT



FEATURED PROJECT



Grid  
markup  
in  
Bootstrap

MD



codeup design

SERVICES

WORK

BLOG

CONTACT

# VISUAL DESIGN & WEB DEVELOPMENT

FROM PARK CITY, UTAH

DESIGN

DEVELOP

SUPPORT

HOST

## SELECTED WORK



FEATURED PROJECT



FEATURED PROJECT



FEATURED PROJECT



FEATURED PROJECT



## THE LAST



**THE ADMIN BAR AND  
ABSOLUTE POSITIONING**



**NIBBLER AWESOME  
WEBSITE TESTING**



**HOW TO GET GOOGLE TO  
LIKE YOU**



LAST TWEET

Lorem ipsum dolor sit amet, consectetur adipiscing elit, sed diam nonummy nibh euismod sorem ipsum dolor sit amet, consectetur adipiscing.

Lg/XL



codeup design

SERVICES

WORK

BLOG

CONTACT

## VISUAL DESIGN & WEB DEVELOPMENT

FROM PARK CITY, UTAH

DESIGN

DEVELOP

SUPPORT

HOST

### SELETED WORK



FEATURED PROJECT



FEATURED PROJECT



FEATURED PROJECT



FEATURED PROJECT



### THE LAST



**THE ADMIN BAR AND  
ABSOLUTE POSITIONING**



**HIBBLER AWESOME  
WEBSITE TESTING**



**HOW TO GET GOOGLE TO  
LIKE YOU**



### LAST TWEET

Lorem ipsum dolor sit amet, consectetur adipiscing elit, sed diam nonummy nibh euismod scelerisque ipsum dolor sit amet, consectetur adipiscing.

Search docs...

Ctrl + /

Bootstrap v5.1

## Using grid markup

Using the grid, wrap cards in columns and rows as needed.

### Special title treatment

With supporting text below as a natural lead-in to additional content.

[Go somewhere](#)

### Special title treatment

With supporting text below as a natural lead-in to additional content.

[Go somewhere](#)

```
<div class="row">  
  <div class="col-sm-6">  
    <div class="card">  
      <div class="card-body">  
        <h5 class="card-title">Special title treatment</h5>  
        <p class="card-text">With supporting text below as a natural lead-in to additional con  
        <a href="#" class="btn btn-primary">Go somewhere</a>  
      </div>  
    </div>  
  </div>  
  <div class="col-sm-6">  
    <div class="card">  
      <div class="card-body">  
        <h5 class="card-title">Special title treatment</h5>  
        <p class="card-text">With supporting text below as a natural lead-in to additional con  
        <a href="#" class="btn btn-primary">Go somewhere</a>  
      </div>  
    </div>  
  </div>  
</div>
```

[Copy](#)

## Using utilities

Use our handful of [available sizing utilities](#) to quickly set a card's width.

Card title

### On this page

About  
Example  
Content types  
Body  
Titles, text, and links  
Images  
List groups  
Kitchen sink  
Header and footer  
Sizing  
Using grid markup  
Using utilities  
Using custom CSS  
Text alignment  
Navigation  
Images  
Image caps  
Image overlays  
Horizontal  
Card styles  
Background and color  
Border  
Mixins utilities  
Card layout  
Card groups  
Grid cards  
Masonry  
Sass  
Variables