

# CREDIT CARD TRANSACTION REPORT

Revenue

55M

Amount

45M

Interest

8M

Count

656K

Week Start Date

All

Medium

Low

High

Silver

Blue

Gold

Platinum

F

M

Q4

Q3

Q2

Q1

Card_Category	Revenue	Total_Trans_Amt	Interest_Earned
---------------	---------	-----------------	-----------------

Blue	46139398	36957875	6495888
------	----------	----------	---------

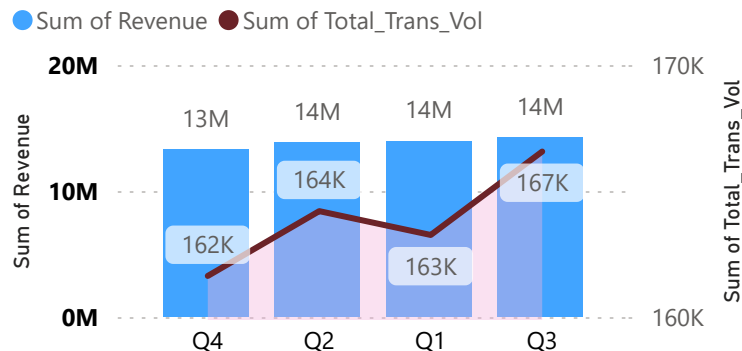
Gold	2454072	2024078	373784
------	---------	---------	--------

Platinum	1135608	953314	161629
----------	---------	--------	--------

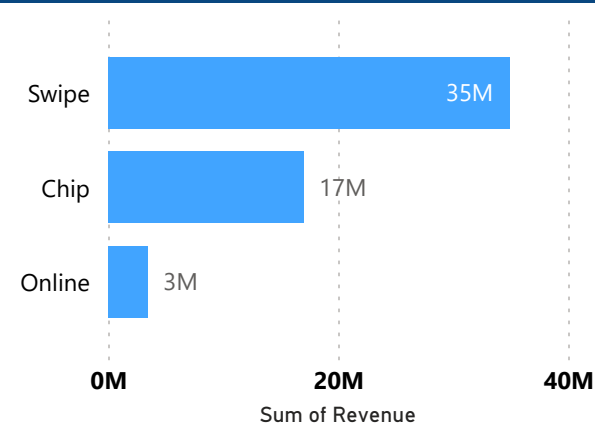
Silver	5586332	4586746	812081
--------	---------	---------	--------

Total	55315410	44522013	7843382
-------	----------	----------	---------

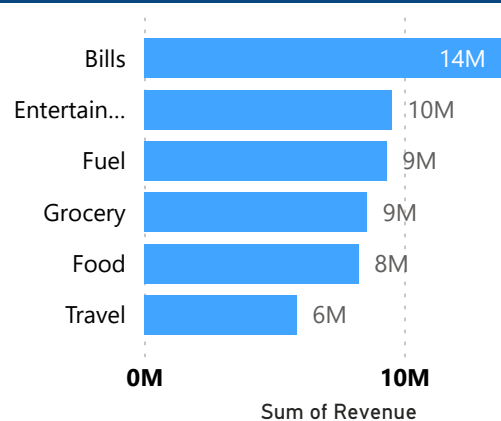
## Qtr Revenue and Total Transaction Count



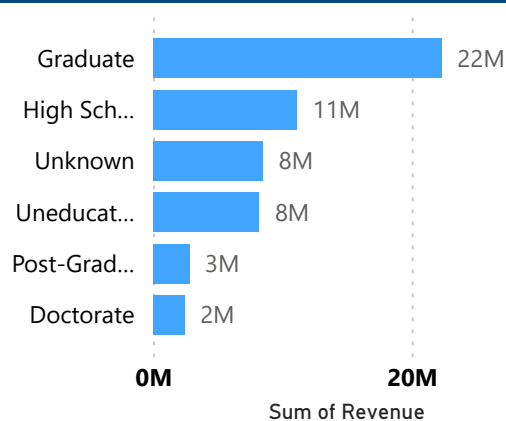
## Revenue by Payment Mode



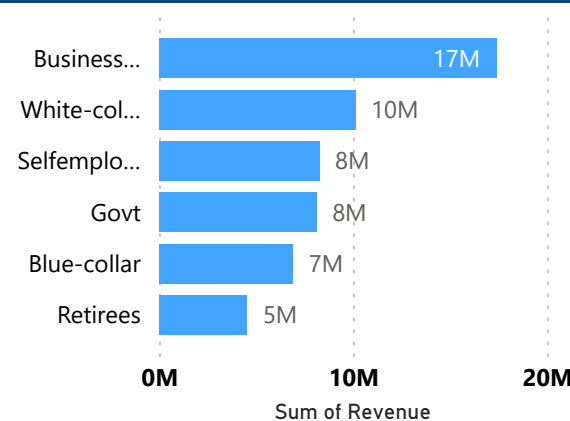
## Revenue by Expenditure Type



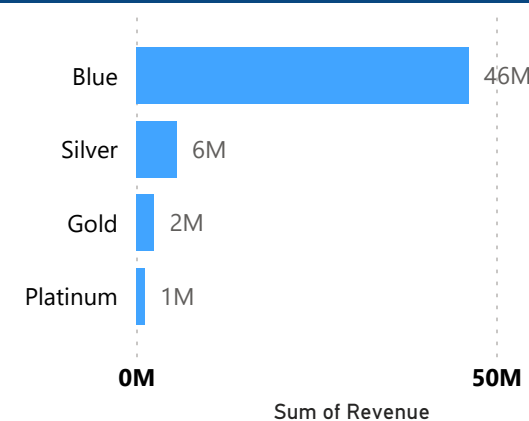
## Revenue by Education Type



## Revenue by Customer Job



## Revenue by Card Category



# CREDIT CARD CUSTOMER REPORT

Week Start Date

All

Revenue

55M

Interest

8M

Income

576M

CSS

3.19

M

30M

F

25M

Q4

Q3

Q2

Q1

Silver

Blue

Gold

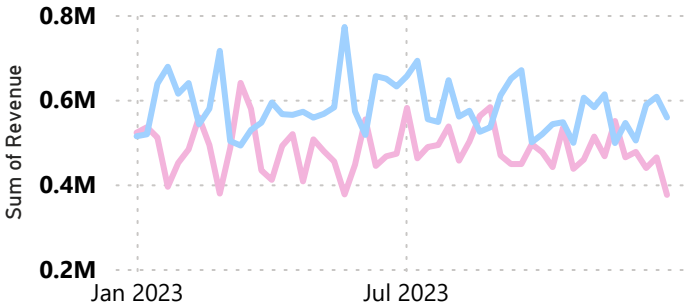
Platinum

Swipe

Online

Chip

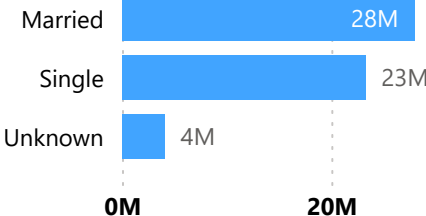
## Revenue by Week



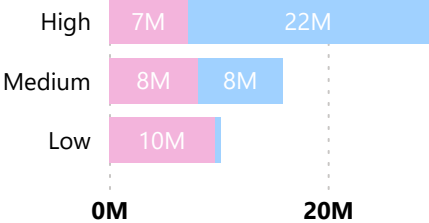
## Customer\_Job Revenue Sum of Income Sum of Interest\_Earned

Blue-collar	6904279	72262158	952801
Businessman	17387832	186959919	2539390
Govt	8111701	88773989	1160016
Retirees	4535184	48675030	630359
<b>Total</b>	<b>55315410</b>	<b>575914439</b>	<b>7843382</b>

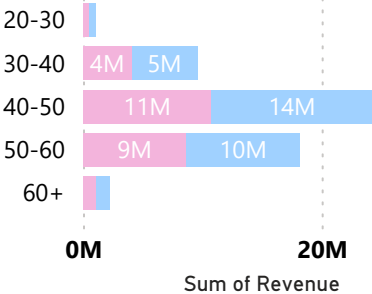
## Revenue by Marital Status



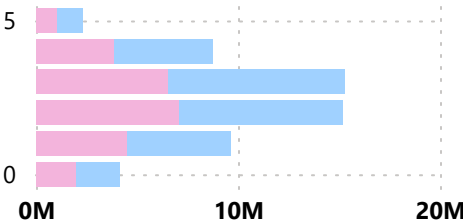
## Revenue by Income Group



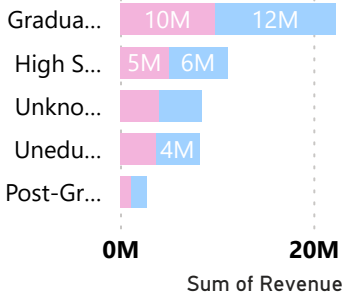
## Revenue by Age Group



## Revenue by Dependant Count



## Revenue by Education



## Revenue by State

