

LIFE EXPECTANCY

Select Country

All



2000

2001

2002

2003

2004

2005

2006

2007

2008

2009

2010

2011

2012

2013

2014

2015

COUNTRY COUNT

193

Maximum Life Expectancy

89.00

Average Life Expectancy

68.99

Minimum BMI

1.00

Maximum BMI

87.30

Average BMI

38.32

POPULATION

29.15bn

SCHOOLING

33.28K

STATUS

Developed

Min Thickness

0.10

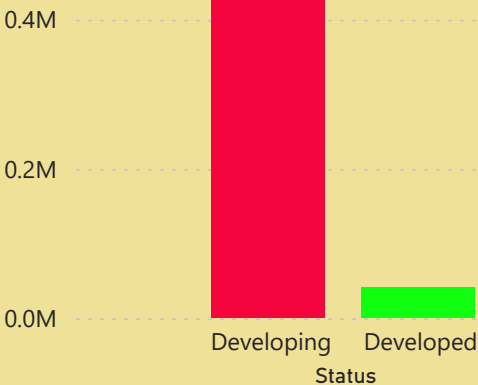
Max Thickness

27.70

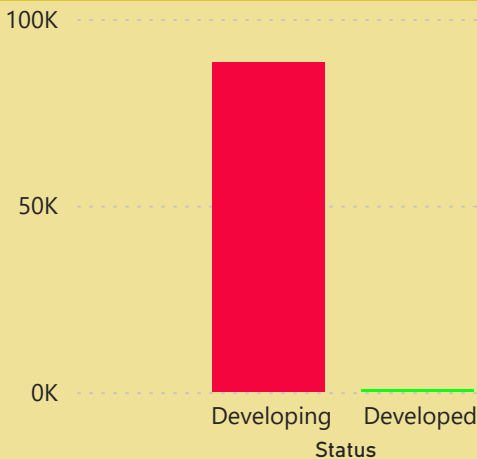
Avg. Thickness

4.84

Adult Mortality by Status

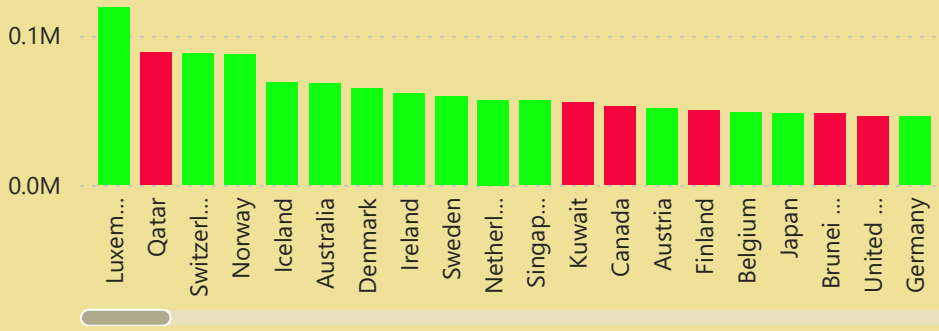


Infant Death by Status



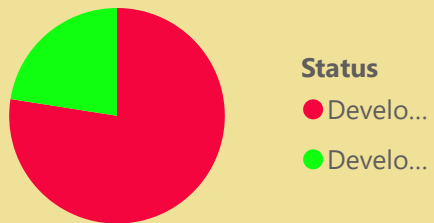
GDP by Country

Status ● Developed ● Developing

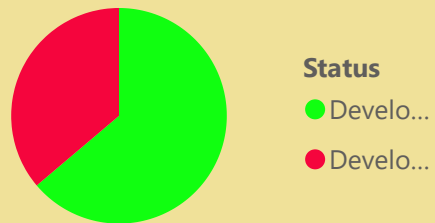


Country	Sum of Population	Sum of Diphtheria	Sum of Hepatitis B	Sum of Measles	Sum of Polio	Sum of Alcohol	Sum of infant deaths	Sum of under-five deaths
Afghanistan	15,95,56,157.00	837	1,033.00	37796	774	0.23	1252	1721
Albania	1,11,50,586.00	1569	1,568.00	854	1570	77.58	11	15
Algeria	34,63,97,239.00	1470	936.00	31102	1468	6.10	325	376
Angola	16,23,53,587.00	763	632.00	56981	738	86.11	1340	2122
Antigua and Barbuda	0.00	1573	1,474.00	0	1551	119.24	0	0
Argentina	32,19,39,272.00	1478	1,138.00	32	1494	119.50	162	182
Armenia	1,62,42,634.00	1398	1,401.00	4388	1426	55.54	16	16
Australia	7,33,92,158.00	1390	1,401.00	1663	1388	152.33	16	22
Austria	10,35,98,078.00	1388	1,297.00	1236	1376	183.54	0	0
Azerbaijan	3,45,17,928.00	1317	829.00	9571	1213	14.88	97	115
Bahamas	0.00	1532	1,254.00	0	1520	154.07	0	0
Bahrain	0.00	1569	1,570.00	107	1568	29.02	0	0
Bangladesh	68,77,62,622.00	1484	1,009.00	74399	1400	0.15	2458	3225
Barbados	0.00	1439	1,261.00	0	1285	123.10	0	0
Belarus	10,19,49,869.00	1475	1,423.00	397	1438	202.46	9	14
Belgium	4,61,44,681.00	1557	1,192.00	1305	1564	165.64	4	16
Belize	27,26,286.00	1523	1,516.00	0	1528	93.79	0	0
Benin	6,30,87,663.00	1087	876.00	17870	1083	15.00	400	628
Bhutan	78,81,359.00	1502	1,506.00	1284	1430	4.18	11	15
Bolivia (Plurinational State of)	0.00	1398	1,326.00	122	1307	48.18	172	224
Bosnia and Herzegovina	3,17,91,889.00	1256	860.00	5107	1253	66.08	0	0
Botswana	1,70,21,878.00	1533	1,397.00	3806	1539	70.05	32	50
Brazil	1,41,00,49,140.00	1567	1,539.00	1526	1573	108.20	1092	1236
Brunei Darussalam	0.00	1549	1,566.00	117	1560	5.68	0	0
Bulgaria	8,46,54,783.00	1504	1,512.00	24485	1508	162.98	15	16
Burkina Faso	9,82,99,117.00	1237	811.00	81468	1104	63.62	716	1279
Burundi	6,26,47,147.00	1372	1,120.00	21592	1386	61.55	372	569
Cabo Verde	46,81,604.00	1264	1,129.00	2	1350	51.72	0	0
Cambodia	11,43,35,479.00	1153	796.00	30093	1187	22.29	268	328
Cameroon	15,94,76,671.00	1111	845.00	47668	1160	62.12	879	1379
Canada	18,18,24,861.00	1457	375.00	2072	1365	120.80	32	32
Central African Republic	2,32,64,738.00	670	308.00	11101	661	18.47	264	302
Total	29,15,42,15,524.00	240304	1,93,043.00	7108762	240964	12,630.25	89033	123501


Sum of Total expenditure by Status



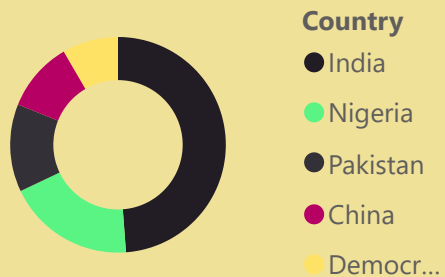
Sum of percentage expenditure by Status



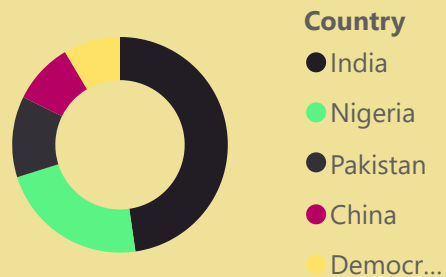
Life expectancy , Diphtheria and Polio by Status



Sum of infant deaths by Country



Sum of under-five deaths by Country



Sum of Adult Mortality by Country

