

CO2 Emissions (in U.S.)

29.85K

Total Emission by State

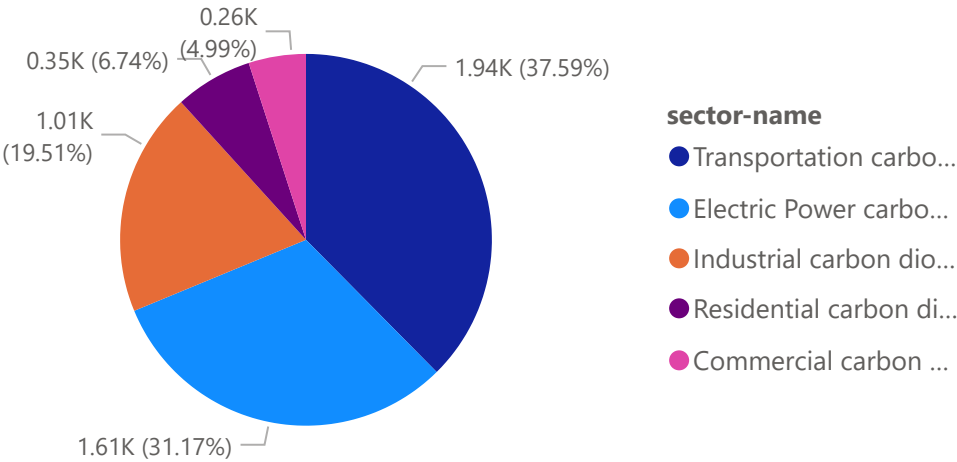
86.13K

Total Emission by Fuel Type

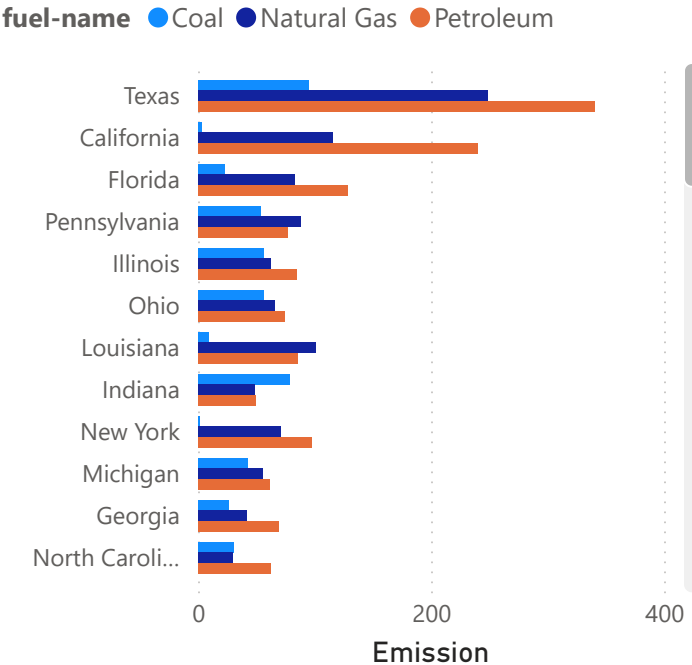
5.16K

Total Emission by Year

Emission by sector-name



Emission by state-name and fuel-name



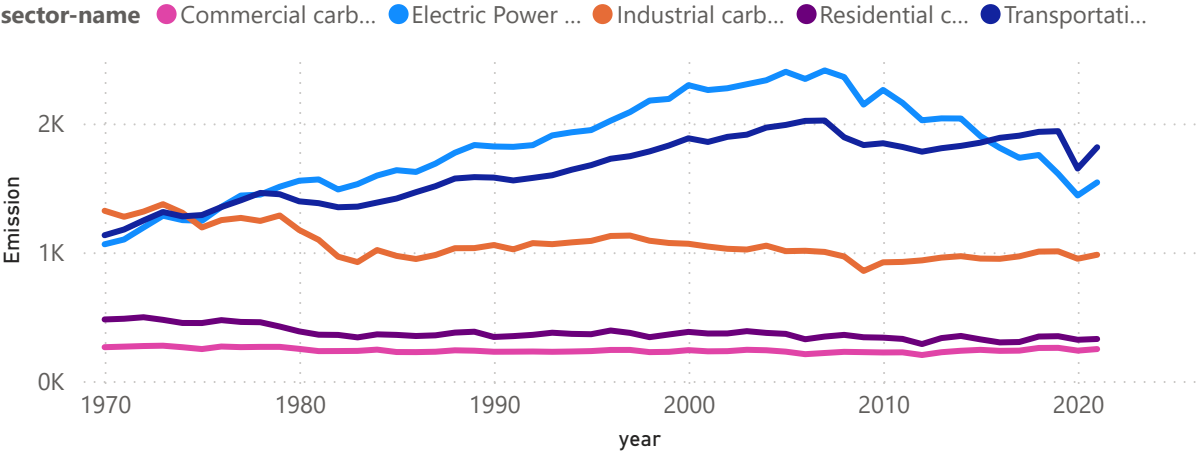
Fuel-name
Coal

Year
2019

State-name
Texas

| sector-name | Coal | Natural Gas | Petroleum |
|---|--------|-------------|-----------|
| Commercial carbon dioxide emissions | 1.60 | 193.70 | 62.06 |
| Electric Power carbon dioxide emissions | 973.62 | 618.36 | 16.15 |
| Industrial carbon dioxide emissions | 104.89 | 537.32 | 364.44 |
| Residential carbon dioxide emissions | | 276.85 | 71.03 |
| Transportation carbon dioxide emissions | | 58.89 | 1,880.81 |

Emission by year and sector-name



Emission by state-name

