

Reports snapshot ✔ ▾

Custom Dec 11 - Dec 12, 2021 ▾

A All Users Add comparison +

Users

11

New users

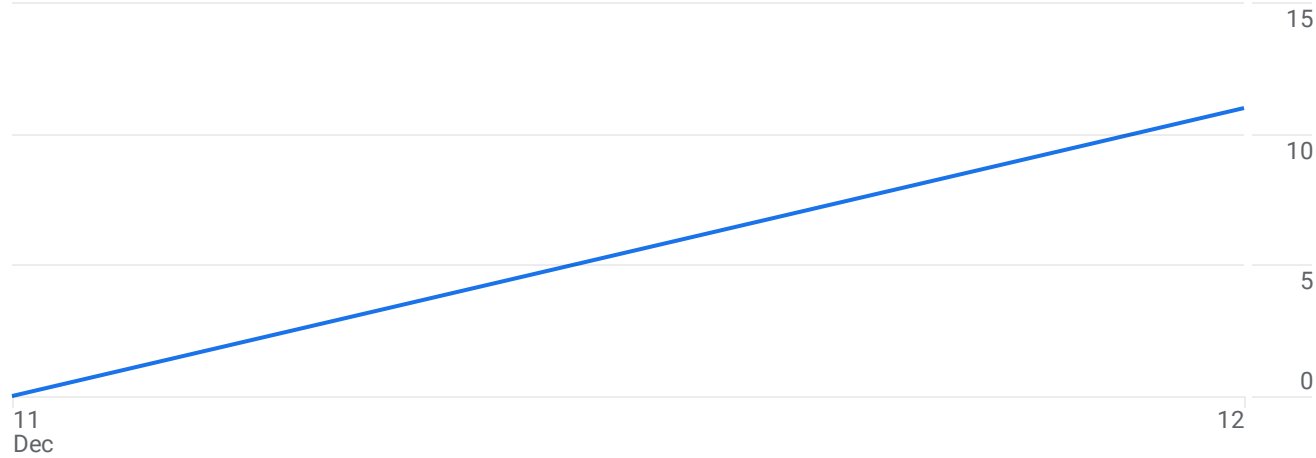
10

Average engagement time ?

1m 18s

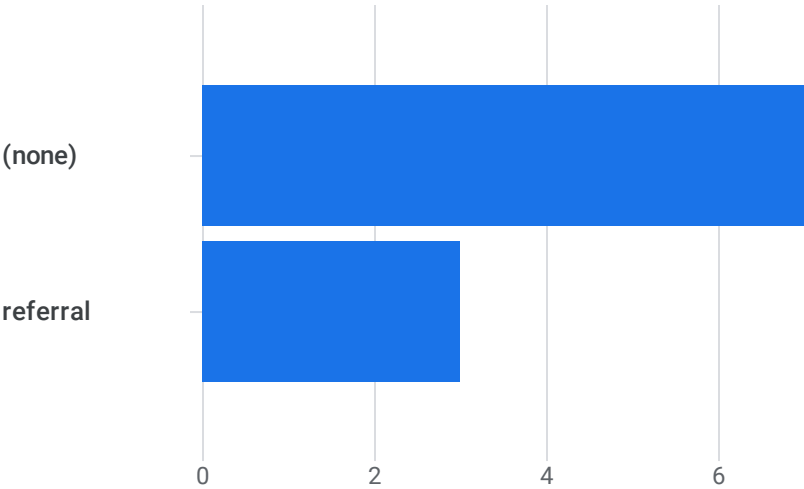
Total revenue ?

\$0.00



WHERE DO YOUR NEW USERS COME FROM?

New users by First user medium ▾



[View user acquisition](#) →

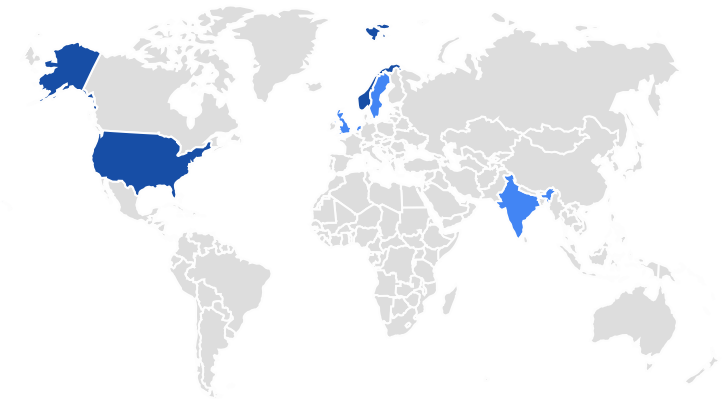
WHAT ARE YOUR TOP CAMPAIGNS?

Sessions ▾ by Session medium ▾

| SESSION MEDIUM | SESSIONS |
|----------------|----------|
| (none) | 10 |
| referral | 3 |

[View traffic acquisition](#) →

Users ▾ by Country

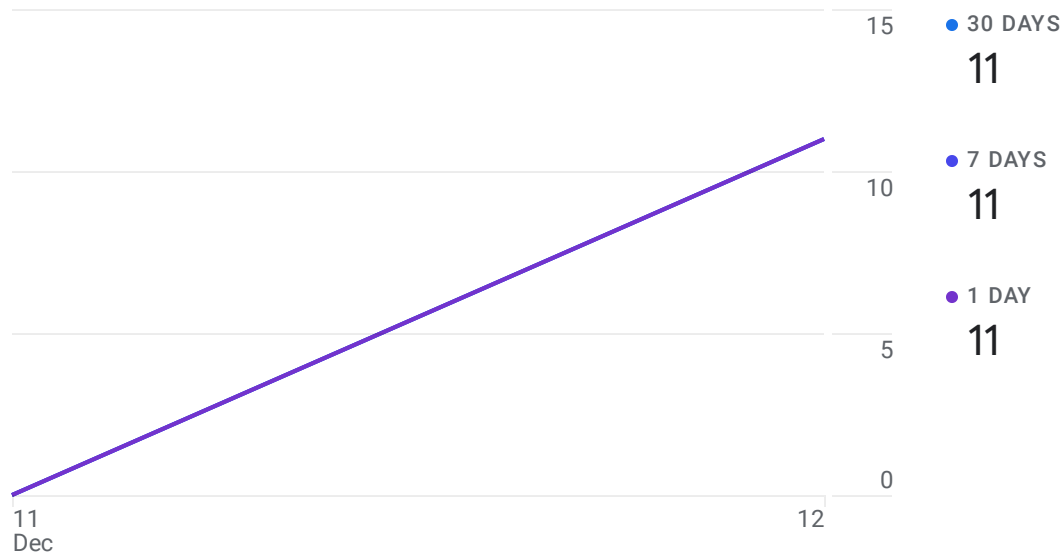


| COUNTRY | USERS |
|----------------|-------|
| United States | 4 |
| Norway | 3 |
| India | 1 |
| Netherlands | 1 |
| Sweden | 1 |
| United Kingdom | 1 |

[View countries](#) →

HOW ARE ACTIVE USERS TRENDING?

User activity over time



HOW WELL DO YOU RETAIN YOUR USERS?

User activity by cohort

Based on device data only

| | Week 0 | Week 1 | Week 2 | Week 3 | Week 4 | Week 5 |
|-----------------|--------|--------|--------|--------|--------|--------|
| All Users | 0.0% | 0.0% | 0.0% | 0.0% | 0.0% | 0.0% |
| Oct 31 - Nov 6 | | | | | | |
| Nov 7 - Nov 13 | | | | | | |
| Nov 14 - Nov 20 | | | | | | |
| Nov 21 - Nov 27 | | | | | | |
| Nov 28 - Dec 4 | | | | | | |
| Dec 5 - Dec 11 | | | | | | |

6 weeks ending Dec 11

[View retention →](#)

WHICH PAGES AND SCREENS GET THE MOST VIEWS?

Views by Page title and screen class

| PAGE TITLE AND SCREEN CLASS | VIEWS |
|-----------------------------|-------|
| Johannes Rønning | 45 |
| Django Blog | 1 |

[View pages and screens →](#)

WHAT ARE YOUR TOP EVENTS?

Event count by Event name

| EVENT NAME | EVENT COUNT |
|-----------------|-------------|
| page_view | 46 |
| user_engagement | 36 |
| scroll | 14 |
| session_start | 13 |
| first_visit | 10 |

[View events →](#)

WHAT ARE YOUR TOP CONVERSIONS?

Conversions by Event name

| EVENT NAME | CONVERSIONS |
|-------------------|-------------|
| No data available | |

[View conversions →](#)

WHAT ARE YOUR TOP SELLING PRODUCTS?

Ecommerce purchases by Item name


ITEM NAME ECOMMERCE PUR...

No data available

[View items](#) →

HOW DOES ACTIVITY ON YOUR PLATFORMS COMPARE?

Conversions ▼ by Platform



[View tech details](#) →