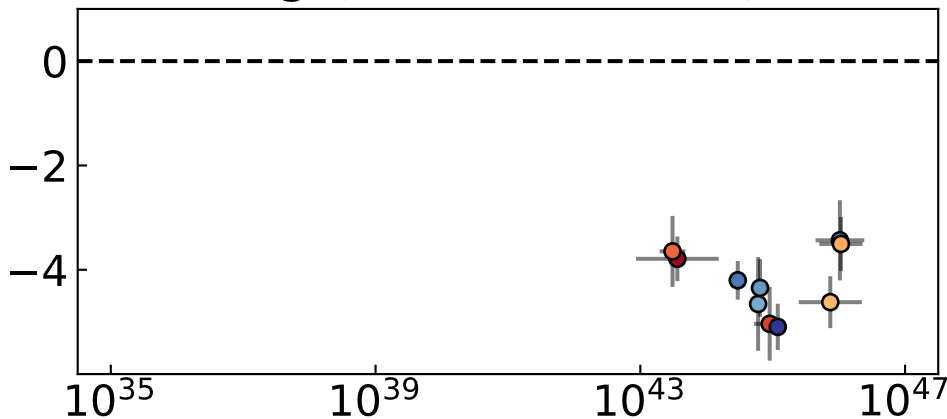
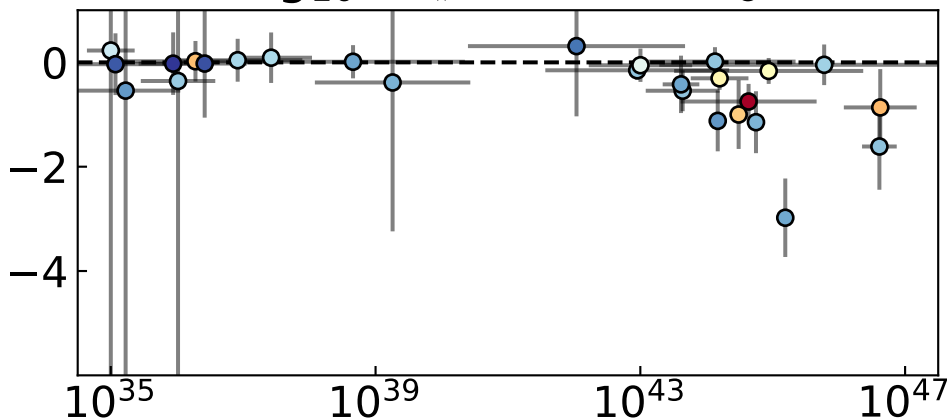


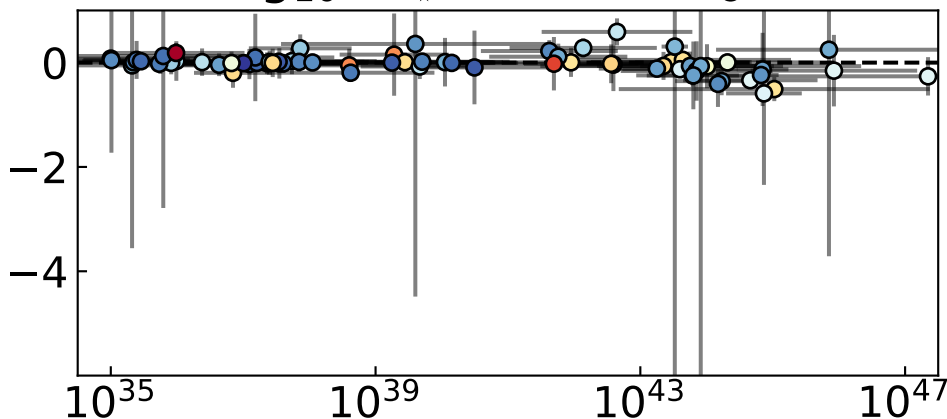
$4.5 \leq \log_{10} (M_{\star}^{\text{AGN} + \text{Stellar}} / M_{\odot}) < 6.5$



$6.5 \leq \log_{10} (M_{\star}^{\text{AGN} + \text{Stellar}} / M_{\odot}) < 8.5$



$8.5 \leq \log_{10} (M_{\star}^{\text{AGN} + \text{Stellar}} / M_{\odot}) < 10.5$



$L_{\text{AGN}} / \text{erg s}^{-1}$

Redshift