

[illegible]


Outline

Data
Problem
Methods
Results
Conclusions
Improvements






Data

- Dark Chocolate Review (2006-2021)
 - 10 Variables
 - Decrease in Chocolate Reviews
- 


Problem

What features best predict dark chocolate rating?



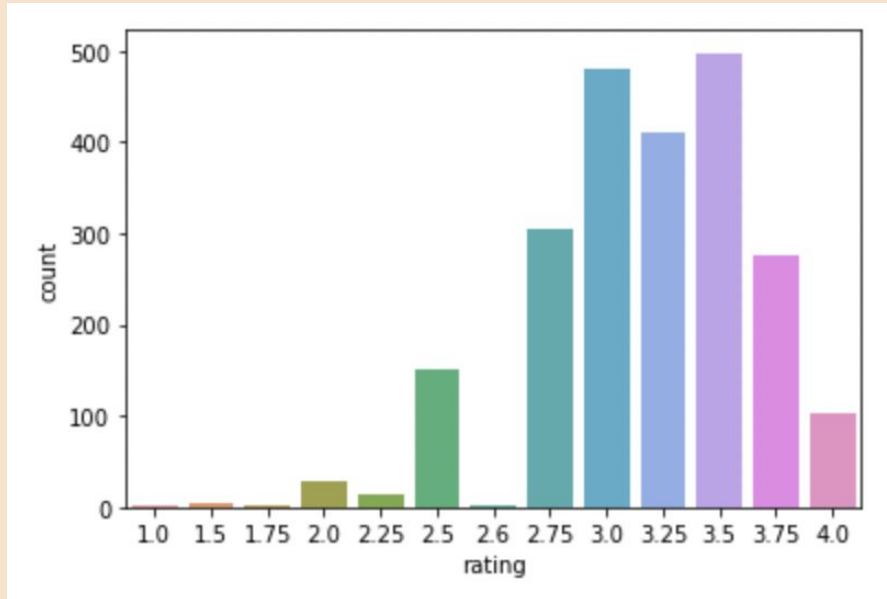


Methods

- Clean and Filter Collected Data
 - Analyze Data
 - Narrowed Down Variables
 - Visualize Data
 - Summarize Data
 - Altered Data to get Best Model
- 

Results

Counts of Rating



Rating Scale

- 4.0 - 5.0 = Outstanding
- 3.5 - 3.9 = Highly Recommended
- 3.0 - 3.49 = Recommended
- 2.0 - 2.9 = Disappointing
- 1.0 - 1.9 = Unpleasant

Results

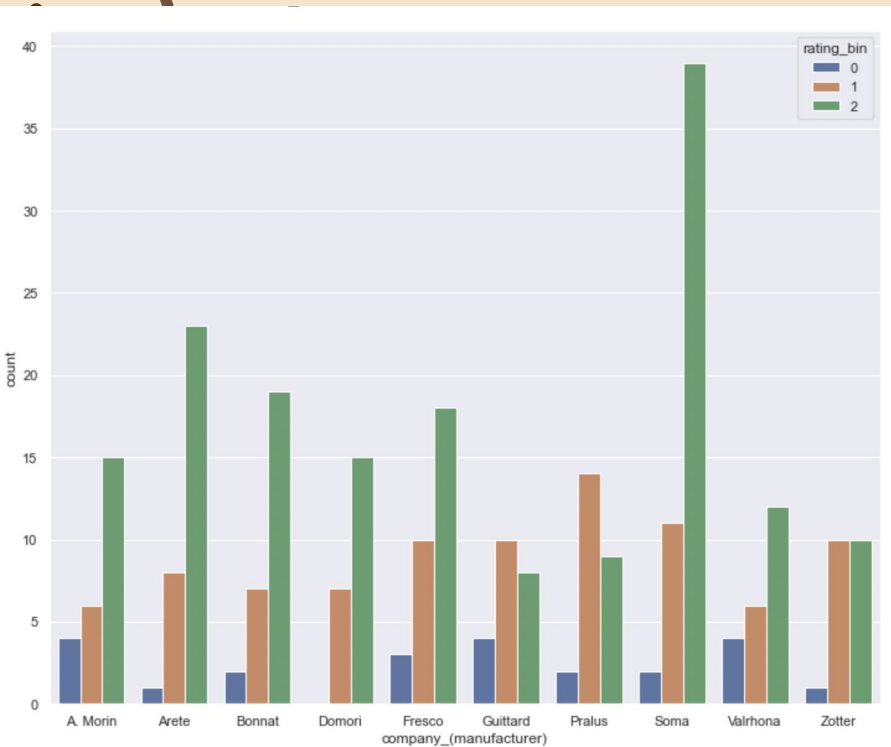
Rating Scale

0 = Disappointing & Unpleasant

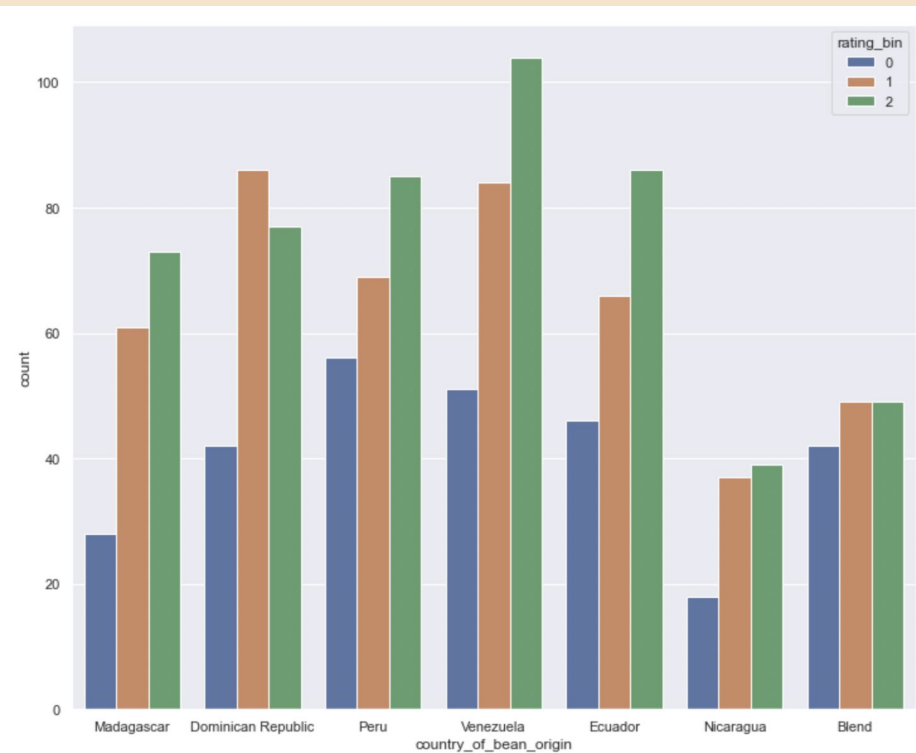
1 = Recommended ←←←←←↑

2 = Outstanding and Highly ↑

Manufacturer Rating Count



Bean Origin Rating Count



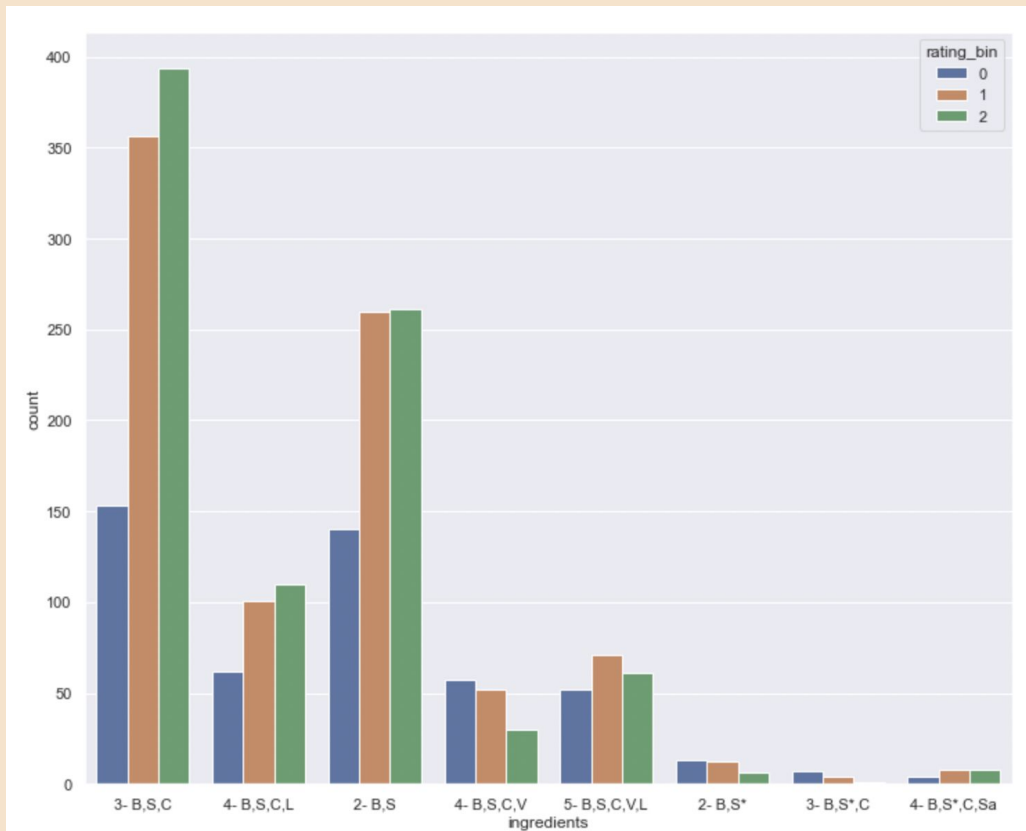
Ingredients Rating Count

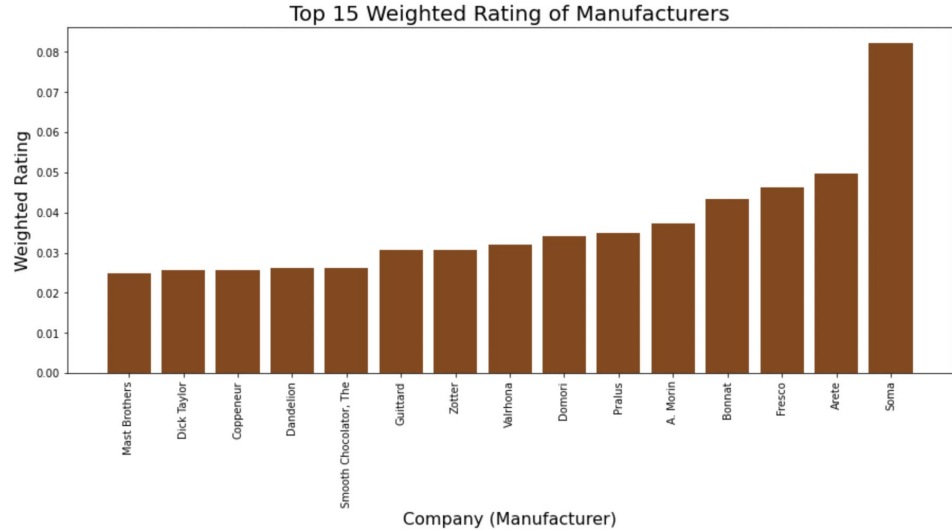
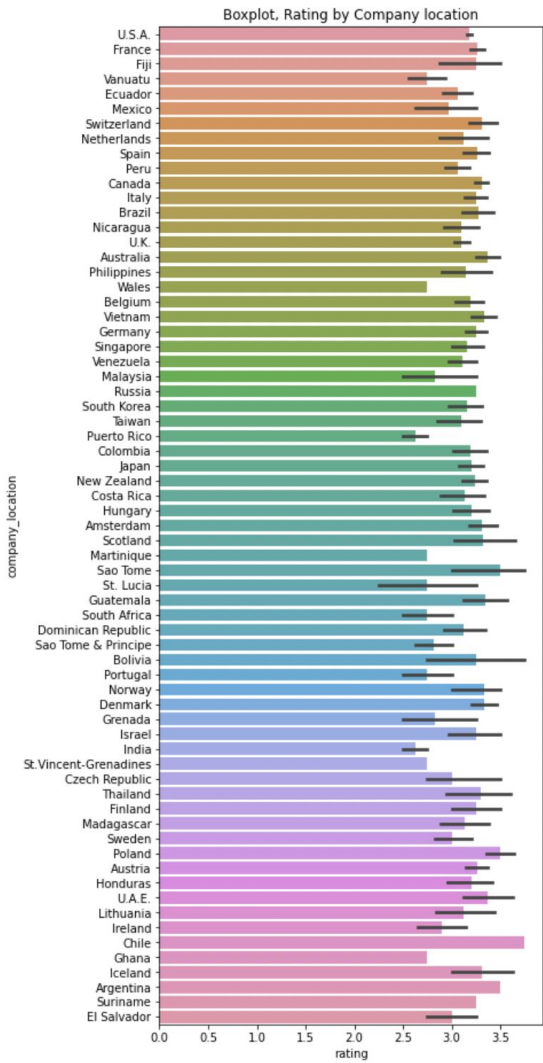
Rating Scale

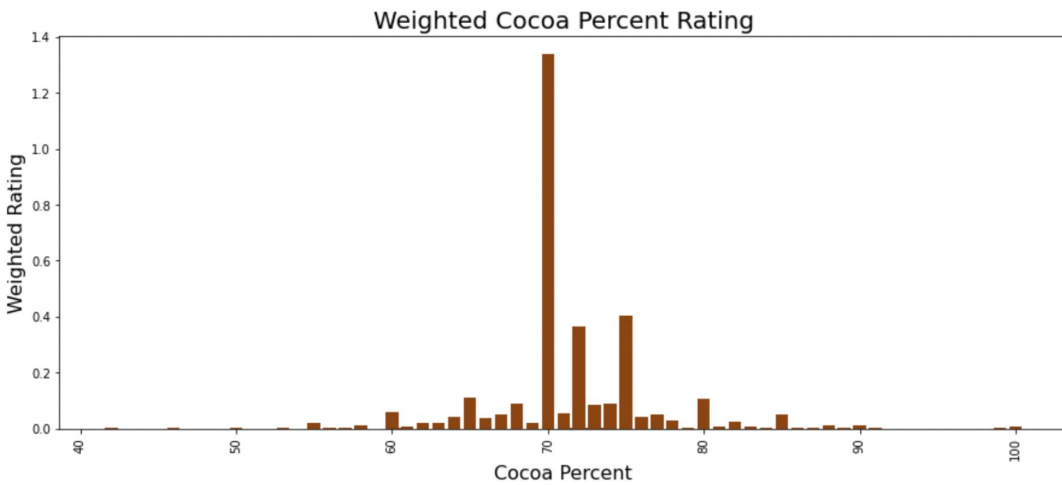
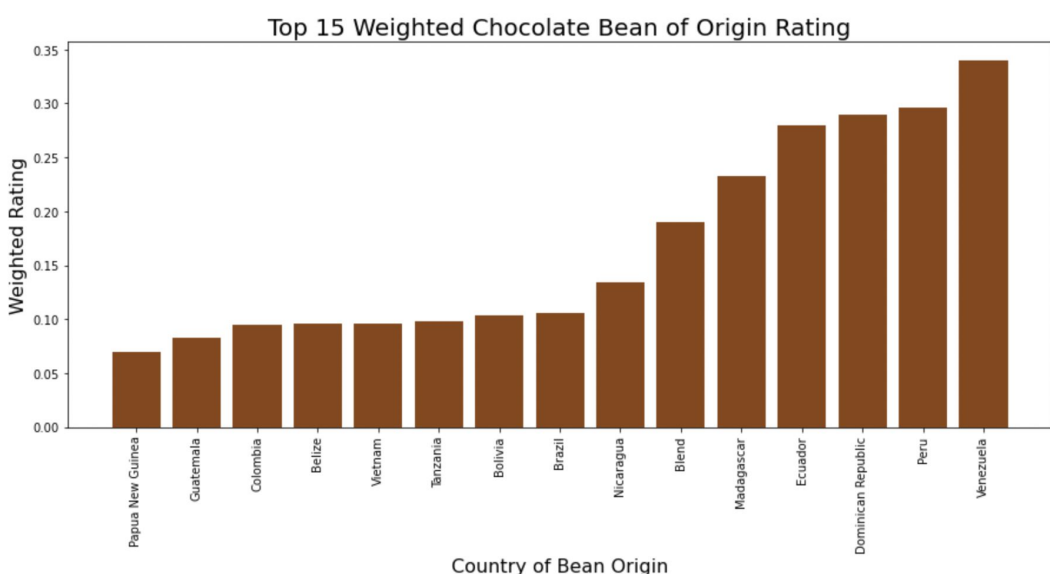
0 = Disappointing & Unpleasant

1 = Recommended ←←←←←↑

2 = Outstanding and Highly ↑







Results

First Model

Training accuracy: 0.7879499217527387
Validation accuracy: 0.6018735362997658

```
1 accuracy_score(y_test, test_preds)
```

```
0.6221441124780316
```

Drop:
Columns:
S.B.O.B.N., Char. , & ref #

Second Model

```
Training accuracy: 0.8380281690140845  
Validation accuracy: 0.7728337236533958
```

```
accuracy_score(y_test, test_preds)
```

```
0.7803163444639719
```

Drop:
Columns:
S.B.O.B.N. & Char.

Best Model



Training accuracy: 0.8227016885553471

Validation accuracy: 0.8033707865168539

```
accuracy_score(y_test, test_preds)
```

0.8210526315789474

Drop:

Columns:

S.B.O.B.N., Char., & ref #

VC:

Company>1

Com_loc >10

Bean_ori>10

Ingredients>10



Word Cloud





Conclusions



- Model accuracy 80%
- Best in Prediction of Plain Dark Chocolate Bars
- Our recommendation:
 - Manufacturer: Soma
 - Bean of Origin: Venezuela
 - Cocoa Percent: 70%
 - Ingredients: Bean, Sugar, Cocoa Butter
 - "Cocoa, Creamy, Nutty"



Improvements/ Next Step

- Web scrape more data
- Try to incorporate characteristics
- Do more feature engineering
- Understand the untouched column



The image features a light beige background with a pattern of small, elongated confetti pieces in various colors including dark brown, light brown, white, and reddish-brown. These pieces are scattered across the entire frame, creating a festive and celebratory atmosphere. In the center of the image, the words "Thank You" are written in a large, bold, orange-brown sans-serif font.

Thank You



*For any additional questions,
please contact us via email.*

Email:

jrjohnso@bsc.edu

qsou@bsc.edu

jtjones1@bsc.edu