

Sales Report

Selecione a Data

01/09/2013



01/12/2014



118,73 Mi

Total de Vendas

1,13 Mi

Unidades Vendidas

101,83 Mi

Soma de COGS

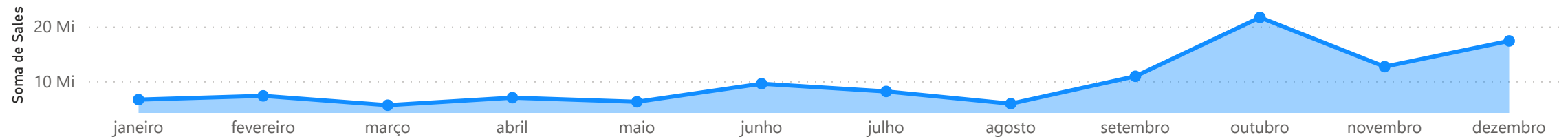
127,93 Mi

Vendas Brutas

9,21 Mi

Soma de Discounts

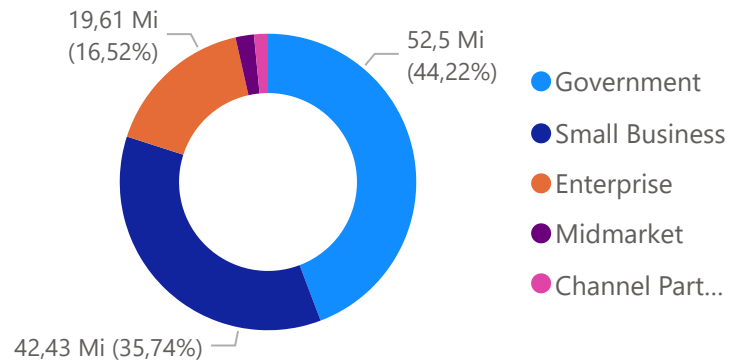
Soma de Sales por Mês



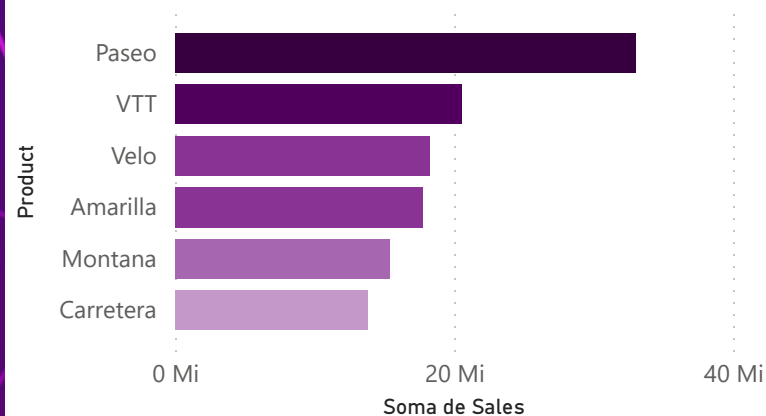
Sales X Segmento

Bar chart

Pie chart



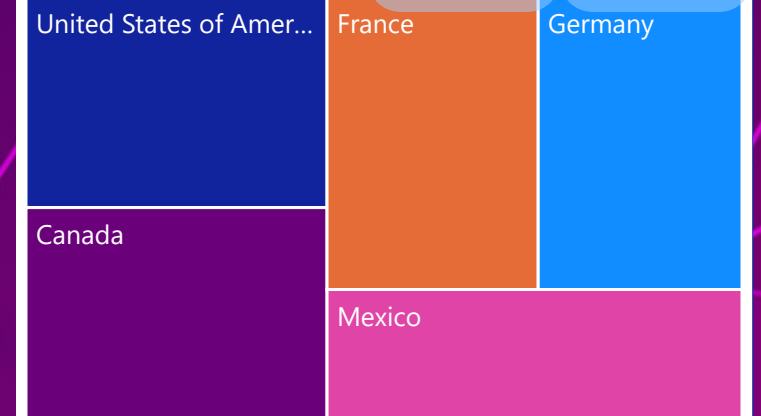
Sales X Product



Sales X Country

Tremap

MapChart



Report de Lucro detalhado

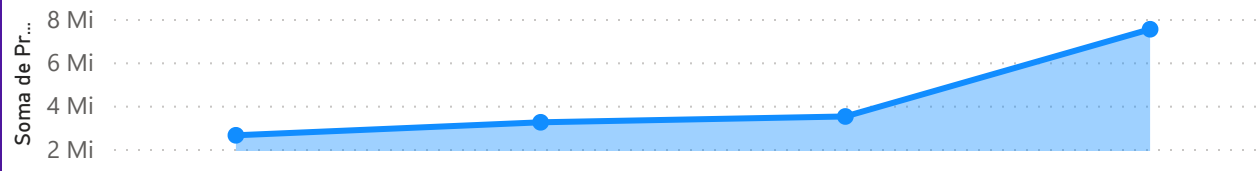
Selecione a Data

2013

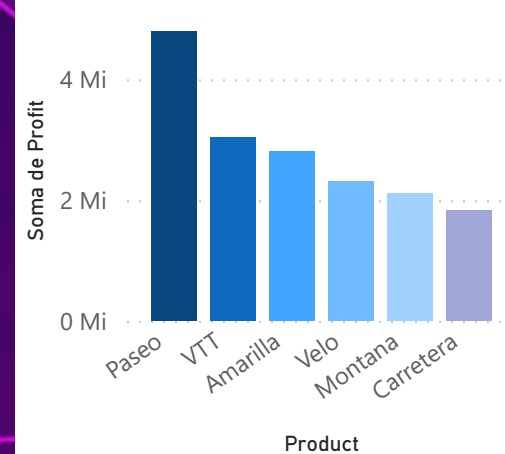
2014



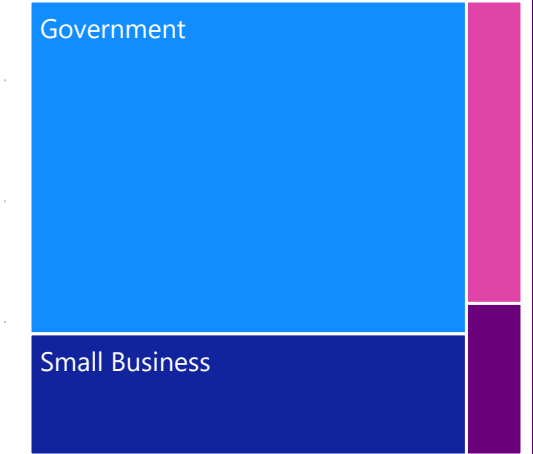
Soma de Profit por Trimestre



Soma de Profit por Product



Soma de Profit por Segment



Ano

2013

Country

Soma de Profit
16.893.702,26

2013

3.878.464,51

2014

13.015.237,75

Canada
803.671,78

France
811.332,17

Germany
1.118.219,47

Mexico
592.670,26

Soma de Profit por Trimestre

● Aumentar ● Diminuir ● Total

