

# Relatório de Vendas

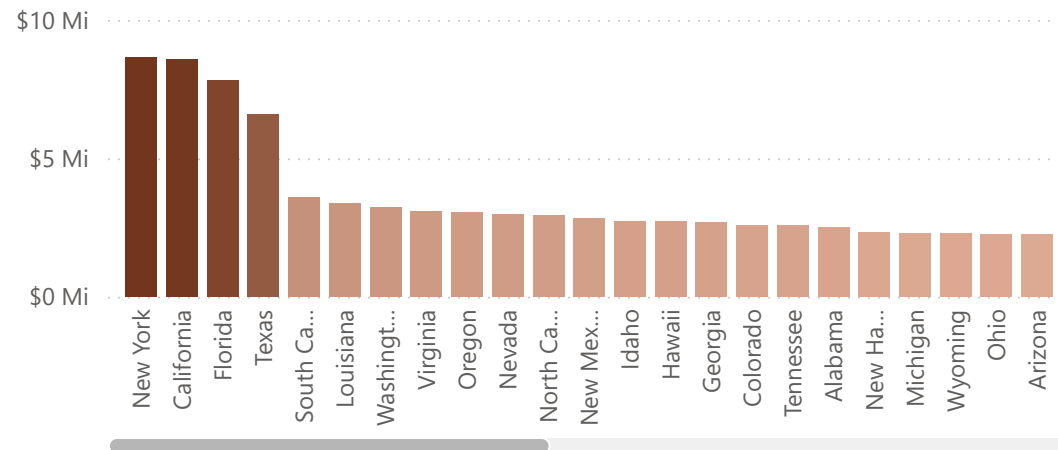
\$120,17 Mi

Total Vendas

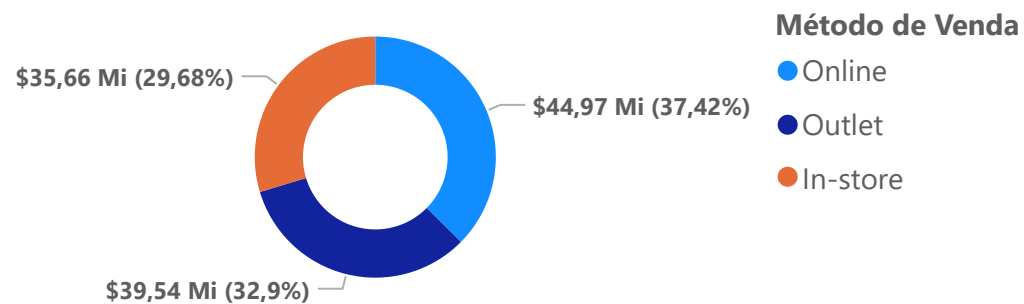
2 Mi

Unidades Vendidas

## Vendas por Estado



## Vendas por Método



Vendas

Lucro

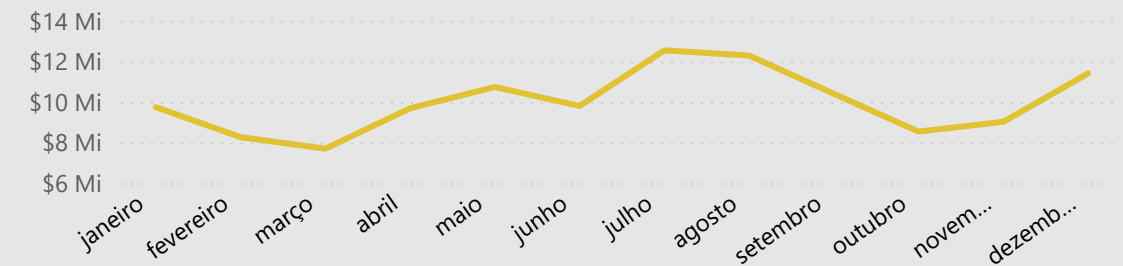
Árvore Hierárquica

Dados Detalhados

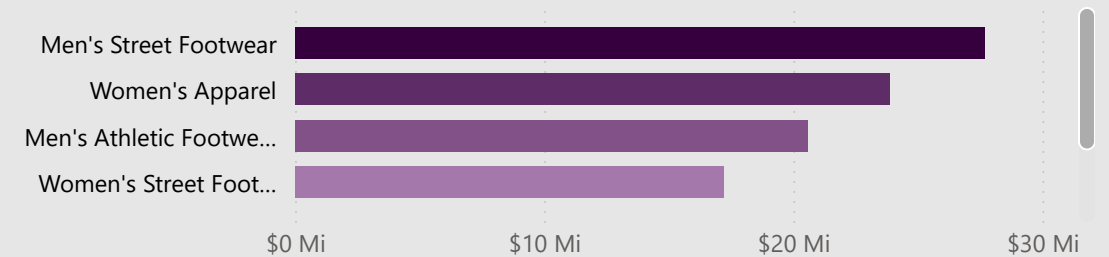
2020

2021

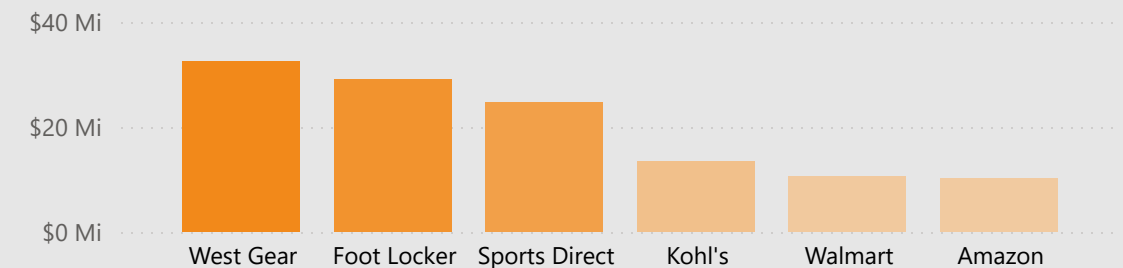
## Vendas por Mês



## Vendas por Produto



## Vendas por Varejista



# Relatório de Lucro

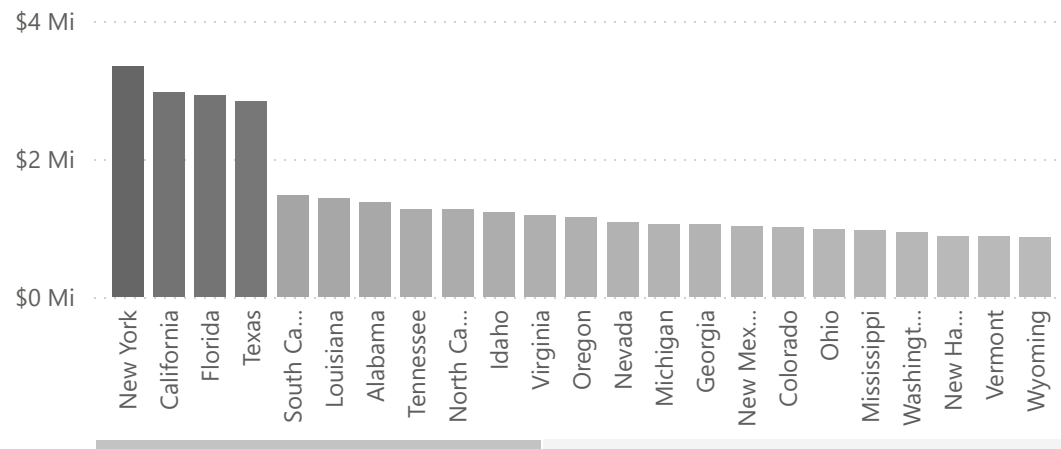
\$47,22 Mi

Total de Lucro

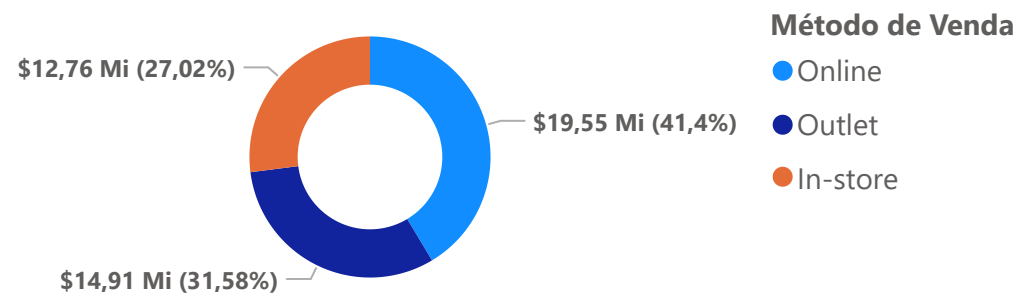
39,3%

Percentual de Lucro

## Lucro por Estado



## Lucro por Método



Vendas

Lucro

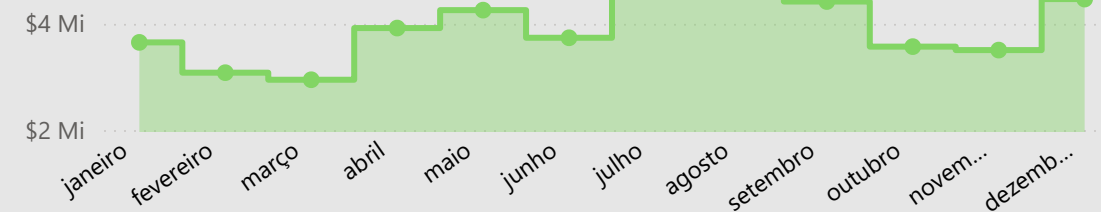
Árvore Hierárquica

Dados Detalhados


2020

2021


## Lucro por Mês



## Lucro por Produto



## Lucro por Varejista



# Árvore Hierárquica

Vendas

Lucro

Árvore Hierárquica

Dados Detalhados

Região



West

Estado



California

Cidade



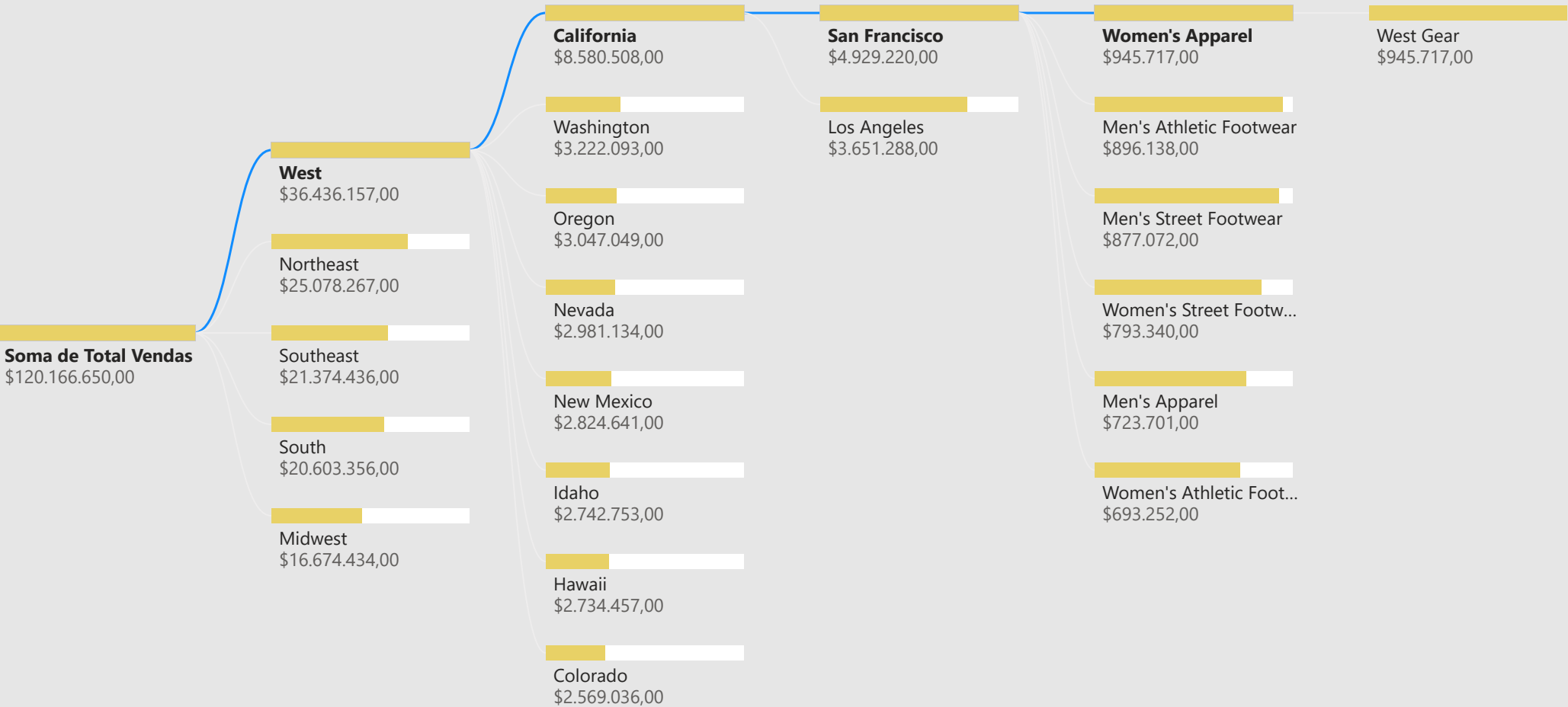
San Francisco

Produto



Women's Apparel

Varejista



# Dados Detalhados

Vendas

Lucro

Árvore Hierárquica

Dados Detalhados

Estado	Soma de Total Vendas	Soma de Lucro	Soma de Unidades Vend
<input type="checkbox"/> New York	\$8.670.464,00	\$3.335.559,07	
<input type="checkbox"/> New York	\$5.676.160,00	\$2.114.664,41	
<input type="checkbox"/> Men's Street Footwear	\$1.168.609,00	\$608.361,17	
<input type="checkbox"/> Foot Locker	\$798.289,00	\$417.299,81	
<input type="checkbox"/> Walmart	\$336.804,00	\$178.440,84	
<input type="checkbox"/> Sports Direct	\$33.516,00	\$12.620,52	
<input type="checkbox"/> Women's Apparel	\$1.115.518,00	\$310.428,70	
<input type="checkbox"/> Men's Athletic Footwear	\$901.528,00	\$298.303,79	
<input type="checkbox"/> Women's Street Footwear	\$772.791,00	\$292.798,43	
<input type="checkbox"/> Men's Apparel	\$978.416,00	\$322.763,00	
<input type="checkbox"/> Women's Athletic Footwear	\$739.298,00	\$282.009,32	
<input type="checkbox"/> Albany	\$2.994.304,00	\$1.220.894,66	
Total	\$120.166.650,00	\$47.224.967,70	