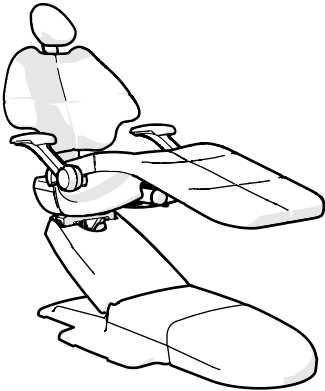


# A-dec 500 Installation Sequence Map



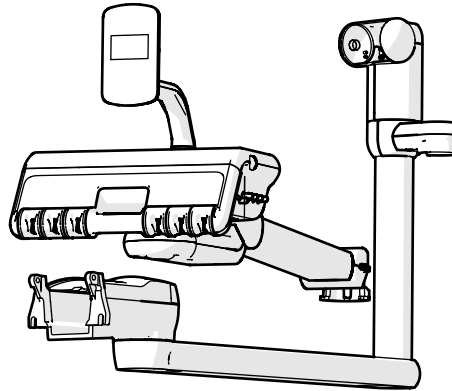
## A-dec 511 Dental Chair with A-dec 500 Delivery Systems and Supporting Modules Installation Sequence

1



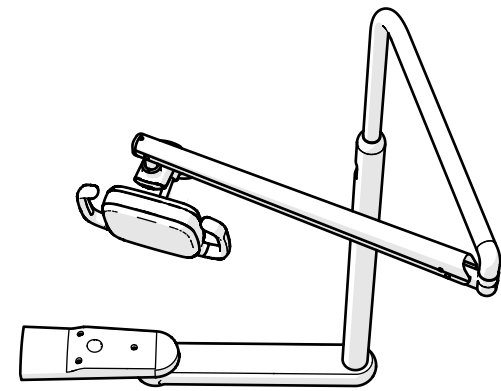
A-dec 511 Dental Chair  
Installation Guide  
86.0648.00

2



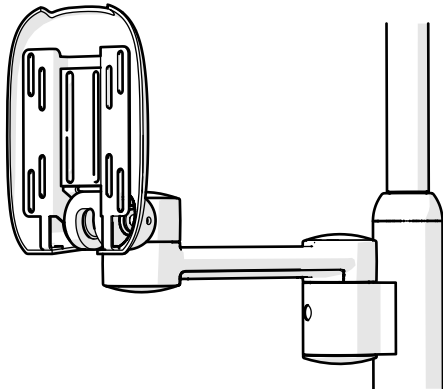
A-dec 532/533 Delivery System  
Installation Guide  
86.0479.00

3




A-dec 572L Dental Light on  
A-dec 511 Dental Chair  
Installation Guide  
86.0795.00

4



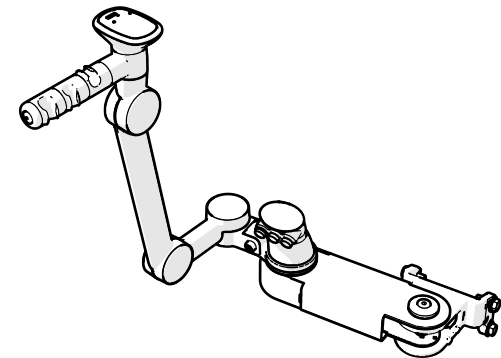
A-dec 482/381 Monitor Mount  
Installation Guide  
86.0410.00

5



A-dec 461 Support Center  
Installation Guide  
86.0387.00

6



Assistant's Instrumentation  
Installation Guides  
A-dec 551 – 86.0388.00



**A-dec Headquarters, 2601 Crestview Drive, Newberg, OR 97132 USA**  
Tel: 1.800.547.1883 Within USA/Canada, Tel: 1.503.538.7478 Outside USA/Canada  
[www.a-dec.com](http://www.a-dec.com)

*A-dec Inc. makes no warranty of any kind with regard to the content in this document including, but not limited to, the implied warranties of merchantability and fitness for a particular purpose.*



86.0752.00 Rev A  
Copyright 2019 A-dec Inc.  
All rights reserved.  
IGrphland9