



## Sales Report

Selecione a data

01/09/2013

01/12/2014



118,73 Mi

Total de Vendas

1,13 Mi

Unidades Vendidas

9,21 Mi

Soma de Descontos

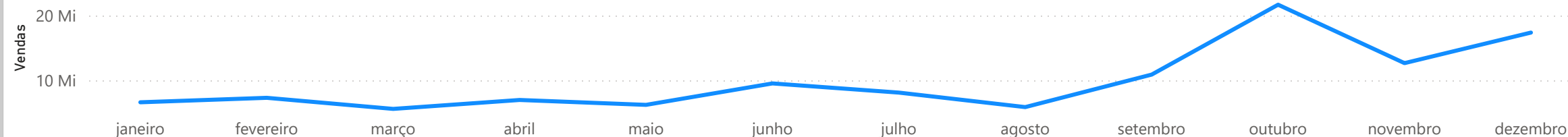
16,89 Mi

Lucro Total

101,83 Mi

Soma de COGS

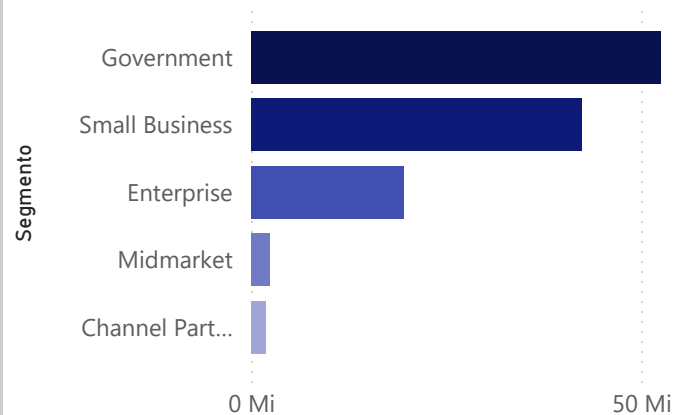
### Vendas por Mês



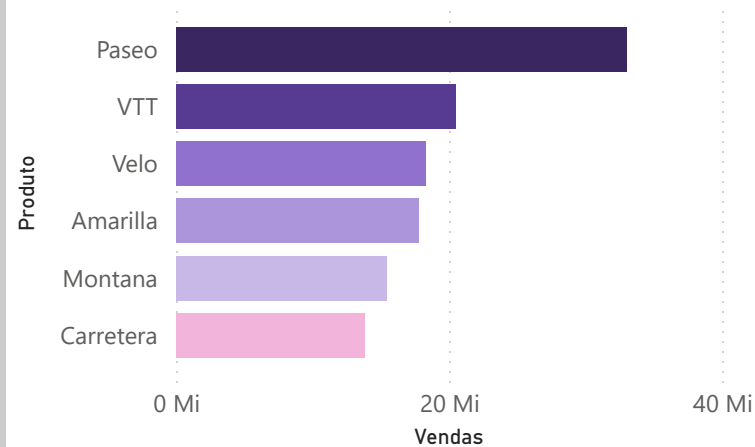
### Vendas x Segmento

Pizza

Barras



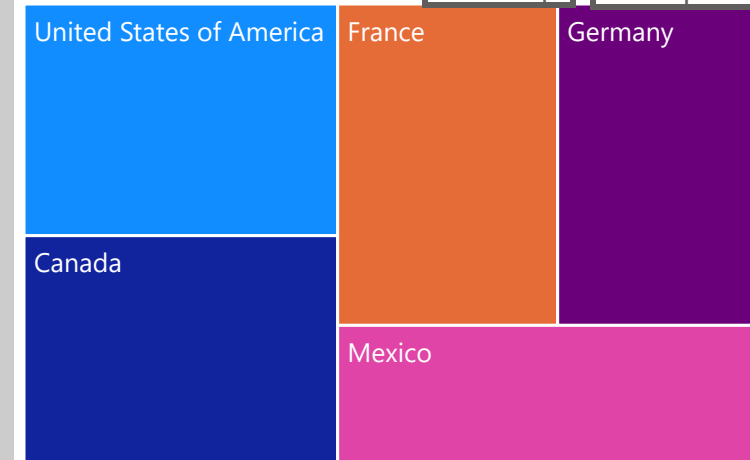
### Vendas por Produto



### Treemap Vendas x País

Treemap

Mapa



# Report de Lucro Detalhado

2013

2014

Ano

2013

País

**Lucro Total**  
16.893.702,26

2014

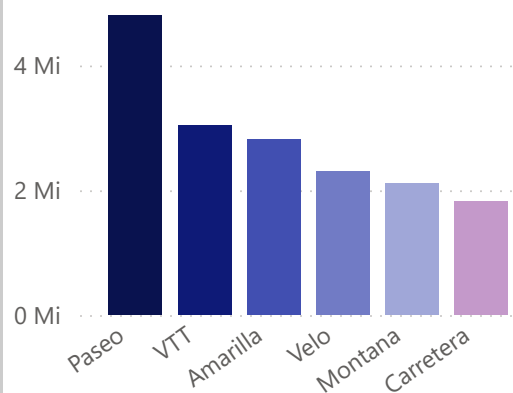
13.015.237,75

**2013**

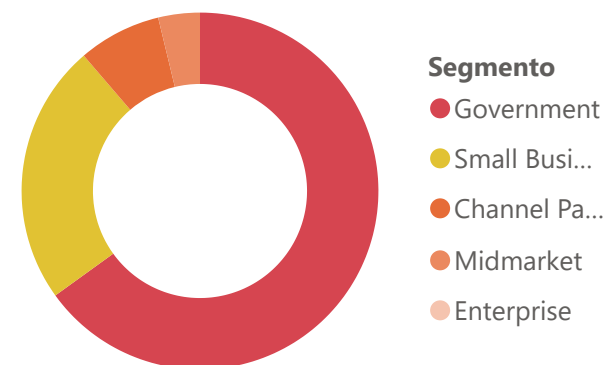
3.878.464,51

Germany  
1.118.219,47France  
811.332,17Canada  
803.671,78Mexico  
592.670,26United States of Ame...  
552.570,83

Lucro por Produto



Lucro por Segmento



Lucro por Trimestre

● Aumentar ● Diminuir ● Total

