

PRISM INSURANCE PVT. LTD.

Policy Number

All

Claim Number

All

CustomerID

All

Premium Amount

5.97M

Coverage Amount

600.33M

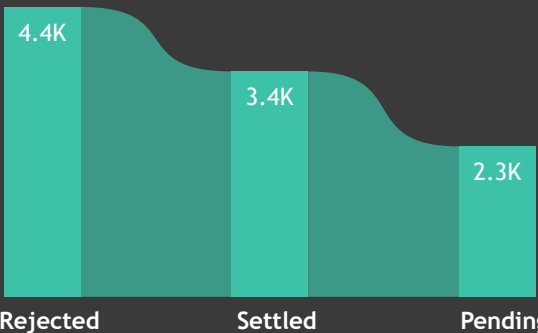
Claim Amount

16.90M

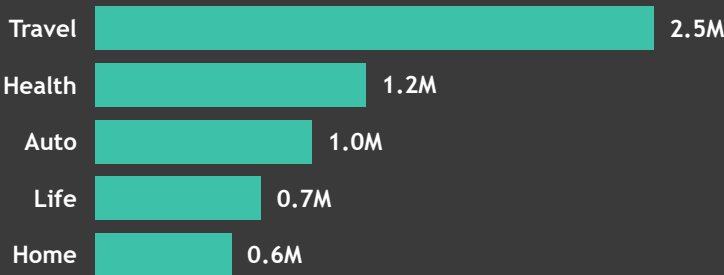
Female
5000

Male
5000

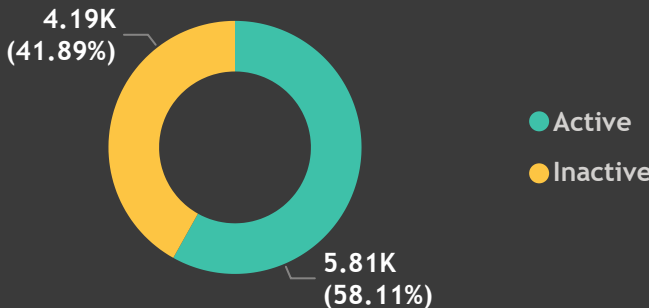
Number of Claims by Claim Status




Premium Amount by Policy Type



Count of Active/Inactive Policies



Claim Amount by Age Group



PolicyType	Pending	Rejected	Se
Auto	20,810,615.30	40,638,536.48	32,9
Health	27,682,791.20	52,401,928.42	40,0
Home	13,001,816.73	27,406,202.63	20,6
Life	17,259,587.93	33,722,751.49	23,1
Total	135,815,359.94	261,565,030.54	202,95



PolicyNumber	CustomerID	ClaimNumber	Age	Gender	CoverageAmount	PremiumAmount	PolicyStartDate	PolicyEndDate	PolicyType	ClaimStatus	ClaimDate	ClaimAmount	Age
P1	C1	C1	73	Female	33,175.10	240.64	13 February 2024	13 February 2025	Auto	Rejected		0.00	73
P10	C10	C10	44	Male	88,203.38	607.42	15 August 2023	15 August 2024	Travel	Pending	31 October 2023	5,118.08	44
P100	C100	C100	23	Male	87,942.50	690.52	06 December 2023	06 December 2024	Travel	Settled	19 April 2024	1,956.89	23
P1000	C1000	C1000	64	Male	57,183.25	744.60	28 March 2024	28 March 2025	Life	Settled	08 February 2025	1,684.92	64
P10000	C10000	C10000	44	Male	104,709.99	210.96	31 July 2023	31 July 2024	Life	Settled	10 April 2024	2,092.75	44
P1001	C1001	C1001	82	Female	65,868.12	426.09	03 December 2023	03 December 2024	Health	Rejected		0.00	82
P1002	C1002	C1002	54	Male	87,955.82	619.54	15 November 2023	15 November 2024	Life	Settled	15 July 2024	1,242.14	54
P1003	C1003	C1003	48	Female	65,727.85	440.81	02 February 2024	02 February 2025	Home	Pending	30 November 2024	3,079.57	48
P1004	C1004	C1004	39	Male	102,890.02	324.10	29 November 2023	29 November 2024	Home	Rejected		0.00	39
P1005	C1005	C1005	71	Female	71,450.99	369.15	22 March 2024	22 March 2025	Life	Settled	04 December 2024	883.20	71
P1006	C1006	C1006	46	Male	53,043.28	208.67	11 September 2023	11 September 2024	Travel	Rejected		0.00	46
P1007	C1007	C1007	39	Female	17,992.85	864.01	09 November 2023	09 November 2024	Life	Settled	14 May 2024	2,668.05	39
P1008	C1008	C1008	42	Male	36,553.11	528.29	02 November 2023	02 November 2024	Life	Rejected		0.00	42
P1009	C1009	C1009	34	Female	18,900.37	367.12	09 August 2023	09 August 2024	Travel	Rejected		0.00	34
P101	C101	C101	72	Female	33,225.14	545.35	15 June 2024	15 June 2025	Health	Rejected		0.00	72
P1010	C1010	C1010	50	Male	28,388.56	213.26	16 August 2023	16 August 2024	Travel	Pending	19 November 2023	4,328.71	50
P1011	C1011	C1011	40	Female	96,734.30	439.98	11 November 2023	11 November 2024	Travel	Pending	25 July 2024	3,991.31	40
P1012	C1012	C1012	66	Male	85,012.57	104.86	29 March 2024	29 March 2025	Travel	Settled	16 June 2024	3,969.50	66
P1013	C1013	C1013	85	Female	77,351.91	615.03	13 January 2024	13 January 2025	Health	Rejected		0.00	85
P1014	C1014	C1014	53	Male	30,079.07	707.11	20 January 2024	20 January 2025	Travel	Pending	22 February 2024	3,418.68	53
P1015	C1015	C1015	29	Female	20,841.97	116.11	03 October 2023	03 October 2024	Life	Pending	22 January 2024	2,315.21	29
P1016	C1016	C1016	24	Male	44,888.74	981.69	25 September 2023	25 September 2024	Health	Rejected		0.00	24
P1017	C1017	C1017	32	Female	23,762.16	803.14	05 July 2024	05 July 2025	Travel	Rejected		0.00	32
P1018	C1018	C1018	61	Male	102,577.04	406.41	24 September 2023	24 September 2024	Travel	Rejected		0.00	61
P1019	C1019	C1019	19	Female	32,892.17	321.82	14 January 2024	14 January 2025	Travel	Settled	26 March 2024	3,539.84	19
P102	C102	C102	22	Male	58,213.06	993.57	21 January 2024	21 January 2025	Life	Rejected		0.00	22
P1020	C1020	C1020	64	Male	87,503.89	737.85	07 May 2024	07 May 2025	Health	Rejected		0.00	64
P1021	C1021	C1021	29	Female	102,242.05	594.64	25 March 2024	25 March 2025	Travel	Settled	22 April 2024	2,618.87	29
P1022	C1022	C1022	68	Male	44,666.22	442.57	12 February 2024	12 February 2025	Life	Settled	08 February 2025	2,188.08	68
P1023	C1023	C1023	45	Female	21,260.00	1,071.56	02 December 2023	02 December 2024	Travel	Rejected		0.00	45
P1024	C1024	C1024	26	Male	66,863.74	228.50	21 May 2024	21 May 2025	Auto	Pending	04 April 2025	2,243.11	26
P1025	C1025	C1025	36	Female	107,525.23	353.75	02 May 2024	02 May 2025	Travel	Rejected		0.00	36
P1026	C1026	C1026	52	Male	46,944.22	376.09	06 April 2024	06 April 2025	Health	Settled	18 September 2024	2,494.95	52
P1027	C1027	C1027	64	Female	64,523.89	1,038.43	01 August 2023	01 August 2024	Health	Pending	21 October 2023	970.72	64



Customer Name	Score	Sentiment	Feedback
Aaron Collins	0.01	negative	Website was down when I needed to access my account, inconvenient.
Adam Foster	0.93	positive	Had a great experience with the claims department.
Allison Sanders	0.03	negative	Had trouble accessing my account online.
Amanda Bailey	0.89	positive	Great coverage options, very happy with my choice.
Amanda Scott	0.05	negative	Policy rates increased without notice, not happy.
Amy Rivera	0.96	positive	Found a better policy with another company, but service here was excellent.
Andrew Baker	0.98	positive	Professional and courteous staff, very satisfied.
Angela Lewis	0.95	positive	Had a great experience, would recommend to others.
Anna Bennett	0.18	negative	Policy rates are a bit high, but good coverage.
Anthony Campbell	0.05	negative	Had trouble understanding the coverage details.
Benjamin Rogers	0.93	positive	Smooth claim process, very pleased with the outcome.
Bradley Brooks	0.92	positive	Claims process was very efficient, happy with the outcome.
Brian Walker	0.07	negative	Unclear policy terms, need more transparency.
Brittany Phillips	0.94	positive	Convenient payment options, very pleased.
Brvan Torres	0.22	negative	Had an issue with billing, but it was resolved quickly.

