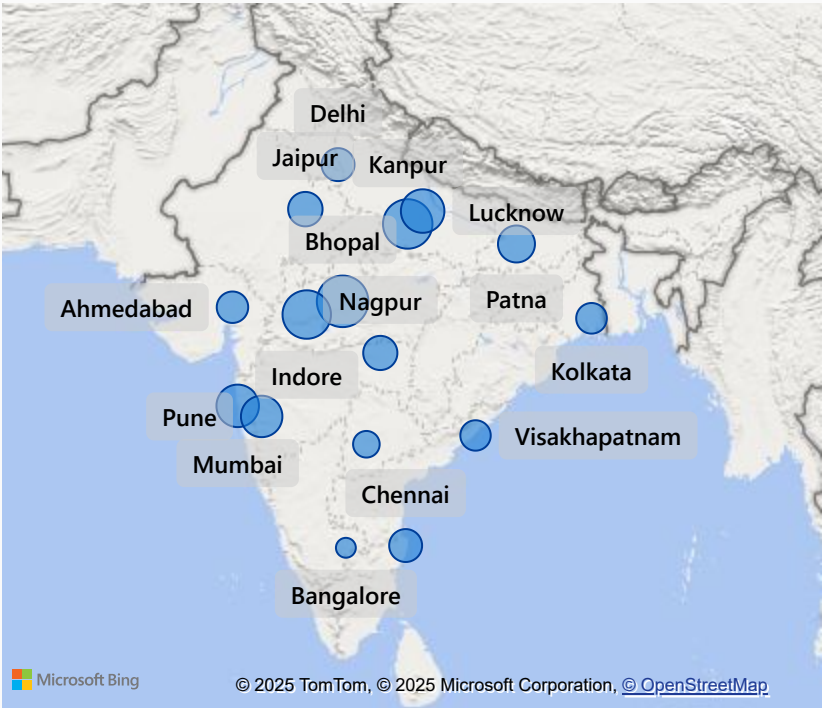





Sales Distribution Across Indian Cities



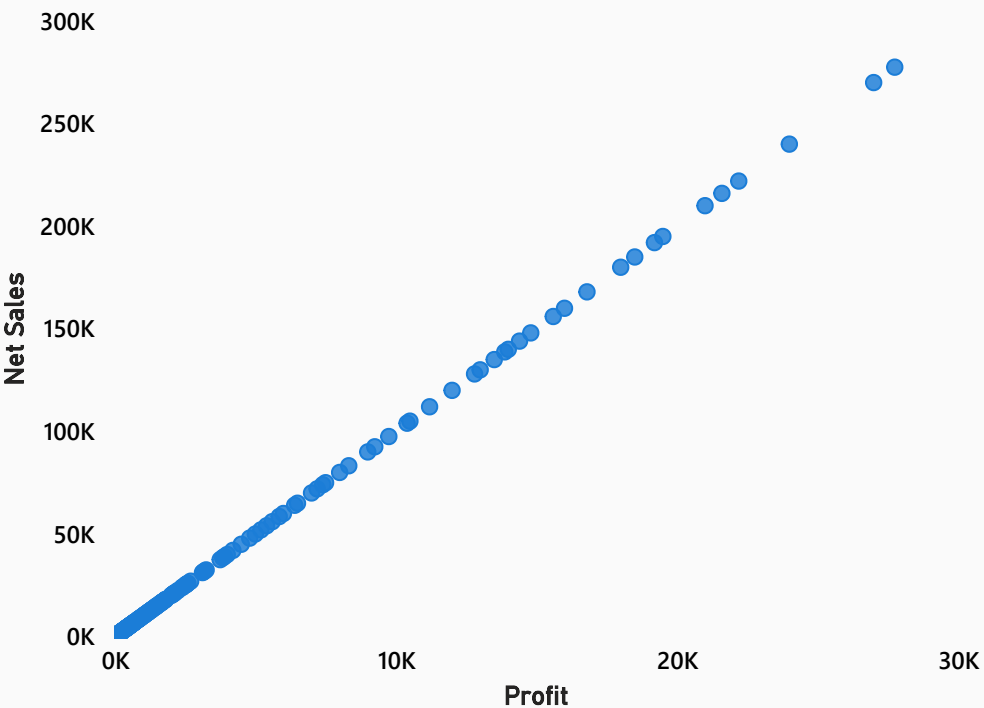
3510

Total Orders

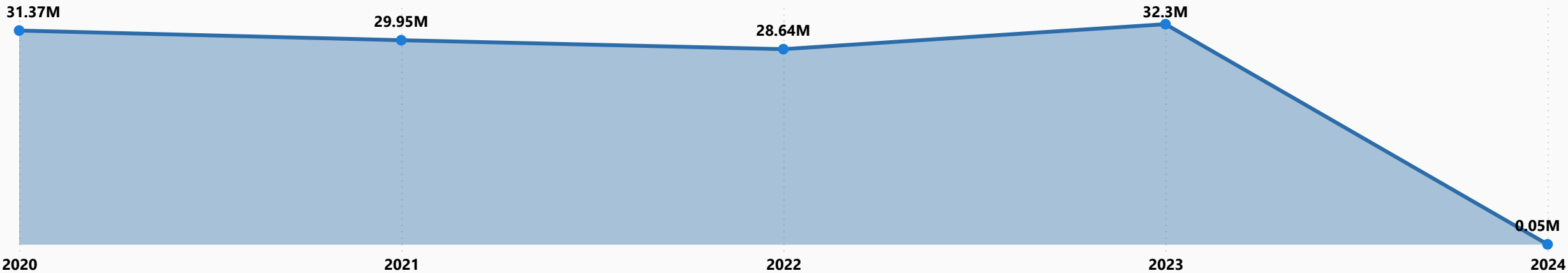
Average Discount by Promotion Categories



Profit vs Net Sales



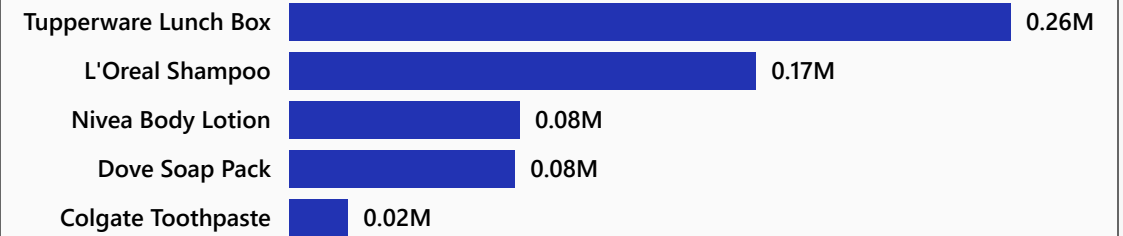
Yearly Sales Trends (2020-2024)



### Top 5 Products by Sales



### Bottom 5 Products by Sales



### Top 5 Products by Quantity



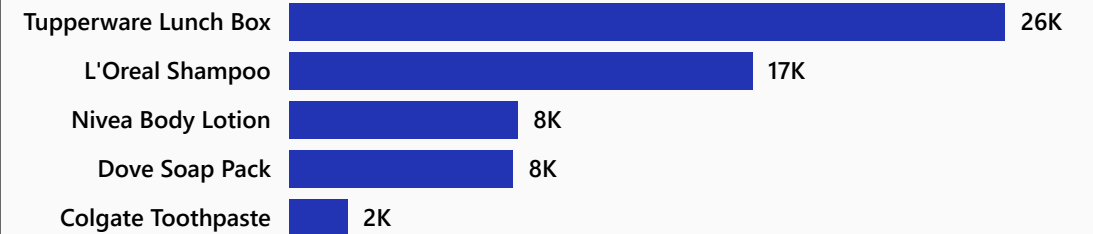
### Bottom 5 Products by Quantity




### Top 5 Products by Profit




### Bottom 5 Products by Profit



Date Filter 1

01/01/2020 

01/01/2024 



Total Sales




Total Profit




Total Quantity Sold



Date Filter 2

01/01/2020 

01/01/2024 



Total Sales



Total Profit



Total Quantity Sold



CustomerID	OrderID	Product ID	PromotionID	Date	Discount	Discount Percentage	Total Sales	Net Sales	Price per Unit (INR)	Units Sold	Profit
10	1	P004	0	04/02/2020	0.00	0	129998	129,998.00	64999	2	12,999.80
11	10	P009	PR001	06/04/2022	1,399.60	20	6998	5,598.40	3499	2	559.84
42	100	P019	0	17/08/2020	0.00	0	5999	5,999.00	5999	1	599.90
1	1000	P029	0	11/01/2021	0.00	0	198	198.00	99	2	19.80
47	1001	P025	0	10/09/2023	0.00	0	26997	26,997.00	8999	3	2,699.70
19	1002	P027	0	06/02/2021	0.00	0	2097	2,097.00	699	3	209.70
43	1003	P026	0	17/02/2021	0.00	0	5499	5,499.00	5499	1	549.90
15	1004	P015	0	07/06/2020	0.00	0	25497	25,497.00	8499	3	2,549.70
9	1005	P009	PR001	31/05/2021	1,399.60	20	6998	5,598.40	3499	2	559.84
11	1006	P004	PR001	08/04/2020	25,999.60	20	129998	103,998.40	64999	2	10,399.84
20	1007	P006	0	03/01/2022	0.00	0	14998	14,998.00	7499	2	1,499.80
29	1008	P030	0	18/06/2022	0.00	0	399	399.00	399	1	39.90
34	1009	P021	PR001	14/05/2023	519.60	20	2598	2,078.40	1299	2	207.84
38	101	P019	0	16/12/2021	0.00	0	11998	11,998.00	5999	2	1,199.80
27	1010	P014	0	12/09/2021	0.00	0	14997	14,997.00	4999	3	1,499.70
44	1011	P029	0	24/09/2022	0.00	0	99	99.00	99	1	9.90
24	1012	P004	0	01/01/2020	0.00	0	64999	64,999.00	64999	1	6,499.90
3	1013	P001	PR001	26/05/2020	15,999.80	20	79999	63,999.20	79999	1	6,399.92
13	1014	P005	0	11/06/2023	0.00	0	92499	92,499.00	92499	1	9,249.90
35	1015	P005	0	23/10/2022	0.00	0	277497	277,497.00	92499	3	27,749.70
12	1016	P004	0	04/02/2023	0.00	0	129998	129,998.00	64999	2	12,999.80
19	1017	P023	0	13/11/2022	0.00	0	1499	1,499.00	1499	1	149.90
6	1018	P021	0	22/01/2022	0.00	0	3897	3,897.00	1299	3	389.70
5	1019	P009	0	31/08/2021	0.00	0	3499	3,499.00	3499	1	349.90
20	102	P010	0	03/03/2022	0.00	0	4398	4,398.00	2199	2	439.80

Date

All

Customer Na...

All

Product Name

All

Promotion N...

All