


Evaluation Only. Created with Aspose.Words. Copyright 2003-2022 Aspose Pty Ltd.

firefox DoctorWorklistTest 20250313103933

**ESIC**
Employees' State Insurance Corporation

Welcome, applone | Location: ESIC | Facility: MainServer

Home | Help

LOGOUT


Select Location and Facility * indicates mandatory fields

User Name	applone
* Location	Select
* Facility	
<div>Submit Clear</div>	

Best viewed in 1024 x 768 pixels 48
IP:48 gochbqfvedjp45cjbks55

firefox doNavigateToSelectHospitalLocationTest 20250313102738

Created with an evaluation copy of Aspose.Words. To discover the full versions of our APIs
please visit: <https://products.aspose.com/words/>

**ESIC**
Employees' State Insurance Corporation

Welcome, applone | Location: ESIC | Facility: MainServer

Home | Help

LOGOUT


Select Location and Facility

* indicates mandatory fields

User Name	applone
* Location	Select
* Facility	
<div>SubmitClear</div>	

Best viewed in 1024 x 768 pixels 48
IP-48 gcchbqfjvedjp45cjb4855



**ESIC**
Employees' State Insurance Corporation

Welcome, applone | Location: ESIC TEST HOSPITAL DL | Facility: ADMINISTRATIVE SERVICES

Home | Change Location/Facility | Help

Admin and Security Management Information System Laboratory OT and Resource Scheduling Stores Registration Clinical Records Masters Management LOGOUT

Release Version No.: V2.4.204

48 Best viewed in 1024 x 768 pixels - V 2.4.0
IP-48 gcchbqfjvedjp45cjb4855

Created with an evaluation copy of Aspose.Words. To discover the full versions of our APIs
please visit: <https://products.aspose.com/words/>

firefox doNavigateToPatientCheckInTest 20250313102801

[Home](#) | [Change Location/Facility](#) | [Help](#)

Welcome, applone | Location: ESIC TEST HOSPITAL DL | Facility: ADMINISTRATIVE SERVICES

Patient Check-In/Registration

* UHID [Referrals](#) ☒ IP No. ☐ ESIC Employee ☐ ESIC Pensioner ☐ IP No.(U) [Live List](#) Date Time 13-Mar-2025

Patient Details

Name	<input type="text"/>	Age / Gender	<input type="text"/>	Date Of Birth	<input type="text"/>
Address	<input type="text"/>	Relationship	<input type="text"/>		

Insured Person Details

Name	<input type="text"/>	Age / Gender	<input type="text"/>	Date Of Birth	<input type="text"/>
Address	<input type="text"/>	Mobile	<input type="text"/>		

Visit Info

☐ New Patient Visit ☒ Follow-up (old) visit

A new patient is one who has not received any professional services currently from the physician, or another physician of the same specialty who belongs to the same group practice, for the same spell of sickness. By contrast, a follow-up patient has received professional services from the physician or another physician in the same group and the same specialty for the same spell of a sickness. **Please select appropriately.**

Service	<input type="text" value="Consultation"/>	<input checked="" type="radio"/> Specialization <input type="radio"/> Consultant	Specialization	<input type="text" value="General Medicine"/>	<input type="button" value="OK"/>	<input type="text"/>
---------	---	--	----------------	---	-----------------------------------	----------------------



Created with an evaluation copy of Aspose.Words. To discover the full versions of our APIs please visit: <https://products.aspose.com/words/>