

LED



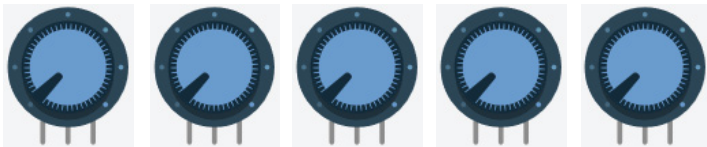
Push Button Switch



Slide On/Off Switch



Potentiometer



Photoresistor Light Sensor



Tilt Switch




Temperature Sensor Gas Sensor



LED Display




AC Light Bulb

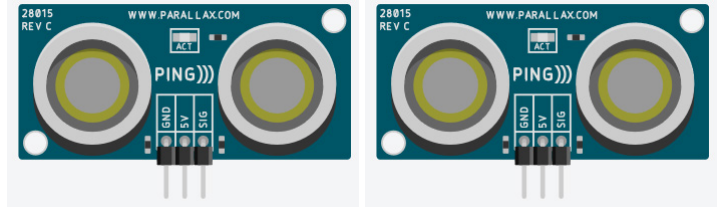


DC Motor

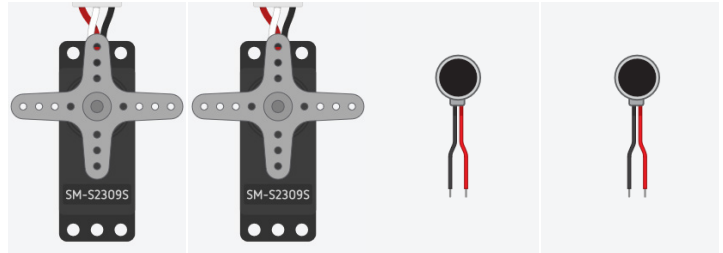
LCD Display



Distance Sensor




Servo Motor

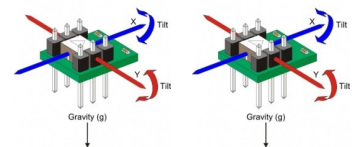


Vibration Motor

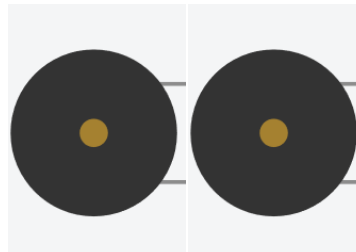
Wireless Module




Gyroscope/ Accelerometer



Piezo Speaker



Remote Control



RED - INPUT
BLUE - OUTPUT