

Entrega Actividad en Clase - 06/10

Josue Sandoval
1064022

```
hear about your .NET Core experience in Visual Studio for Mac. Don't show again Take a survey
0.49
esMayuscula(string input)
{
    /*Console.Clear();
    */
    string[] aPalabras = { "HOLA", "Casa", "carro", "LAPIZ", "uno", "
    string nombre = "ejemplo variable";

    for (int inc = 0; inc < 10; inc++)
    {
        Console.WriteLine("Validando mayusculas.. " + aPalabras[inc])
        if (esMayuscula(aPalabras[inc]))
        {
            Console.WriteLine("La palabra: " + aPalabras[inc] + " es
        }
    }
}


static bool esMayuscula(string input)
{
    for (int i = 0; i < input.Length; i++)
    {
        if (!Char.IsUpper(input[i]))
            return false;
    }
    return true;
}


0 Errors, 1 warning
Errors Build Output Tasks
6
```








```
def my_function():  
s = "No" print this!"  
print(s)
```






```
s= "print this message."  
my_function()  
print(s)
```

 **Programiz**
Python Online Compiler


 Descubre más con
Cisco Umbrella [Vea el video](#)



 main.py   

     JS

```
1 # Online Python compiler (interpreter) to run Python online.  
2 # Write Python 3 code in this online editor and run it.  
3- def my_function():  
4   s = "No" print this!"  
5   print(s)  
6  
7 s= "print this message."  
8 my_function()  
9 print(s)  
10
```

Shell 

File "<string>", line 4
s = "No" print this!"
^
IndentationError: expected an indented block
>