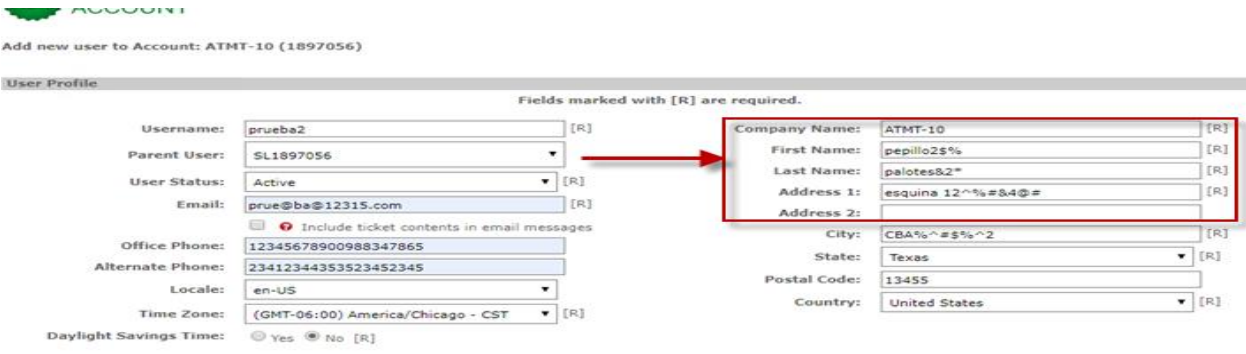
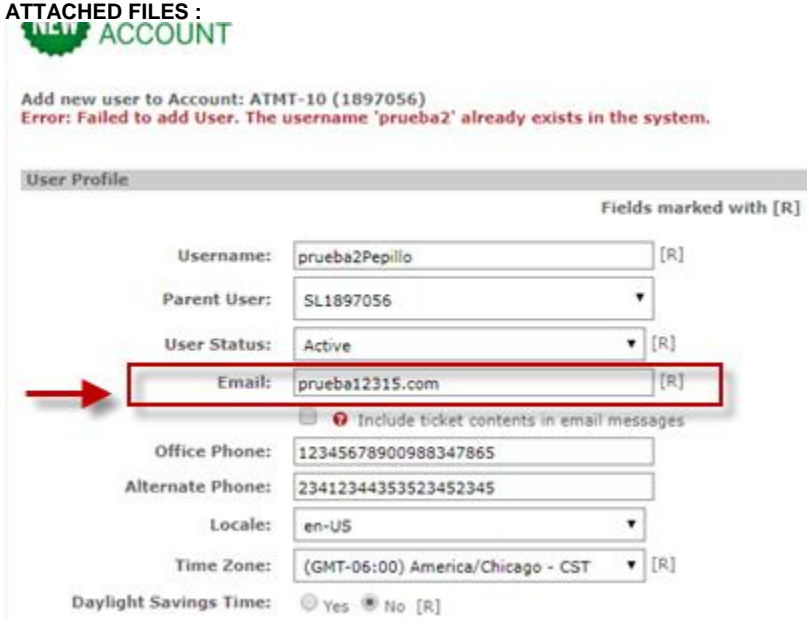
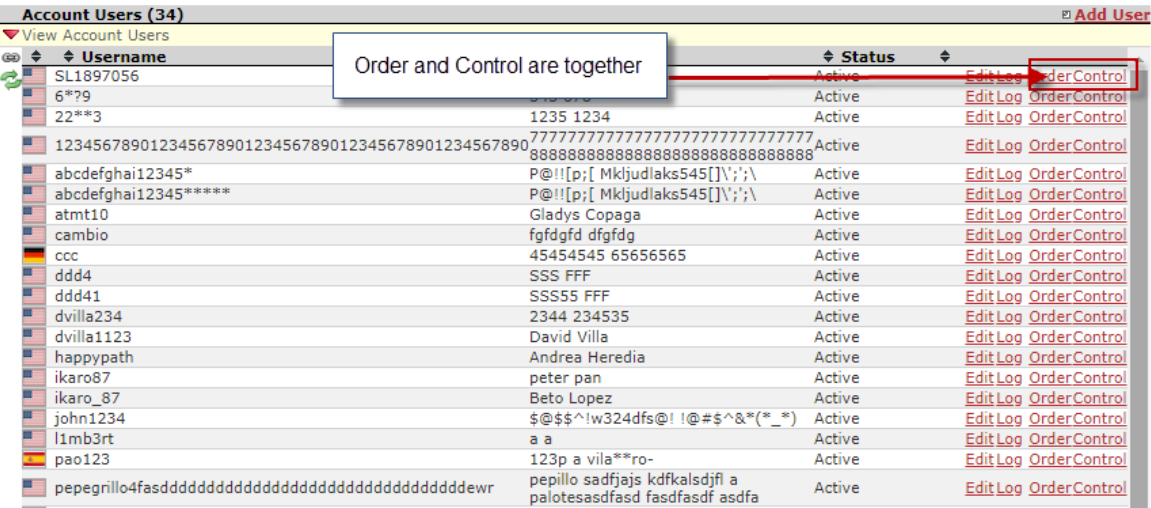


Severity:	Minor	Status:	OPEN
TITLE: The fields name, surname and address are not validated.			
DESCRIPTION: When I fill the data in the fields Name, Surname and address, with special characters the page allows me to perform this action.			
REQUERIMENTS: <ul style="list-style-type: none">▪ A valid Customer credentials to login in Internal Portal.▪ A installed the latest version browsers (E.g. FireFox Mozilla, Google Chrome, Safari, Opera).▪ A access to Internal portal▪ A new account created			
STEPS: <ol style="list-style-type: none">1. Go to order page http://stable.internal.qadal0501.softlayer.local/Customer/addUser/18970562. Fill de fields Name with especial characters special 2\$% and numeric.3. Fill the fields Last name with the characters special &2 .4. Fill the fields Address with the following character 12^%#&42.5. I press add user profile.			
ACTUAL RESULTS: The page allows the filling of the fields Name and Surname with special characters and allows the registration of the data.			
EXPECTED RESULTS: I was hoping that the page would not allow me to fill in special characters in this fields, also that it would not allow me to register.			
ATTACHED FILES : 			

Severity:	Minor	Status:	OPEN
TITLE: The email field has no validation if the email exists or is an invented email.			
DESCRIPTION: When you fill in the data in the email field the program does not validate the entered emails if it exists.			
REQUERIMENTS: <ul style="list-style-type: none"> ▪ A valid Customer credentials to login in Internal Portal. ▪ A installed the latest version browsers (E.g. FireFox Mozilla, Google Chrome, Safari, Opera). ▪ A access to Internal portal ▪ I press add user profile. 			
STEPS: <ol style="list-style-type: none"> 1. Go to order page http://stable.internal.qadal0501.softlayer.local/Customer/addUser/1897056 2. Fill de fields with follow text "prueba@12315.com". 3. I press fields user. 			
ACTUAL RESULTS: The page allows you to fill in the field Field email without verifying if there is email and allows you to make the registration.			
EXPECTED RESULTS: I was hoping that the page would not allow me to fill an invalid email and at the time of user registration would not allow me to perform this action.			
ATTACHED FILES : 			

Severity:	Minor	Status:	OPEN
TITLE: The phone number field does not have alphanumeric and special character validation.			
DESCRIPTION: Fill in the data in the field phone number the page does not validate the existing information.			
REQUERIMENTS: <ul style="list-style-type: none"> ▪ A valid Customer credentials to login in Internal Portal. ▪ A installed the latest version browsers (E.g. FireFox Mozilla, Google Chrome, Safari, Opera). ▪ A access to Internal portal ▪ I press add user profile. 			
STEPS: <ol style="list-style-type: none"> 1. Go to order page http://stable.internal.qadal0501.softlayer.local/Customer/addUser/1897056 2. Fill de fields Phone number with character alphanumeric and special characters. 3. I press fields user. 			
ACTUAL RESULTS: The page allows filling in the field Field number with alphanumeric characters and special characters.			
EXPECTED RESULTS: I was hoping the page wouldn't allow me to fill the field with special characters and numbers.			
ATTACHED FILES : <div> <div> Username: prueba3fads [R] </div> <div> Parent User: SL1897056 ▼ </div> <div> User Status: Active ▼ [R] </div> <div> Email: afsdfa@sdfasf.com [R] </div> <div> <input type="checkbox"/> ? Include ticket contents in email messages </div> <div> <div> Office Phone: asdfasd23423^&^ </div> <div> Alternate Phone: sfdasdf432%\$# </div> </div> <div> Locale: en-US ▼ </div> <div> Time Zone: (GMT-06:00) America/Chicago - CST ▼ [R] </div> <div> Daylight Savings Time: <input type="radio"/> Yes <input checked="" type="radio"/> No [R] </div> </div>			

Severity:	Minor	Status:	OPEN
TITLE: Error in the display of Order to Control fields are linked.			
DESCRIPTION: When viewing user accounts in the Order and Control these links are linked. This happens when the UserName field has a considerable length which forces Order and Control to be linked.			
REQUERIMENTS: <ul style="list-style-type: none"> ▪ A valid Customer credentials to login in Internal Portal. ▪ A installed the latest version browsers (E.g., Google Chrome). ▪ A access to Internal portal ▪ I press add user profile. 			
STEPS: <ol style="list-style-type: none"> 1. Go to page http://r924460.internal.qadal0501.softlayer.local/Customer/viewCustomer/1897056 2. Select link Order or Control. 3. Select with the point mouse. 			
ACTUAL RESULTS: The page shows the user accounts, in the field where this Order and Control shows together.			
EXPECTED RESULTS: I was hoping the page that the Order and Control links would be separated.			
ATTACHED FILES : <div>  </div>			

