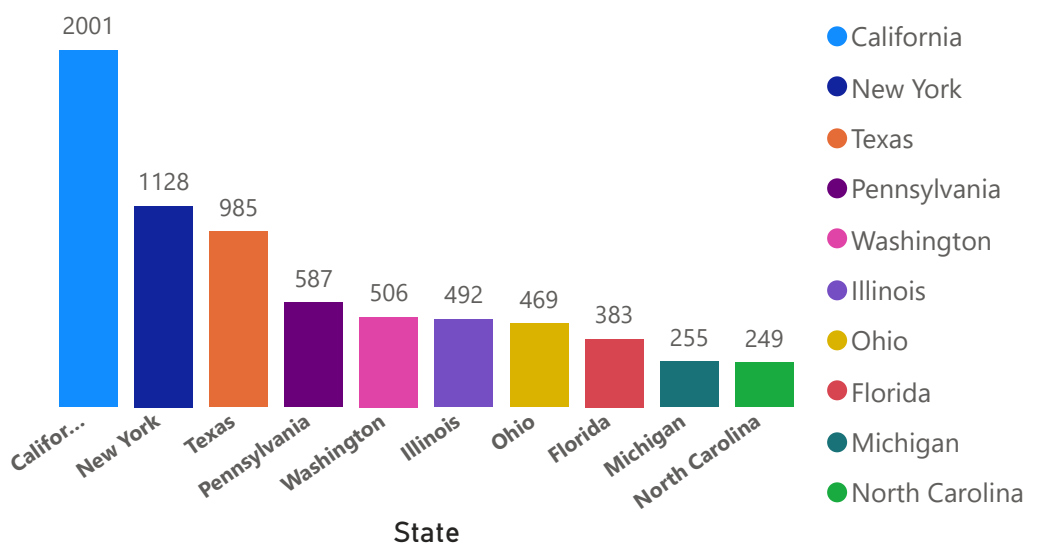


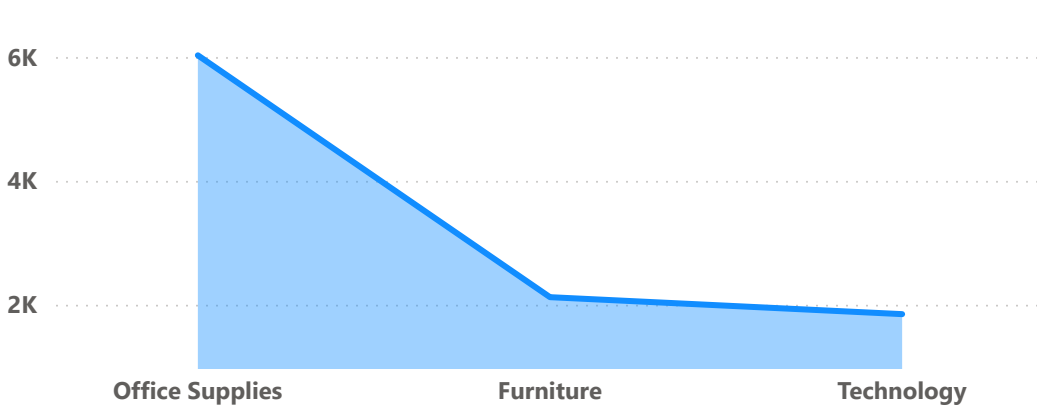
# SALES ORDER DASHBOARD 1

Prepared BY JOSH....  
(Data Geoscientist)

Top 10 states by number of customers



Ordered product category by quantity



Order Date

2.30M  
Total Revenue

793  
Count of Customers

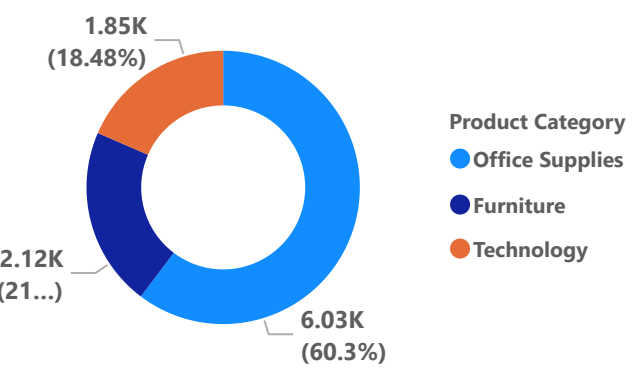
38K  
Total Quantity

49  
Count of State

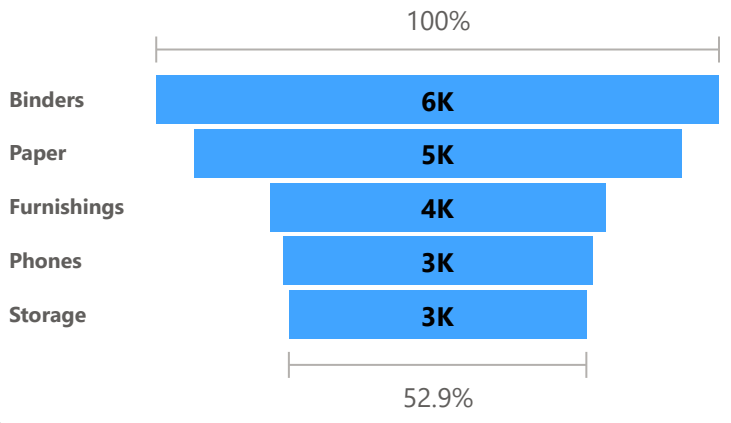
3  
Count of Segment

17  
Sub-Category count

Product category

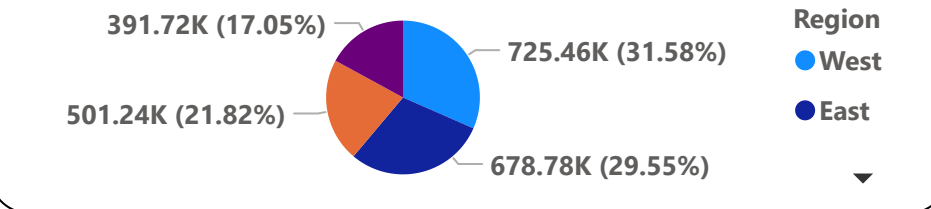


Top 5 most ordered sub category by quantity



Region

Regions to revenue generated



# SALES ORDER DASHBOARD 2

Prepared BY JOSH....  
(Data Geoscientist)

3  
Count of Category

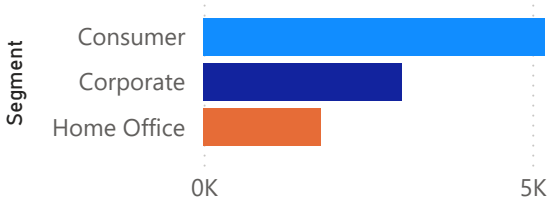
Order year  
2014  
2015  
2016  
2017

Shipping Mode  
First Class  
Same Day  
Second Class  
Standard Class

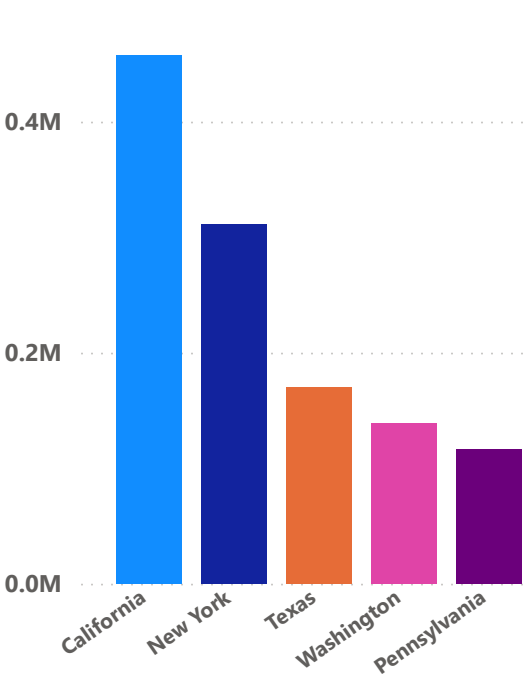
2.30M  
Sum of Revenue Generated

Count of customer segment

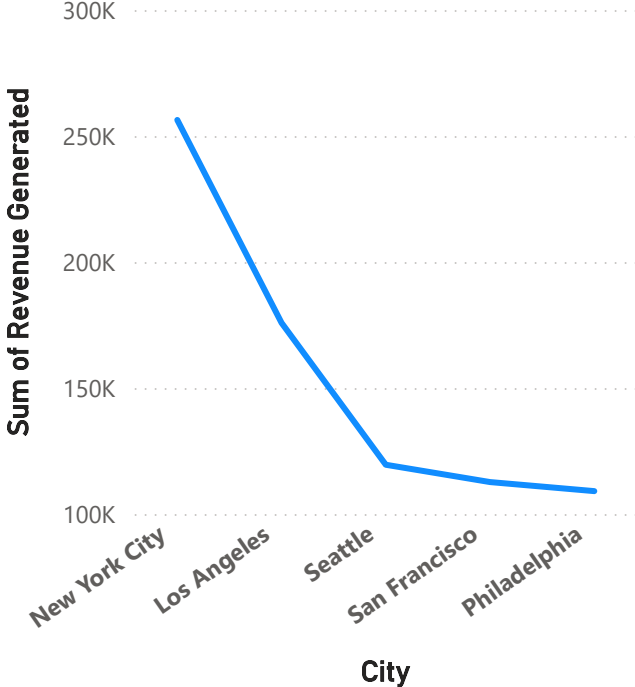
Segment Consumer Corporate Home Office



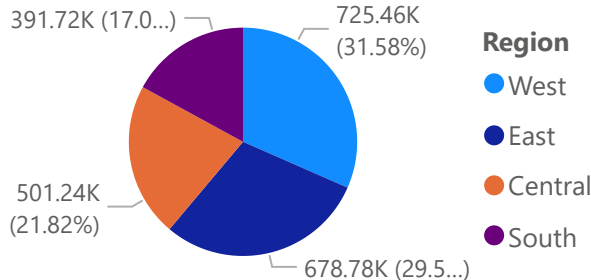
Top 5 states by Revenue generated



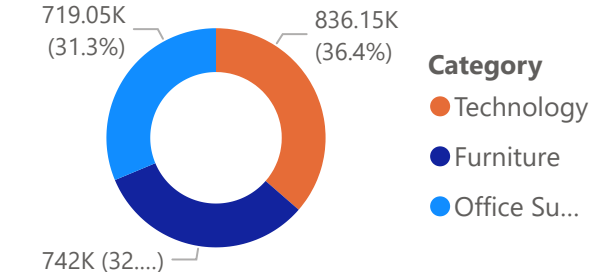
Sum of Revenue Generated by City



Revenue generated by region

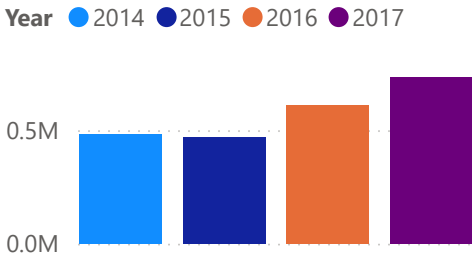


Revenue generated by category



Customer Name	Furniture	Office Supplies	Techn ology	Total
Steven Cartwright	25	85	23	133
Paul Prost	30	75	33	138
John Lee	28	78	37	143
William Brown	26	82	38	146
Jonathan Doherty	16	115	19	150

Revenue generated by year



Product Sub-Category	Sum of Revenue Generated
Phones	330,007.05
Chairs	328,449.10
Storage	223,843.61
Tables	206,965.53
Binders	203,412.73
Machines	189,238.63
Accessories	167,380.32
Copiers	149,528.03
Bookcases	114,880.00
Appliances	107,532.16
Furnishings	91,705.16
Paper	78,479.21
Supplies	46,673.54
Art	27,118.79
Envelopes	16,476.40
Labels	12,486.31
Fasteners	3,024.28

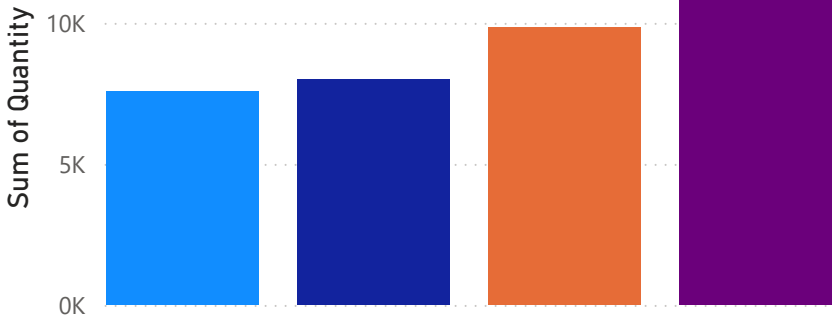
1850  
Count of Product Name

# SALES ORDER DASHBOARD 3

Prepared BY JOSH....  
(Data Geoscientist)

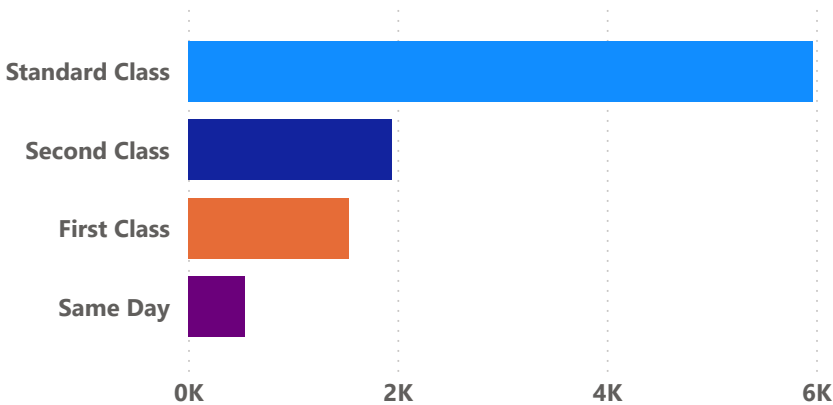
Sum of Quantity by Order Year

Order year ● 2014 ● 2015 ● 2016 ● 2017



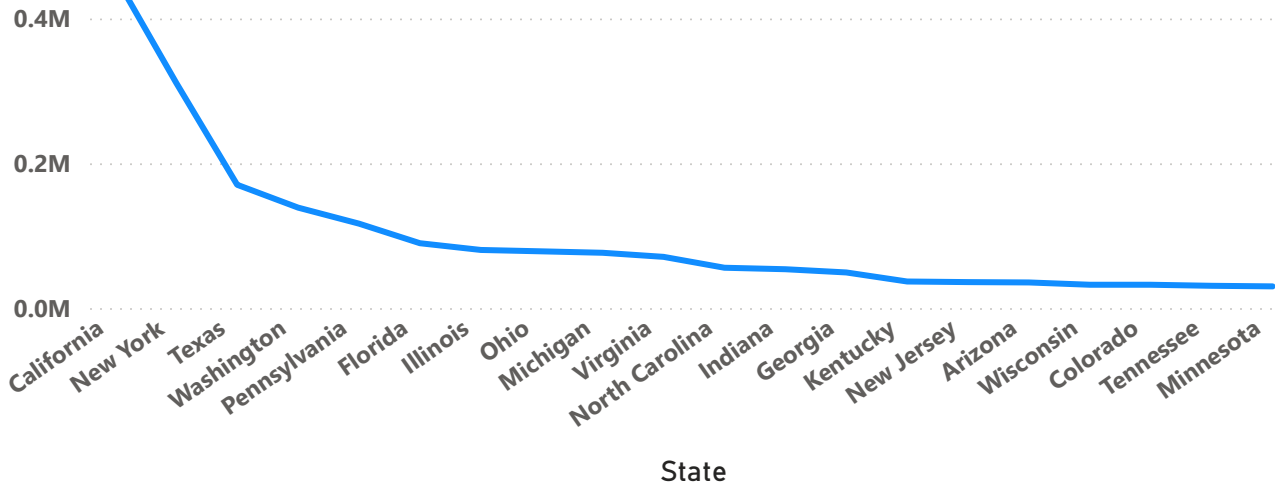
Most referred shipping mode

Shipping Mode ● Standard ... ● Second ... ● First Class ● Same Day



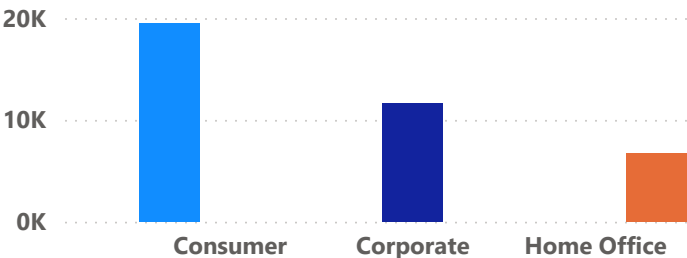
1  
Count of Country

Top 20 States by revenue generated



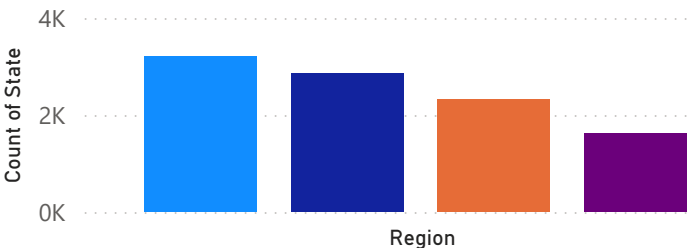
Segment by quantity of orders

Segment ● Consumer ● Corporate ● Home Office



Region by number of states

Region ● West ● East ● Central ● South



Customer Name	Sum of Quantity
John Lee	143
Jonathan Doherty	150
Paul Prost	138
Steven Cartwright	133
William Brown	146

Region	Count of Region
West	3203
East	2848
Central	2323
South	1620

Category by number of sub category

