

Category

Month Name

Brand

\$24.11 mill.

Total Revenue

\$12.22 mill.

Total Margin

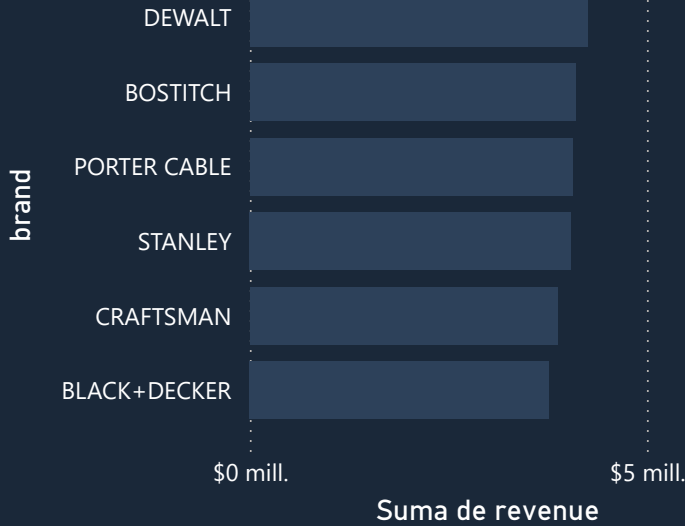
150.455 mil

Total Quantity

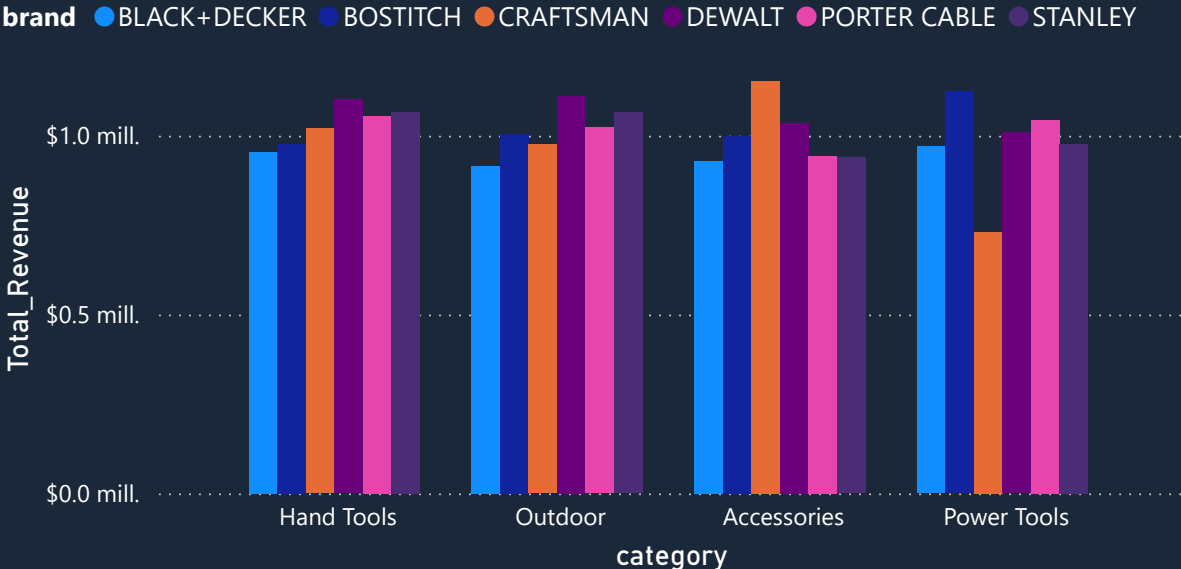
51 %

Average Ticket

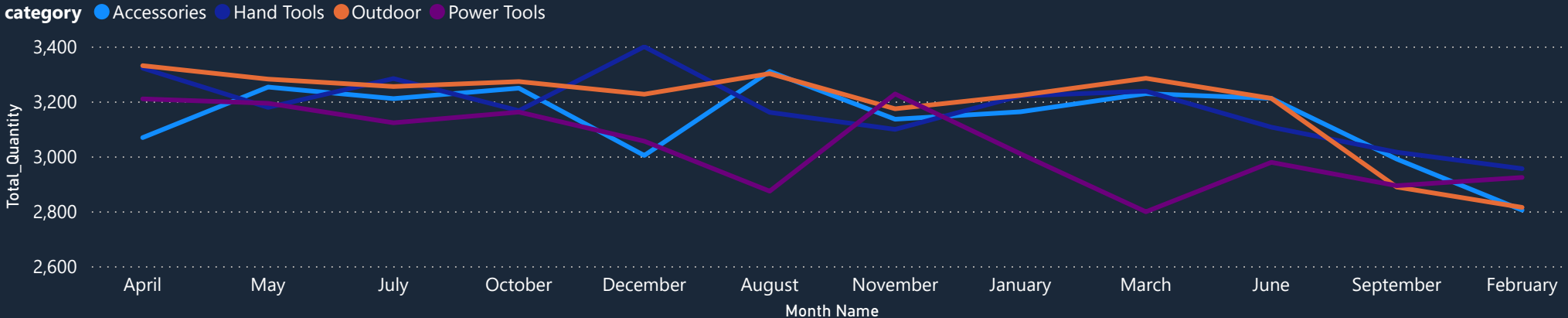
Suma de revenue por brand



Total\_Revenue por category y brand



Total\_Quantity por Month Name y category



country	Total_Revenue
Brazil	\$3,653,044
Canada	\$3,485,564
France	\$3,473,555
Germany	\$3,360,078
Mexico	\$3,320,617
UK	\$3,584,555
USA	\$3,233,575
Total	\$24,110,988

Total_Revenue	category
\$6,170,251	Hand Tools
\$6,091,474	Outdoor
\$5,997,809	Accessories
\$5,851,455	Power Tools
\$24,110,988	

Total_Revenue	brand
\$4,254,162	DEWALT
\$4,103,082	BOSTITCH
\$4,062,901	PORTER CABLE
\$4,045,533	STANLEY
\$3,878,039	CRAFTSMAN
\$3,767,271	BLACK+DECKER
\$24,110,988	